





FLOOR PLANS

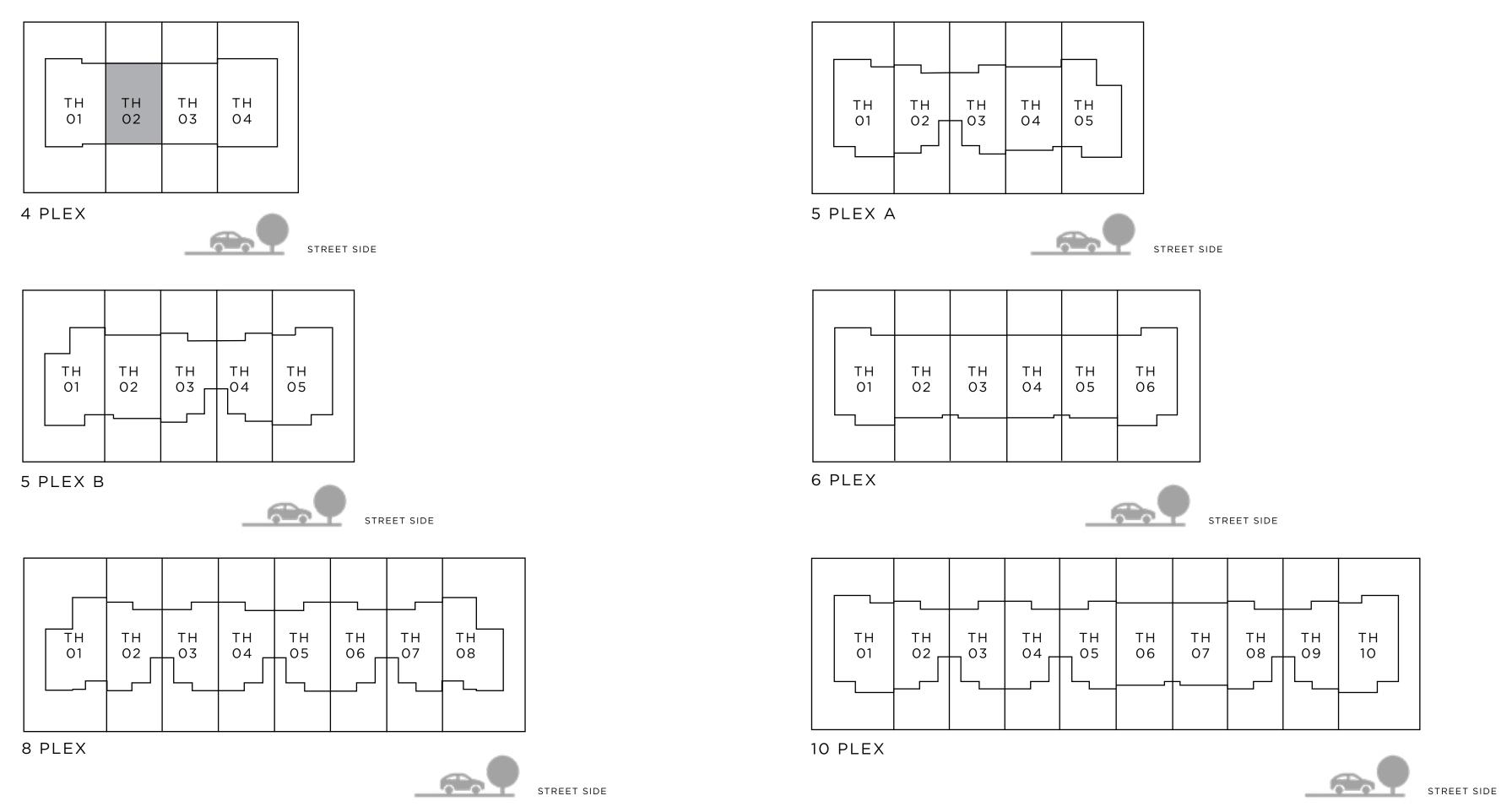




CHARM 3 BEDROOM I A

UNIT	τοτ
4 PLEX - TH 02	2097.67 SQFT

KEY PLAN

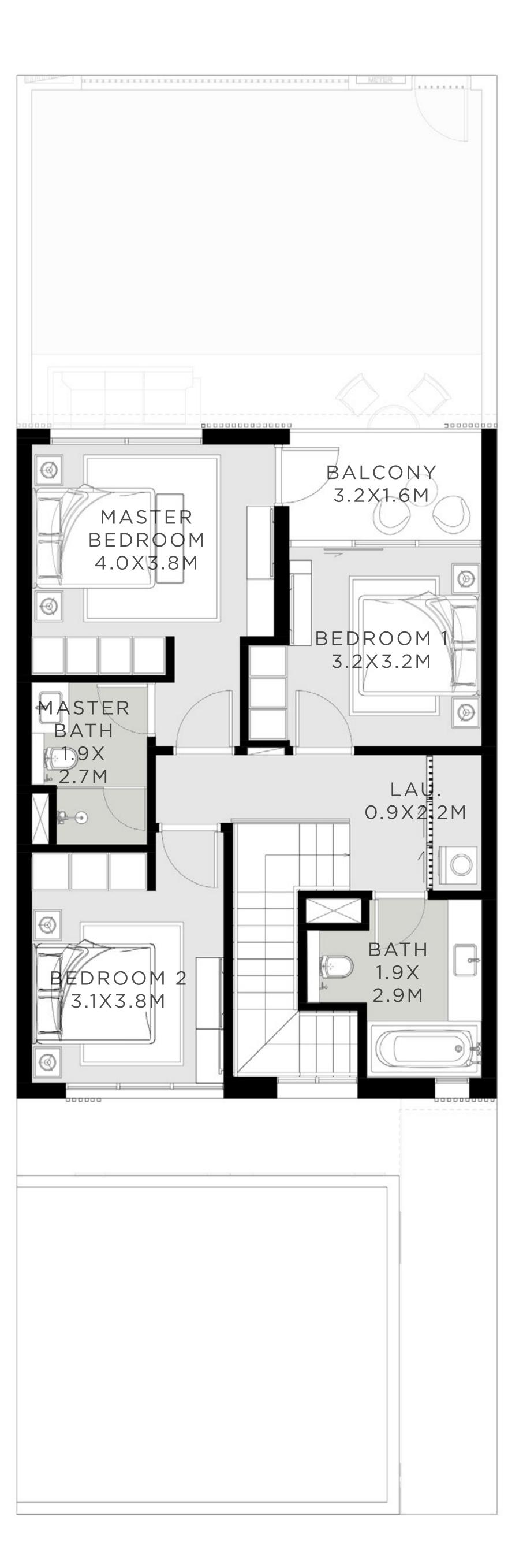


FLOORPLAN1. All dimensions are approximate only. 3. Information is subject to change without notice, at developer's absolute discretion. 4. Actual are a may vary from the state darea. 5. Drawings are approximate only. 3. Information is subject to change without notice, at developer's absolute discretion. 4. Actual area may vary from the state darea. 5. Drawings area provided is cretion. 4. Actual area may vary from the state darea. 5. Drawings area provided is cretion. 4. Actual area may vary from the state darea. 5. Drawings area provided is cretion. 4. Actual area may vary from the state darea. 5. Drawings area provided is cretion. 4. Actual area may vary from the state darea. 5. Drawings area provided is cretion. 4. Actual area may vary from the state darea. 5. Drawings area provided is cretion. 4. Actual area may vary from the state darea. 5. Drawings area provided is cretion. 4. Actual area may vary from the state darea. 5. Drawings area provided is cretion. 4. Actual area may vary from the state darea. 5. Drawings area provided is cretion. 4. Actual area may vary from the state darea. 5. Drawings area provided is cretion. 4. Actual area may vary from the state darea. 5. Drawings area provided is cretion. 4. Actual area may vary from the state darea. 5. Drawings area provided is cretion. 4. Actual area may vary from the state darea. 5. Drawings area provided is cretion. 4. Actual area may vary from the state darea. 5. Drawings area provided is cretion. 4. Actual area may vary from the state darea. 5. Drawings area provided is cretion. 4. Actual area may vary from the state darea. 5. Drawings area provided is cretion. 4. Actual area may vary from the state darea. 5. Drawings area provided is cretion. 4. Actual area may vary from the state darea. 5. Drawings area provided is cretion. 4. Actual area may vary from the state darea. 5. Drawings area provided is cretion. 4. Actual area may vary from the state darea. 5. Drawings area provided is cretion. 4. Actual area may vary from the state darea. 5. Drawings ar not to scale. 6. All images used are for illustrative purposes only and do not represent the actual size, features, specifications, at it's absolute discretion, without any liability whatsoever.

TAL AREA

194.88 SQM





GROUND FLOOR

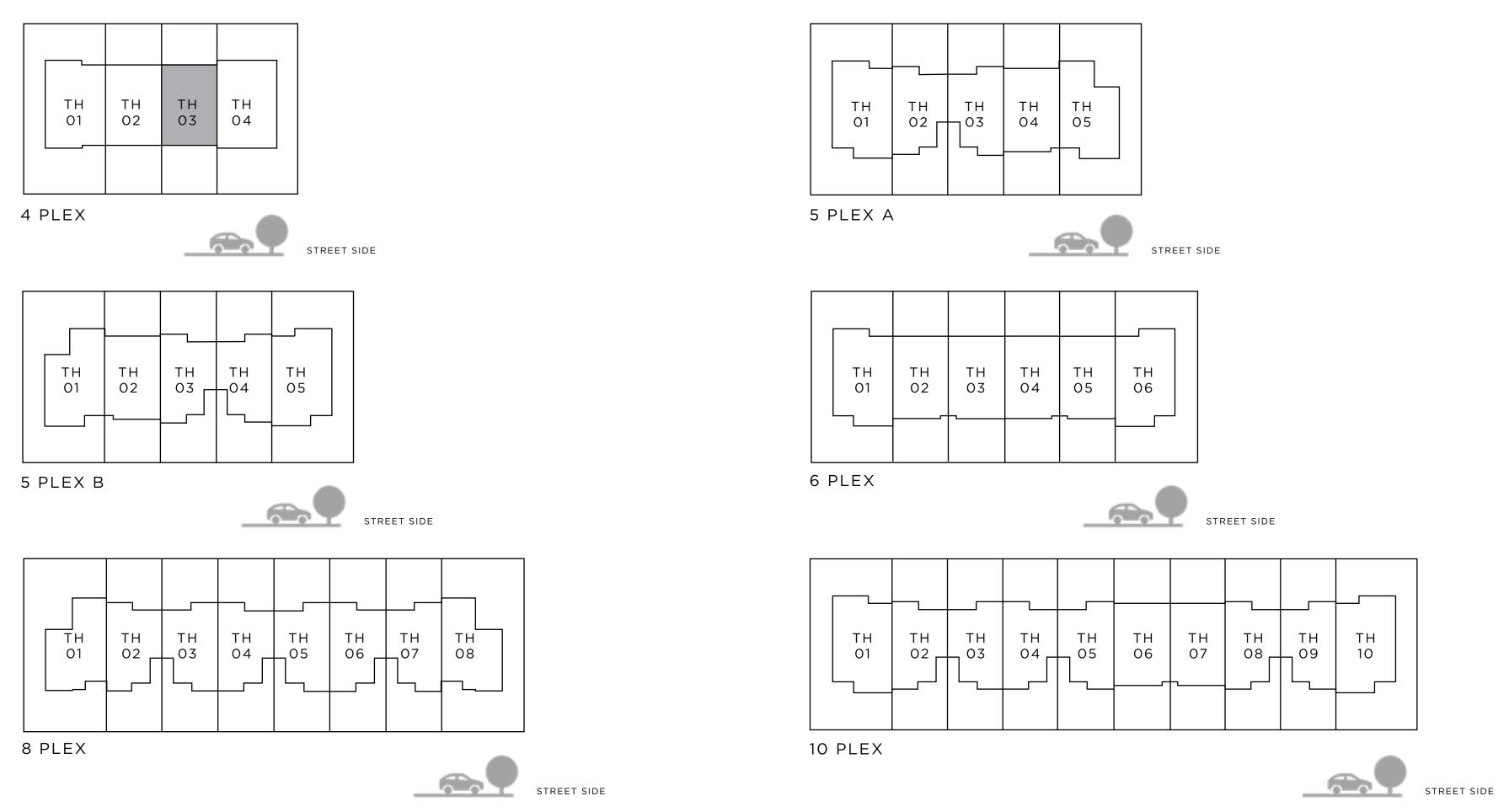




CHARM 3 BEDROOM I B

UNIT	τοτα
4 PLEX - TH 03	2099.93 SQFT

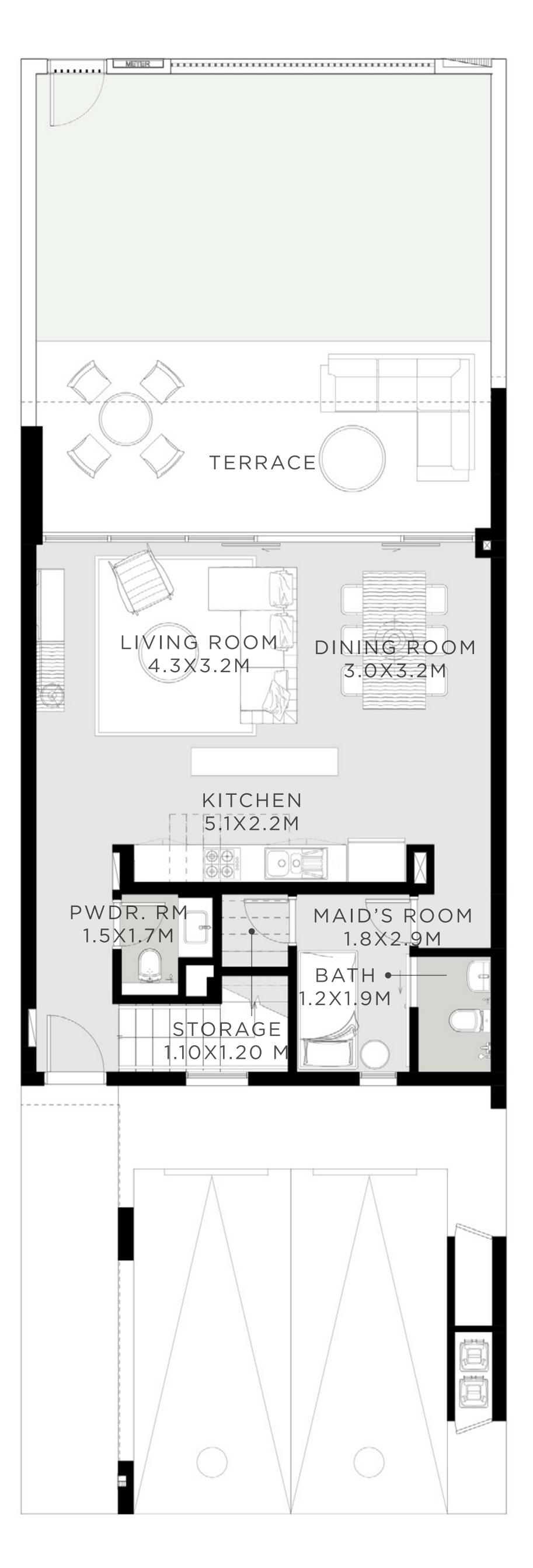
KEY PLAN



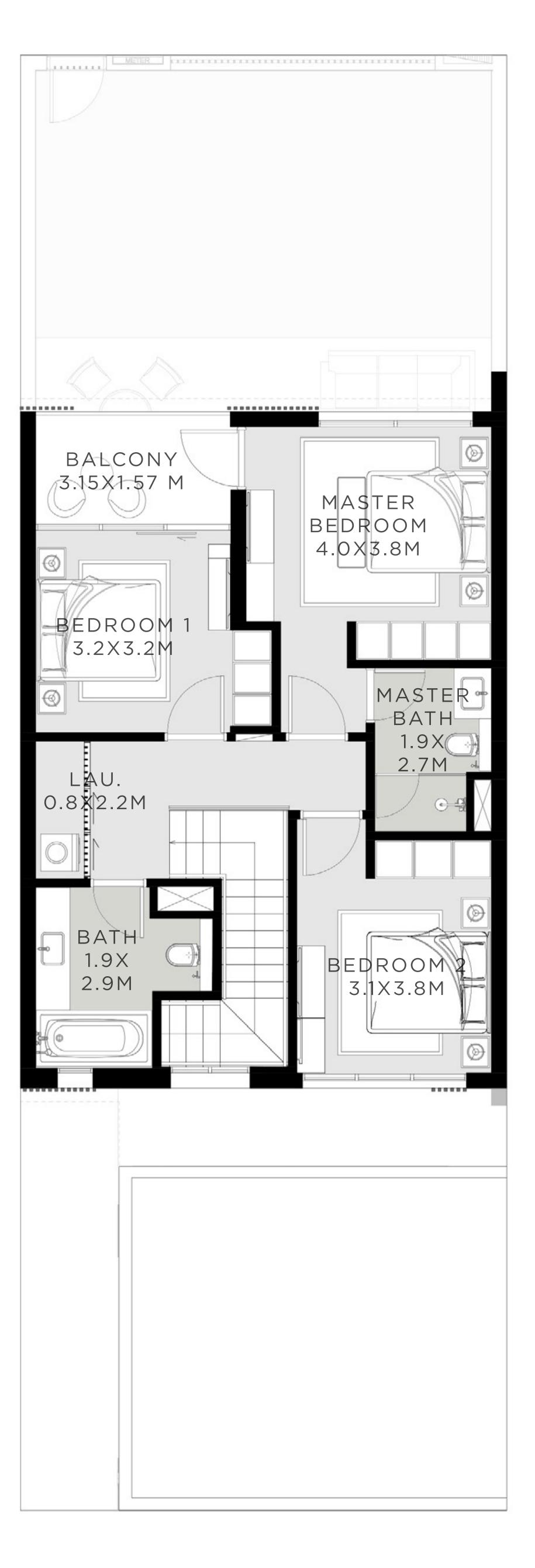
FLOORPLAN1. All dimensions are approximate only. 3. Information is subject to change without notice, at developer's absolute discretion. 4. Actual are a may vary from the state darea. 5. Drawings are approximate only. 3. Information is subject to change without notice, at developer's absolute discretion. 4. Actual area may vary from the state darea. 5. Drawings area provided is cretion. 4. Actual area may vary from the state darea. 5. Drawings area provided is cretion. 4. Actual area may vary from the state darea. 5. Drawings area provided is cretion. 4. Actual area may vary from the state darea. 5. Drawings area provided is cretion. 4. Actual area may vary from the state darea. 5. Drawings area provided is cretion. 4. Actual area may vary from the state darea. 5. Drawings area provided is cretion. 4. Actual area may vary from the state darea. 5. Drawings area provided is cretion. 4. Actual area may vary from the state darea. 5. Drawings area provided is cretion. 4. Actual area may vary from the state darea. 5. Drawings area provided is cretion. 4. Actual area may vary from the state darea. 5. Drawings area provided is cretion. 4. Actual area may vary from the state darea. 5. Drawings area provided is cretion. 4. Actual area may vary from the state darea. 5. Drawings area provided is cretion. 4. Actual area may vary from the state darea. 5. Drawings area provided is cretion. 4. Actual area may vary from the state darea. 5. Drawings area provided is cretion. 4. Actual area may vary from the state darea. 5. Drawings area provided is cretion. 4. Actual area may vary from the state darea. 5. Drawings area provided is cretion. 4. Actual area may vary from the state darea. 5. Drawings area provided is cretion. 4. Actual area may vary from the state darea. 5. Drawings area provided is cretion. 4. Actual area may vary from the state darea. 5. Drawings area provided is cretion. 4. Actual area may vary from the state darea. 5. Drawings area provided is cretion. 4. Actual area may vary from the state darea. 5. Drawings ar not to scale. 6. All images used are for illustrative purposes only and do not represent the actual size, features, specifications, at it's absolute discretion, without any liability whatsoever.



195.09 SQM









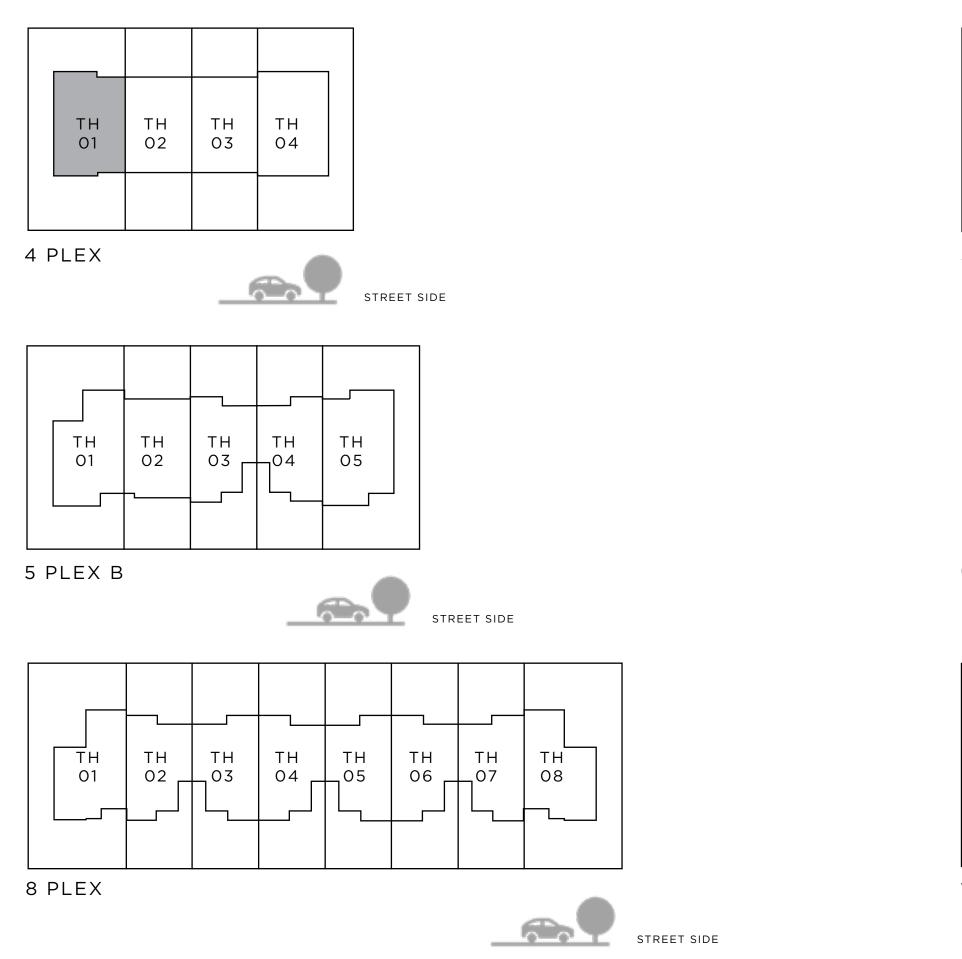


CHARM 4 BEDROOM I A

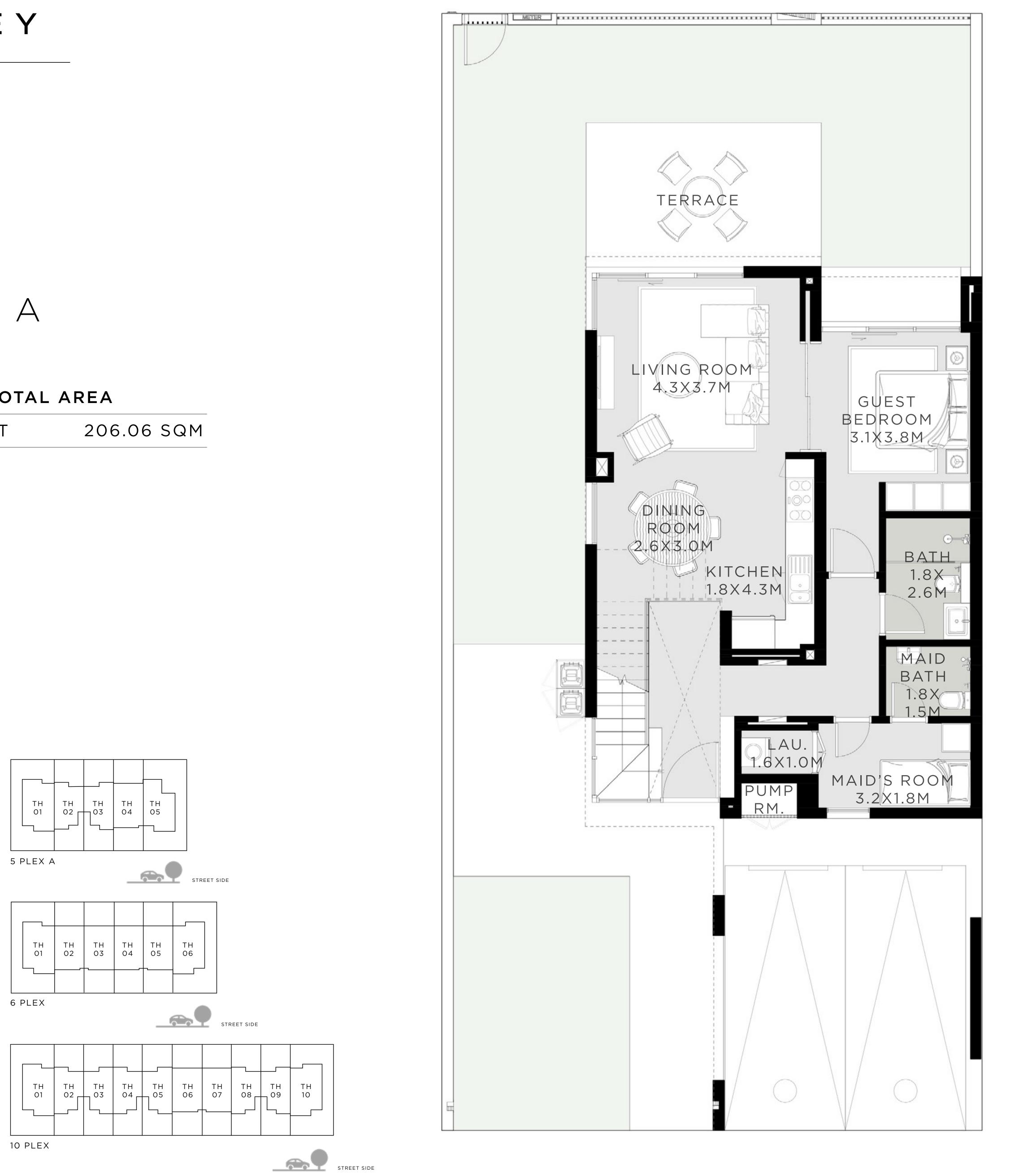
UNIT	τοτα
4 PLEX - TH 01	2218.01 SQFT

KEY PLAN

KEY PLAN



FLOORPLAN1. All dimensions are approximate only. 3. Information is subject to change without notice, at developer's absolute discretion. 4. Actual are a may vary from the state darea. 5. Drawings are approximate only. 3. Information is subject to change without notice, at developer's absolute discretion. 4. Actual area may vary from the state darea. 5. Drawings area provided is cretion. 4. Actual area may vary from the state darea. 5. Drawings area provided is cretion. 4. Actual area may vary from the state darea. 5. Drawings area provided is cretion. 4. Actual area may vary from the state darea. 5. Drawings area provided is cretion. 4. Actual area may vary from the state darea. 5. Drawings area provided is cretion. 4. Actual area may vary from the state darea. 5. Drawings area provided is cretion. 4. Actual area may vary from the state darea. 5. Drawings area provided is cretion. 4. Actual area may vary from the state darea. 5. Drawings area provided is cretion. 4. Actual area may vary from the state darea. 5. Drawings area provided is cretion. 4. Actual area may vary from the state darea. 5. Drawings area provided is cretion. 4. Actual area may vary from the state darea. 5. Drawings area provided is cretion. 4. Actual area may vary from the state darea. 5. Drawings area provided is cretion. 4. Actual area may vary from the state darea. 5. Drawings area provided is cretion. 4. Actual area may vary from the state darea. 5. Drawings area provided is cretion. 4. Actual area may vary from the state darea. 5. Drawings area provided is cretion. 4. Actual area may vary from the state darea. 5. Drawings area provided is cretion. 4. Actual area may vary from the state darea. 5. Drawings area provided is cretion. 4. Actual area may vary from the state darea. 5. Drawings area provided is cretion. 4. Actual area may vary from the state darea. 5. Drawings area provided is cretion. 4. Actual area may vary from the state darea. 5. Drawings area provided is cretion. 4. Actual area may vary from the state darea. 5. Drawings ar not to scale. 6. All images used are for illustrative purposes only and do not represent the actual size, features, specifications, at it's absolute discretion, without any liability whatsoever.





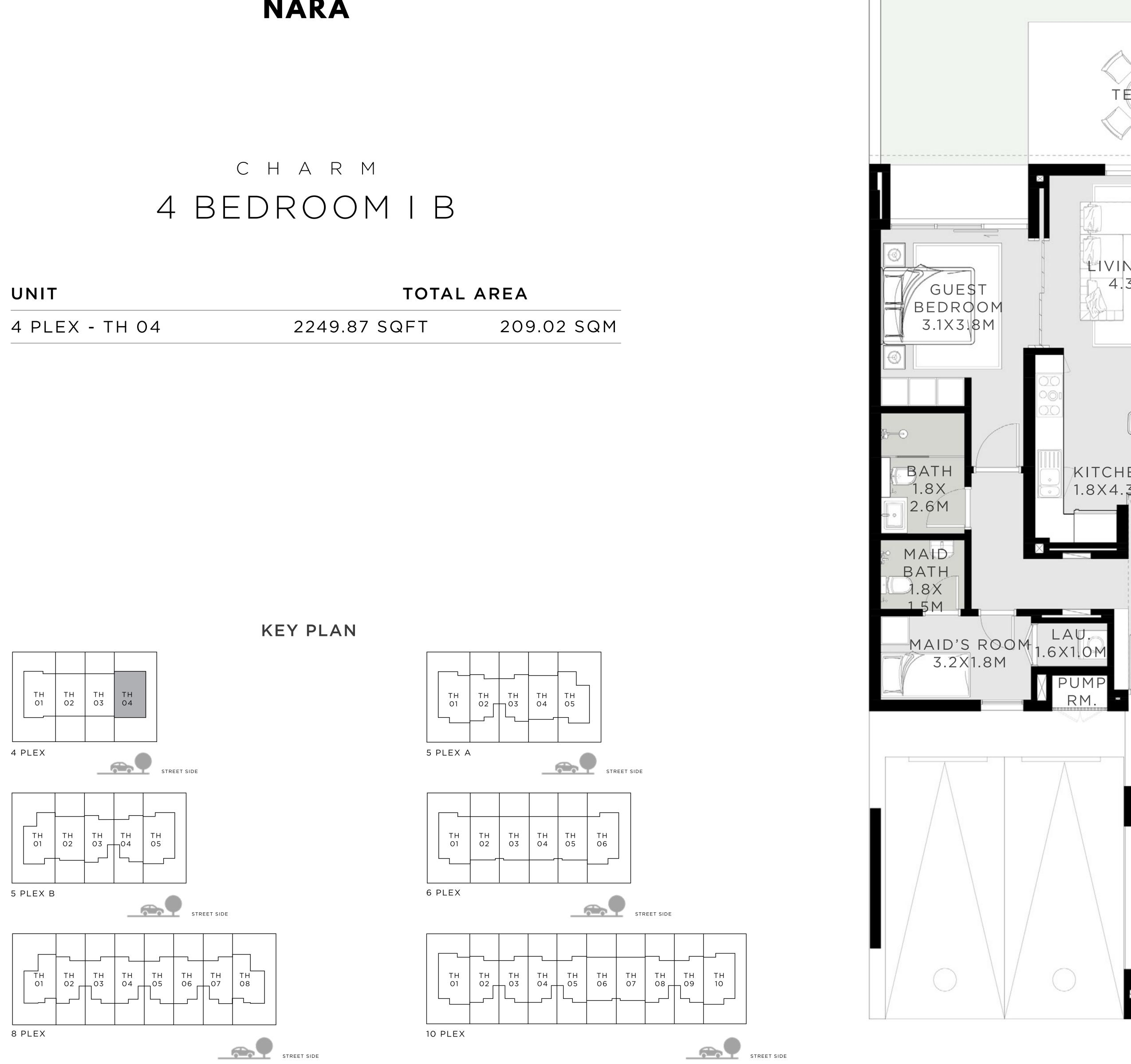
GROUND FLOOR



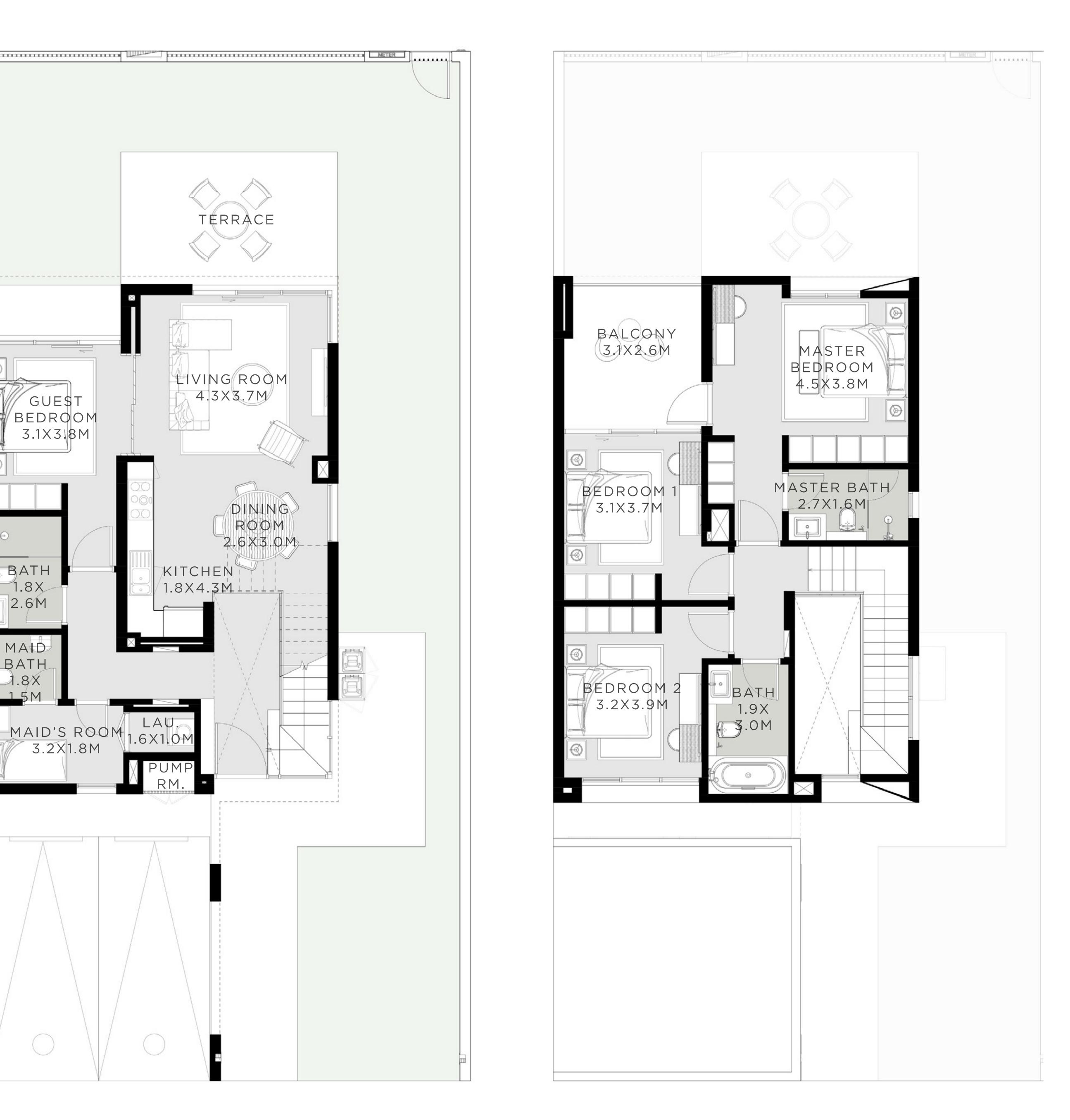


CHARM

UNIT	τοτρ
4 PLEX - TH 04	2249.87 SQFT



FLOORPLAN1. All dimensions are approximate only. 3. Information is subject to change without notice, at developer's absolute discretion. 4. Actual are a may vary from the state darea. 5. Drawings are approximate only. 3. Information is subject to change without notice, at developer's absolute discretion. 4. Actual area may vary from the state darea. 5. Drawings area provided is cretion. 4. Actual area may vary from the state darea. 5. Drawings area provided is cretion. 4. Actual area may vary from the state darea. 5. Drawings area provided is cretion. 4. Actual area may vary from the state darea. 5. Drawings area provided is cretion. 4. Actual area may vary from the state darea. 5. Drawings area provided is cretion. 4. Actual area may vary from the state darea. 5. Drawings area provided is cretion. 4. Actual area may vary from the state darea. 5. Drawings area provided is cretion. 4. Actual area may vary from the state darea. 5. Drawings area provided is cretion. 4. Actual area may vary from the state darea. 5. Drawings area provided is cretion. 4. Actual area may vary from the state darea. 5. Drawings area provided is cretion. 4. Actual area may vary from the state darea. 5. Drawings area provided is cretion. 4. Actual area may vary from the state darea. 5. Drawings area provided is cretion. 4. Actual area may vary from the state darea. 5. Drawings area provided is cretion. 4. Actual area may vary from the state darea. 5. Drawings area provided is cretion. 4. Actual area may vary from the state darea. 5. Drawings area provided is cretion. 4. Actual area may vary from the state darea. 5. Drawings area provided is cretion. 4. Actual area may vary from the state darea. 5. Drawings area provided is cretion. 4. Actual area may vary from the state darea. 5. Drawings area provided is cretion. 4. Actual area may vary from the state darea. 5. Drawings area provided is cretion. 4. Actual area may vary from the state darea. 5. Drawings area provided is cretion. 4. Actual area may vary from the state darea. 5. Drawings ar not to scale. 6. All images used are for illustrative purposes only and do not represent the actual size, features, specifications, at it's absolute discretion, without any liability whatsoever.



GROUND FLOOR

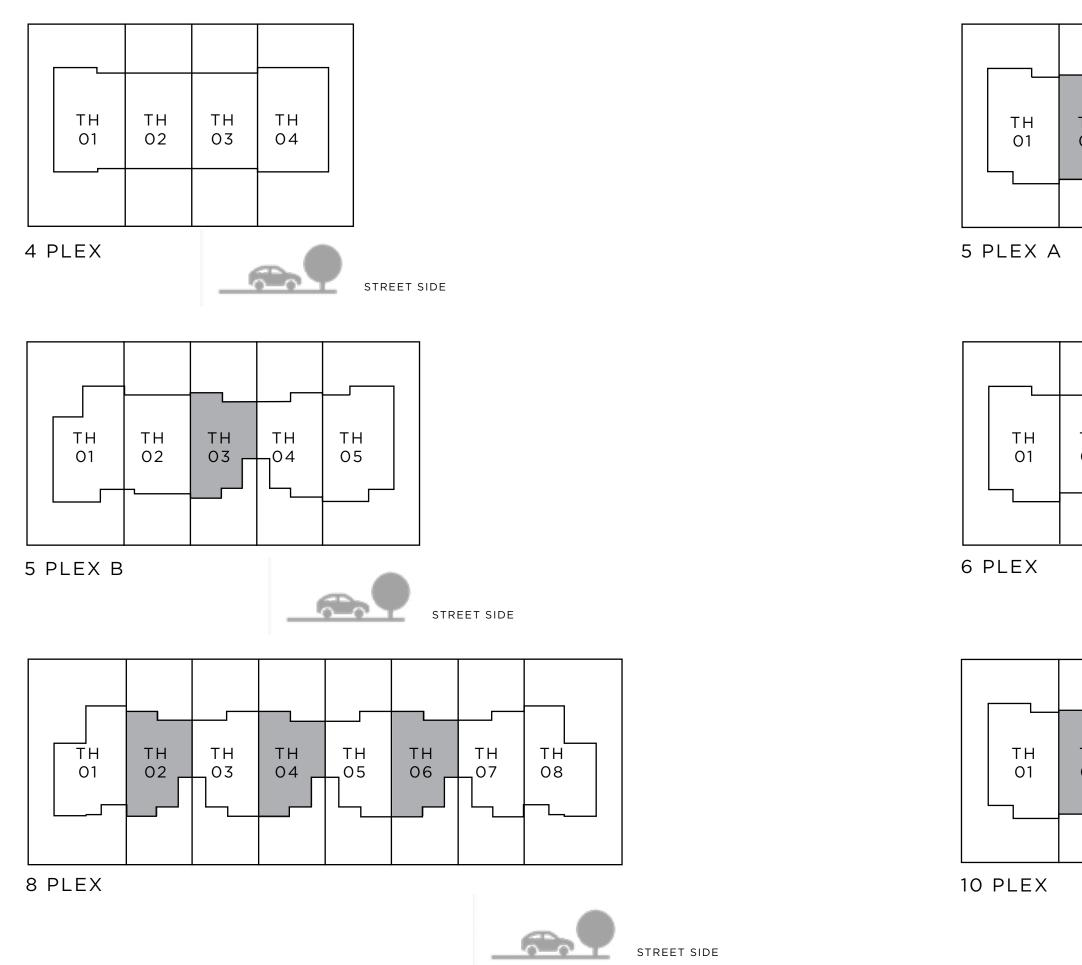




PALMA 3 BEDROOM I A

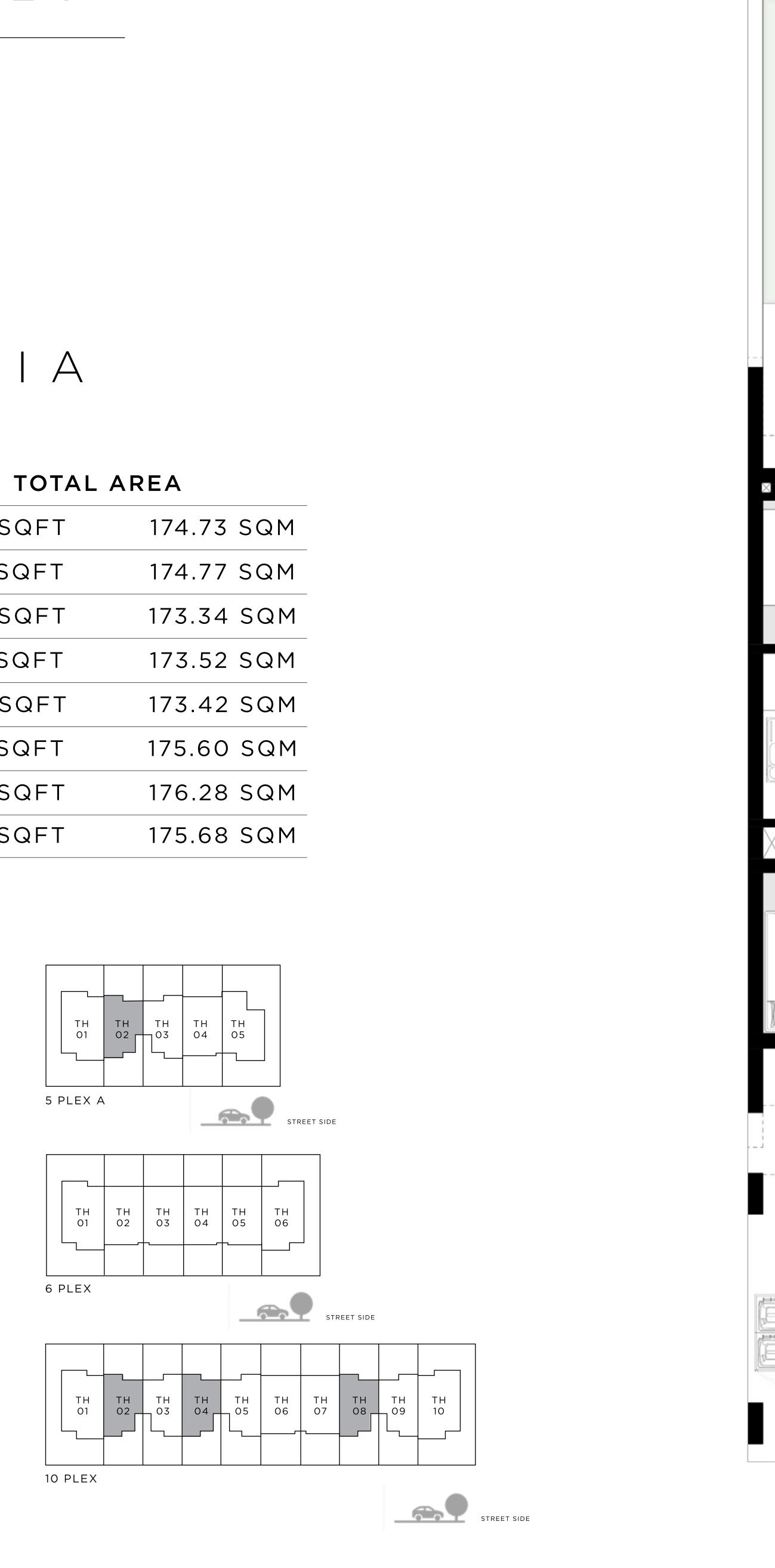
UNIT 5 PLEX A - TH 02 1880.77 SQFT 5 PLEX B - TH 03 1881.20 SQFT 1865.82 SQFT 8 PLEX - TH 02 8 PLEX - TH 04 1867.75 SQFT 1866.68 SQFT 8 PLEX - TH 06 10 PLEX - TH 02 1890.14 SQFT 10 PLEX - TH 04 1897.46 SQFT 1891.00 SQFT 10 PLEX - TH 08

KEY PLAN

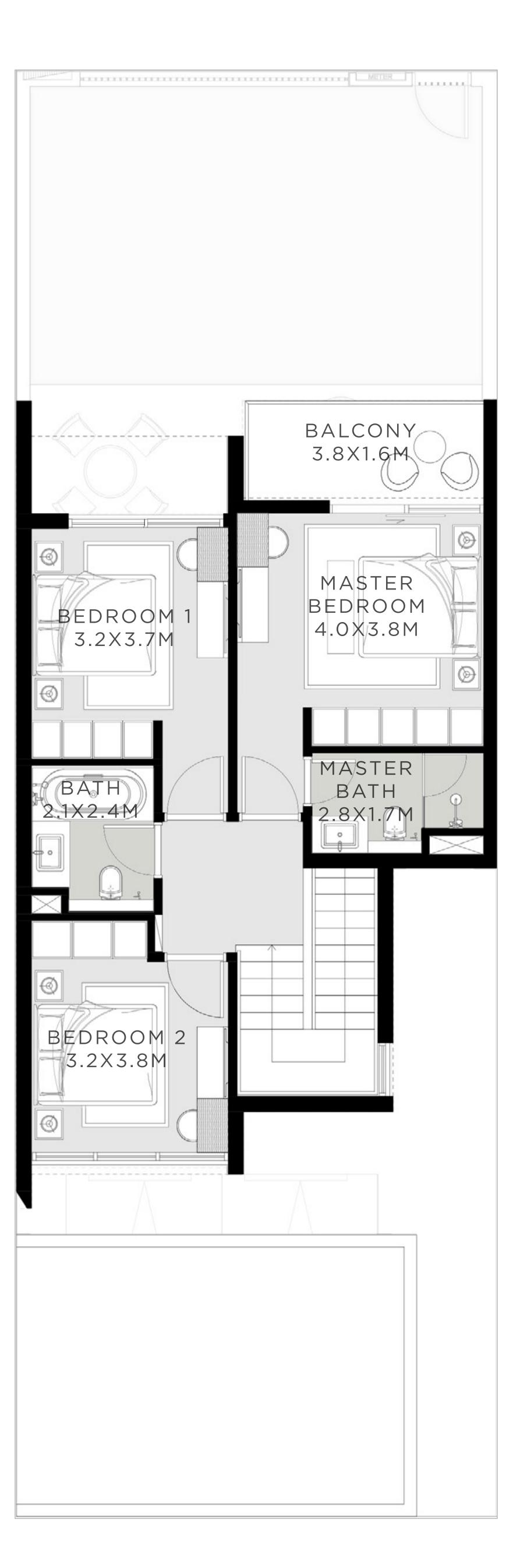


FLOORPLAN1. All dimensions are in imperial and metric, and measured from core to core excluding construction to lerances. 2. All materials, dimensions, and drawing sare approximate only. 3. Information is subject to change without notice, at developer's absolute discretion. 4. Actual area may vary from the state darea. 5. Drawing sare approximate on ly. 3. Information is subject to change without notice, at developer's absolute discretion. 4. Actual area may vary from the state darea. 5. Drawing sare approximate on ly. 3. Information is subject to change without notice, at developer's absolute discretion. 4. Actual area may vary from the state darea. 5. Drawing sare approximate on ly. 3. Information is subject to change without notice, at developer's absolute discretion. 4. Actual area may vary from the state darea. 5. Drawing sare approximate on ly. 3. Information is subject to change without notice, at developer's absolute discretion. 4. Actual area may vary from the state darea. 5. Drawing sare approximate on ly. 3. Information is subject to change without notice, at developer's absolute discretion. 4. Actual area may vary from the state darea. 5. Drawing sare approximate on ly. 3. Information is subject to change without notice, at developer's absolute discretion. 4. Actual area may vary from the state darea. 5. Drawing sare approximate on ly. 3. Information is subject to change without notice, at developer's absolute discretion. 4. Actual area may vary from the state darea. 5. Drawing sare approximate on ly. 3. Information is subject to change without notice, at developer's absolute discretion. 4. Actual area may vary from the state darea. 5. Drawing sare approximate on ly. 3. Information is subject to change without notice, at developer's absolute discretion. 4. Actual area may vary from the state darea. 5. Drawing sate dare not to scale. 6. All images used are for illustrative purposes only and do not represent the actual size, features, specifications, at it's absolute discretion, without any liability whatsoever.

3.2X 2.6M







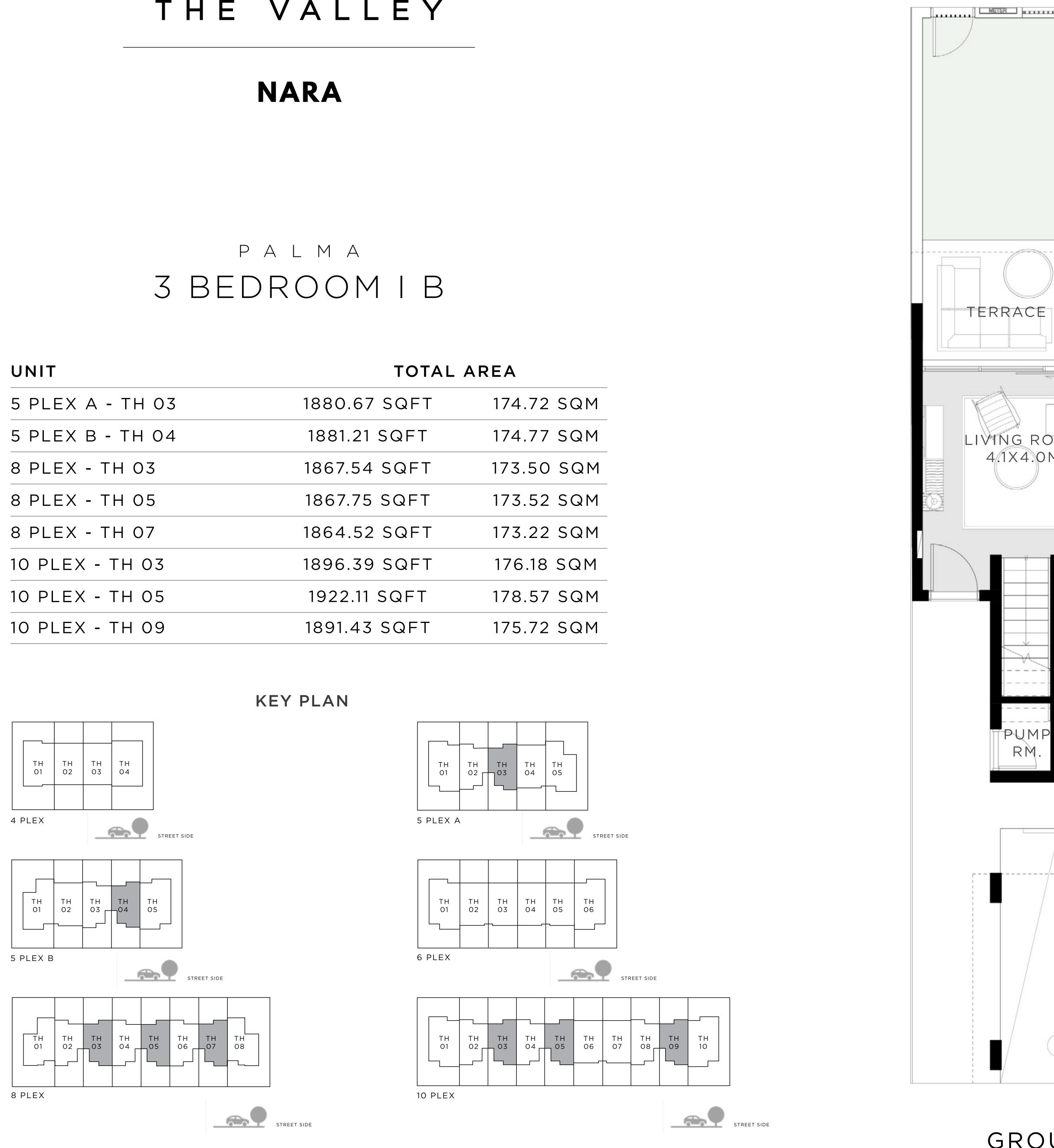
GROUND FLOOR





PALMA

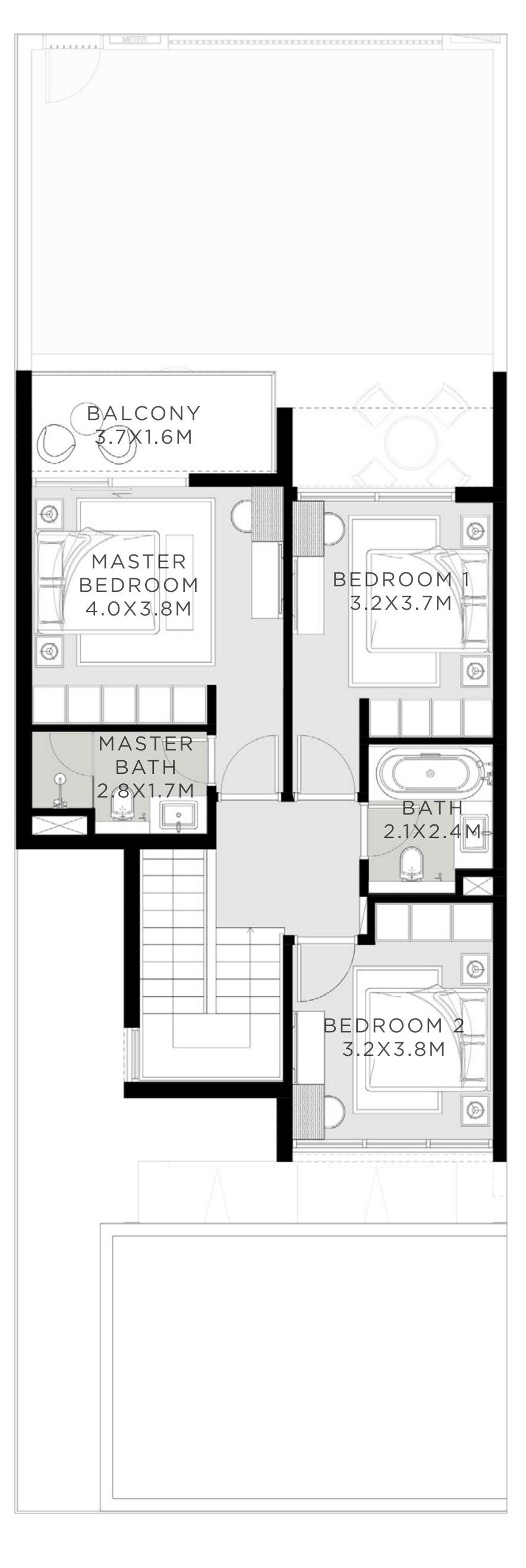
1880.67 SQFT 1881.21 SQFT 1867.54 SQFT 1867.75 SQFT 1864.52 SQFT 1896.39 SQFT 1922.11 SQFT



FLOORPLAN1. All dimensions are in imperial and metric, and measured from core to core excluding construction to lerances. 2. All materials, dimensions, and drawing sare approximate only. 3. Information is subject to change without notice, at developer's absolute discretion. 4. Actual area may vary from the state darea. 5. Drawing sare approximate on ly. 3. Information is subject to change without notice, at developer's absolute discretion. 4. Actual area may vary from the state darea. 5. Drawing sare approximate on ly. 3. Information is subject to change without notice, at developer's absolute discretion. 4. Actual area may vary from the state darea. 5. Drawing sare approximate on ly. 3. Information is subject to change without notice, at developer's absolute discretion. 4. Actual area may vary from the state darea. 5. Drawing sare approximate on ly. 3. Information is subject to change without notice, at developer's absolute discretion. 4. Actual area may vary from the state darea. 5. Drawing sare approximate on ly. 3. Information is subject to change without notice, at developer's absolute discretion. 4. Actual area may vary from the state darea. 5. Drawing sare approximate on ly. 3. Information is subject to change without notice, at developer's absolute discretion. 4. Actual area may vary from the state darea. 5. Drawing sare approximate on ly. 3. Information is subject to change without notice, at developer's absolute discretion. 4. Actual area may vary from the state darea. 5. Drawing sare approximate on ly. 3. Information is subject to change without notice, at developer's absolute discretion. 4. Actual area may vary from the state darea. 5. Drawing sare approximate on ly. 3. Information is subject to change without notice, at developer's absolute discretion. 4. Actual area may vary from the state darea. 5. Drawing sate dare not to scale. 6. All images used are for illustrative purposes only and do not represent the actual size, features, specifications, at it's absolute discretion, without any liability whatsoever.







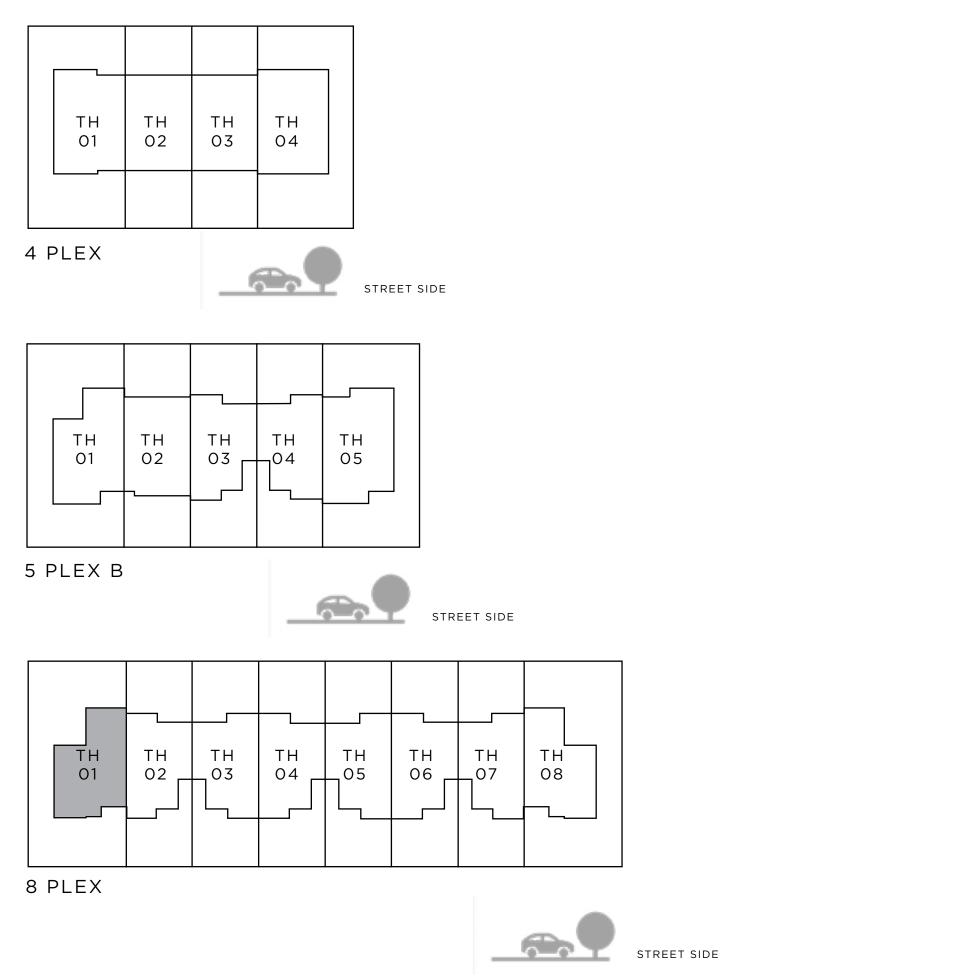




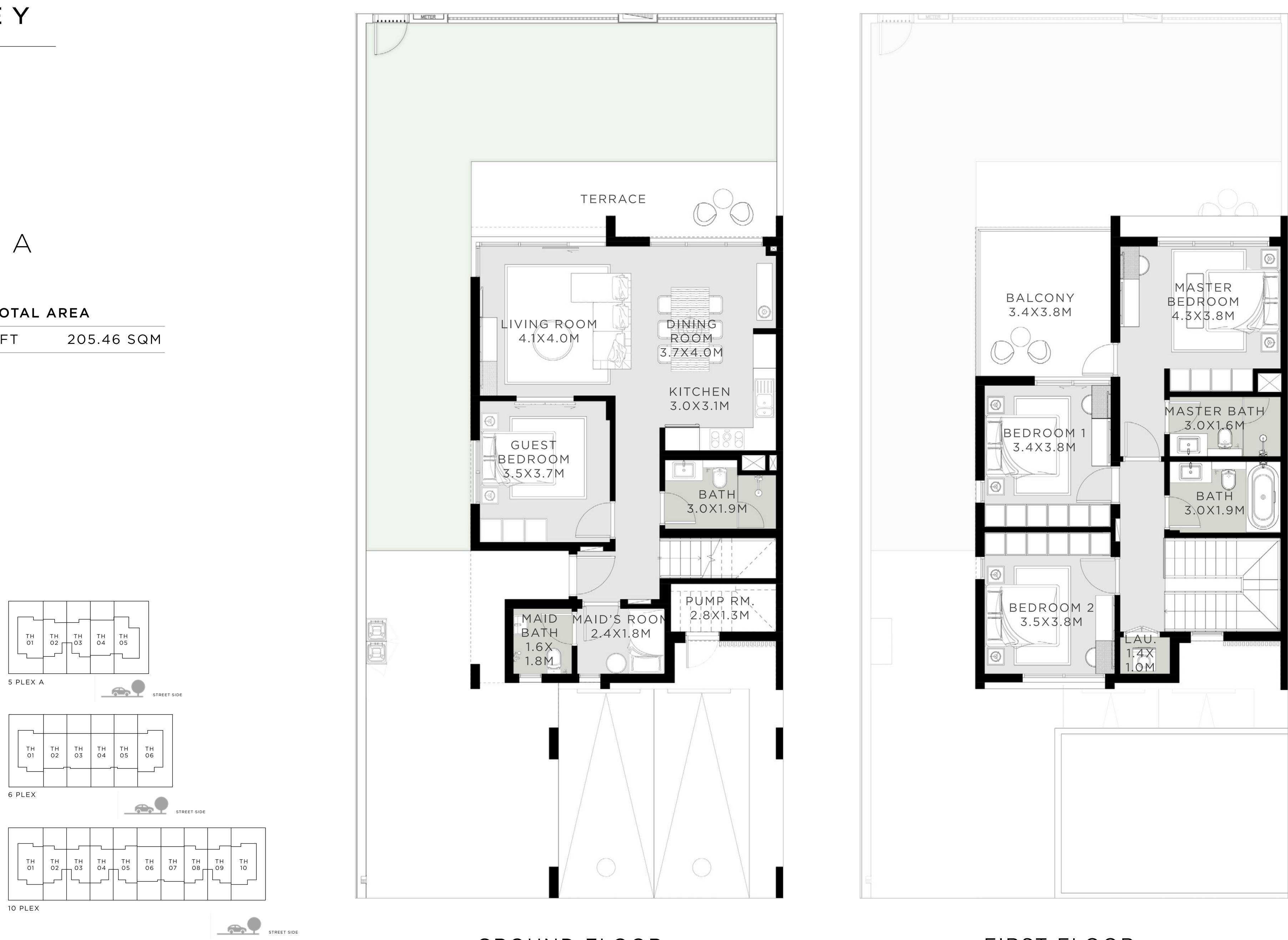
PALMA 4 BEDROOMIA

UNIT	τοτα
8 PLEX - TH 01	2211.55 SQFT

KEY PLAN



FLOORPLAN1.Alldimensionsareinimperialandmetric, and measured from coreto core excluding construction tolerances. 2.All materials, dimensions, and drawings are approximate only. 3. Information is subject to change without notice, at developer's absolute discretion. 4. Actual are a may vary from the state darea. 5. Drawings not to scale. 6. All images used are for illustrative purposes only and do not represent the actual size, features, specifications, fittings, and furnishings. 7. The developer reserves the right to make revisions / alterations, at it's absolute discretion, without any liability what so ever.



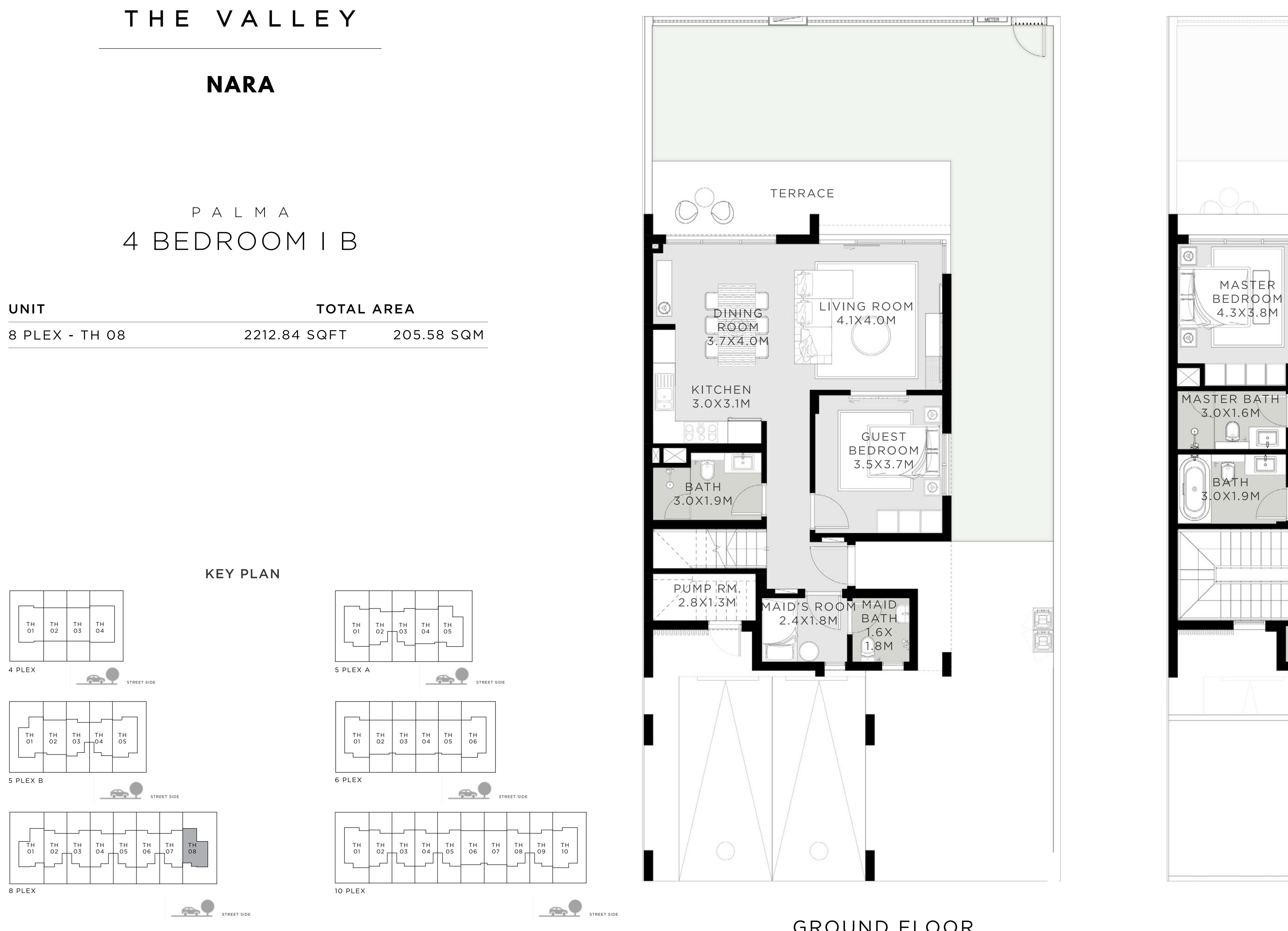
GROUND FLOOR





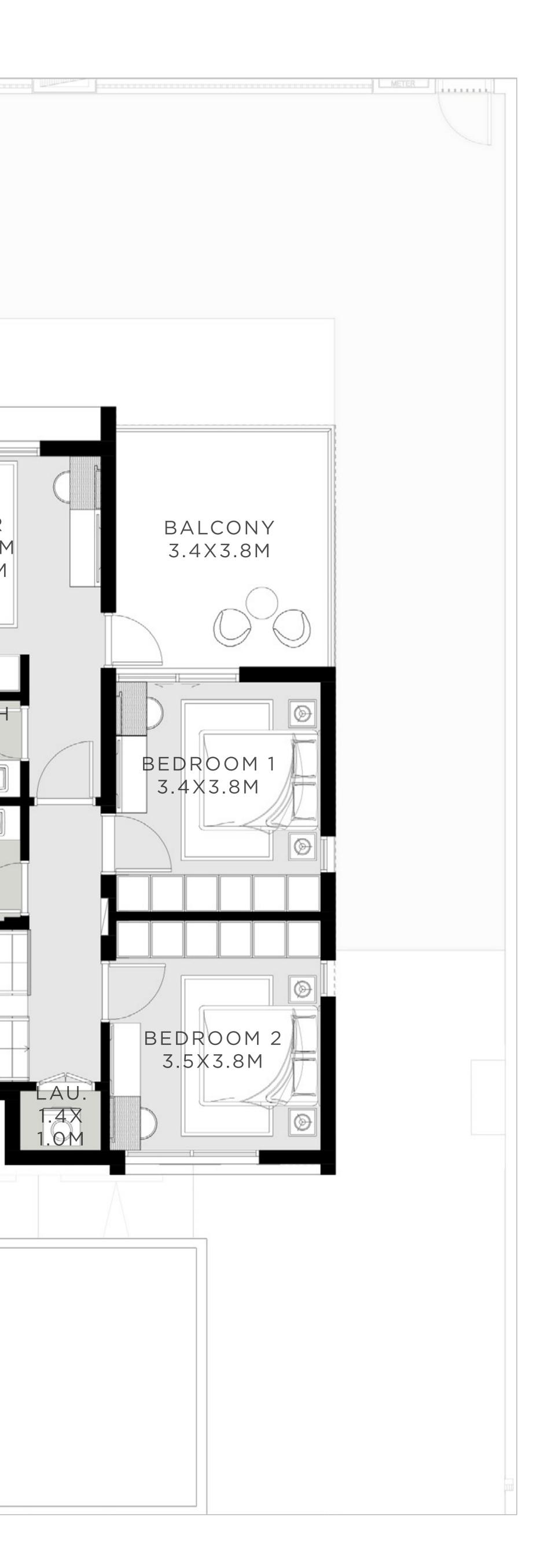
PALMA

UNIT	τοτα
8 PLEX - TH 08	2212.84 SQFT



FLOORPLAN1. All dimensions are approximate only. 3. Information is subject to change without notice, at developer's absolute discretion. 4. Actual are a may vary from the state darea. 5. Drawings are approximate only. 3. Information is subject to change without notice, at developer's absolute discretion. 4. Actual area may vary from the state darea. 5. Drawings area provided is cretion. 4. Actual area may vary from the state darea. 5. Drawings area provided is cretion. 4. Actual area may vary from the state darea. 5. Drawings area provided is cretion. 4. Actual area may vary from the state darea. 5. Drawings area provided is cretion. 4. Actual area may vary from the state darea. 5. Drawings area provided is cretion. 4. Actual area may vary from the state darea. 5. Drawings area provided is cretion. 4. Actual area may vary from the state darea. 5. Drawings area provided is cretion. 4. Actual area may vary from the state darea. 5. Drawings area provided is cretion. 4. Actual area may vary from the state darea. 5. Drawings area provided is cretion. 4. Actual area may vary from the state darea. 5. Drawings area provided is cretion. 4. Actual area may vary from the state darea. 5. Drawings area provided is cretion. 4. Actual area may vary from the state darea. 5. Drawings area provided is cretion. 4. Actual area may vary from the state darea. 5. Drawings area provided is cretion. 4. Actual area may vary from the state darea. 5. Drawings area provided is cretion. 4. Actual area may vary from the state darea. 5. Drawings area provided is cretion. 4. Actual area may vary from the state darea. 5. Drawings area provided is cretion. 4. Actual area may vary from the state darea. 5. Drawings area provided is cretion. 4. Actual area may vary from the state darea. 5. Drawings area provided is cretion. 4. Actual area may vary from the state darea. 5. Drawings area provided is cretion. 4. Actual area may vary from the state darea. 5. Drawings area provided is cretion. 4. Actual area may vary from the state darea. 5. Drawings ar not to scale. 6. All images used are for illustrative purposes only and do not represent the actual size, features, specifications, at it's absolute discretion, without any liability whatsoever.

GROUND FLOOR







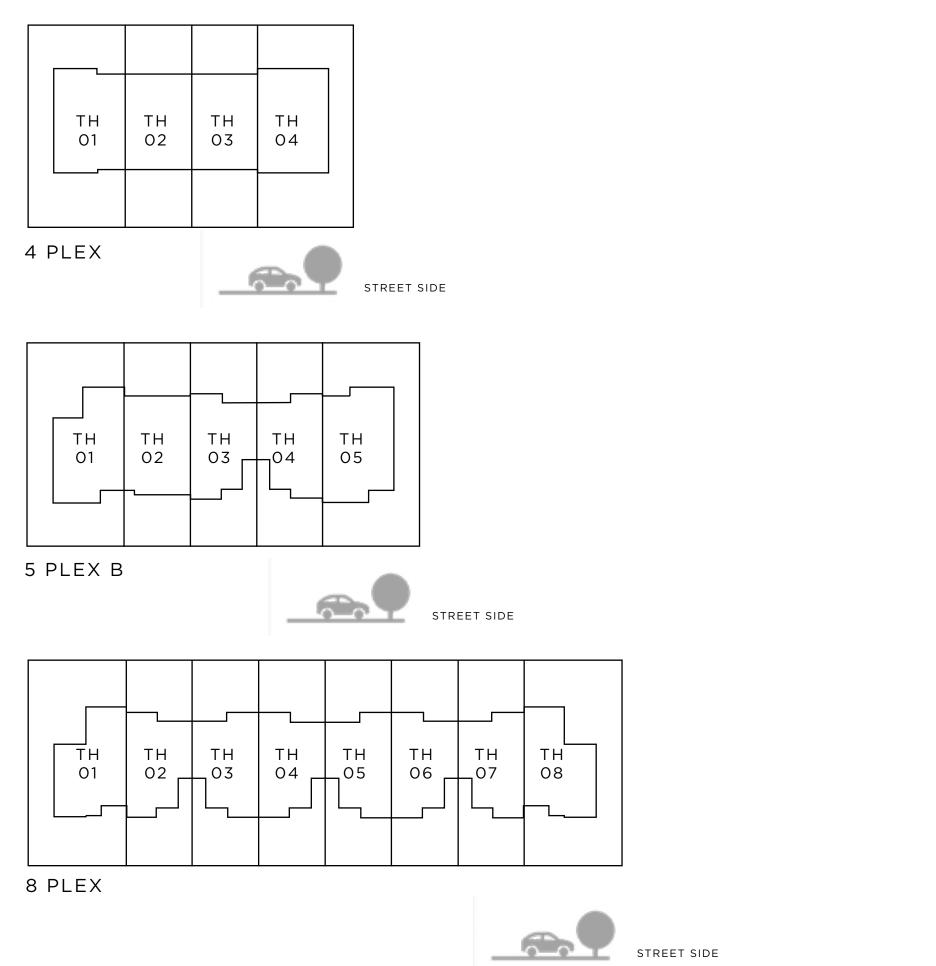
A S T O N 3 BEDROOM I A

UNIT	τοτα
5 PLEX A - TH 04	2023.40 SQFT
10 PLEX - TH 06	2088.52 SQFT

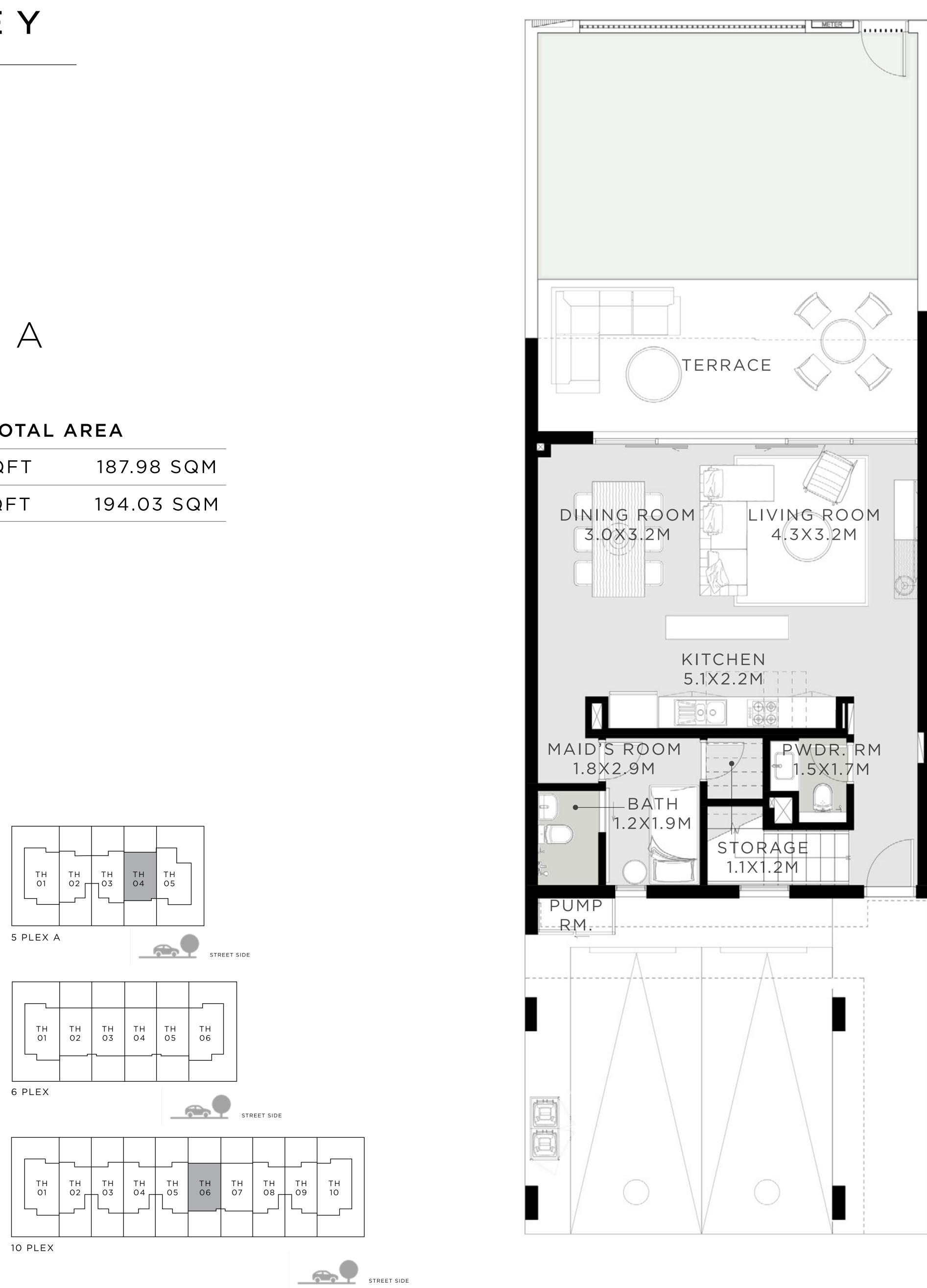


6 PLEX

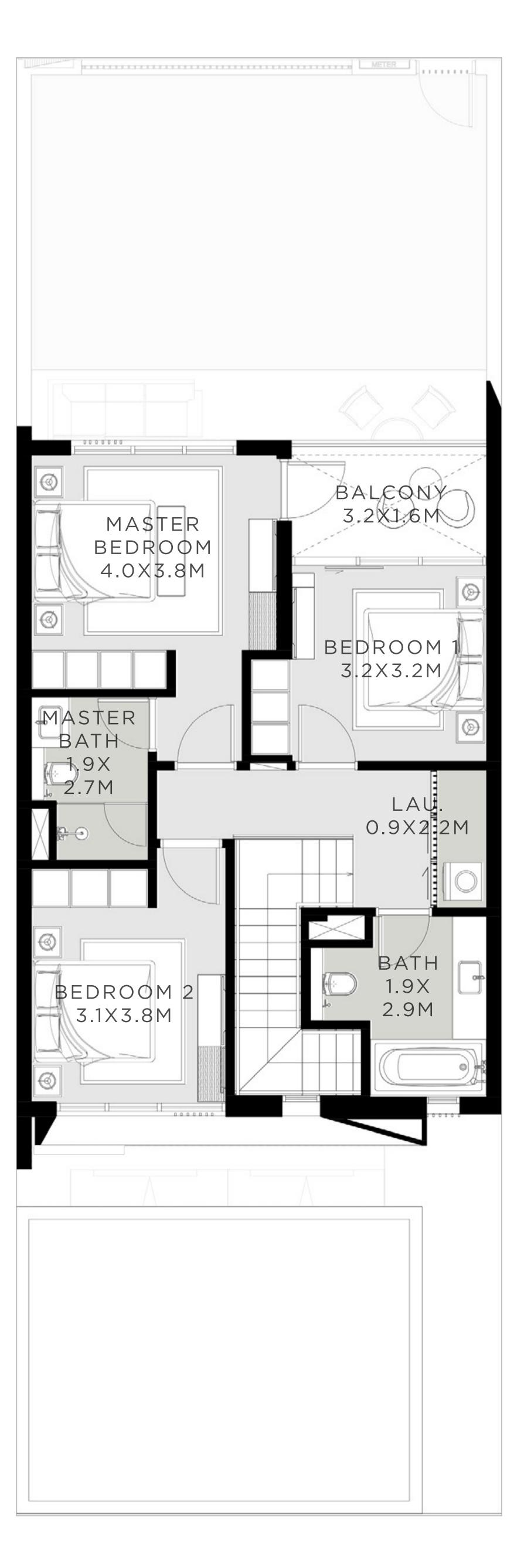
ΤН



FLOORPLAN1. All dimensions are in imperial and metric, and measured from core to core excluding construction to lerances. 2. All materials, dimensions, and drawing sare approximate only. 3. Information is subject to change without notice, at developer's absolute discretion. 4. Actual area may vary from the state darea. 5. Drawing sare approximate on ly. 3. Information is subject to change without notice, at developer's absolute discretion. 4. Actual area may vary from the state darea. 5. Drawing sare approximate on ly. 3. Information is subject to change without notice, at developer's absolute discretion. 4. Actual area may vary from the state darea. 5. Drawing sare approximate on ly. 3. Information is subject to change without notice, at developer's absolute discretion. 4. Actual area may vary from the state darea. 5. Drawing sare approximate on ly. 3. Information is subject to change without notice, at developer's absolute discretion. 4. Actual area may vary from the state darea. 5. Drawing sare approximate on ly. 3. Information is subject to change without notice, at developer's absolute discretion. 4. Actual area may vary from the state darea. 5. Drawing sare approximate on ly. 3. Information is subject to change without notice, at developer's absolute discretion. 4. Actual area may vary from the state darea. 5. Drawing sare approximate on ly. 3. Information is subject to change without notice, at developer's absolute discretion. 4. Actual area may vary from the state darea. 5. Drawing sare approximate on ly. 3. Information is subject to change without notice, at developer's absolute discretion. 4. Actual area may vary from the state darea. 5. Drawing sare approximate on ly. 3. Information is subject to change without notice, at developer's absolute discretion. 4. Actual area may vary from the state darea. 5. Drawing sare approximate on ly. 3. Information is subject to change without notice, at developer's absolute discretion. 4. Actual area may vary from the state darea. 5. Drawing sarea provide external d not to scale. 6. All images used are for illustrative purposes only and do not represent the actual size, features, specifications, at it's absolute discretion, without any liability whatsoever.

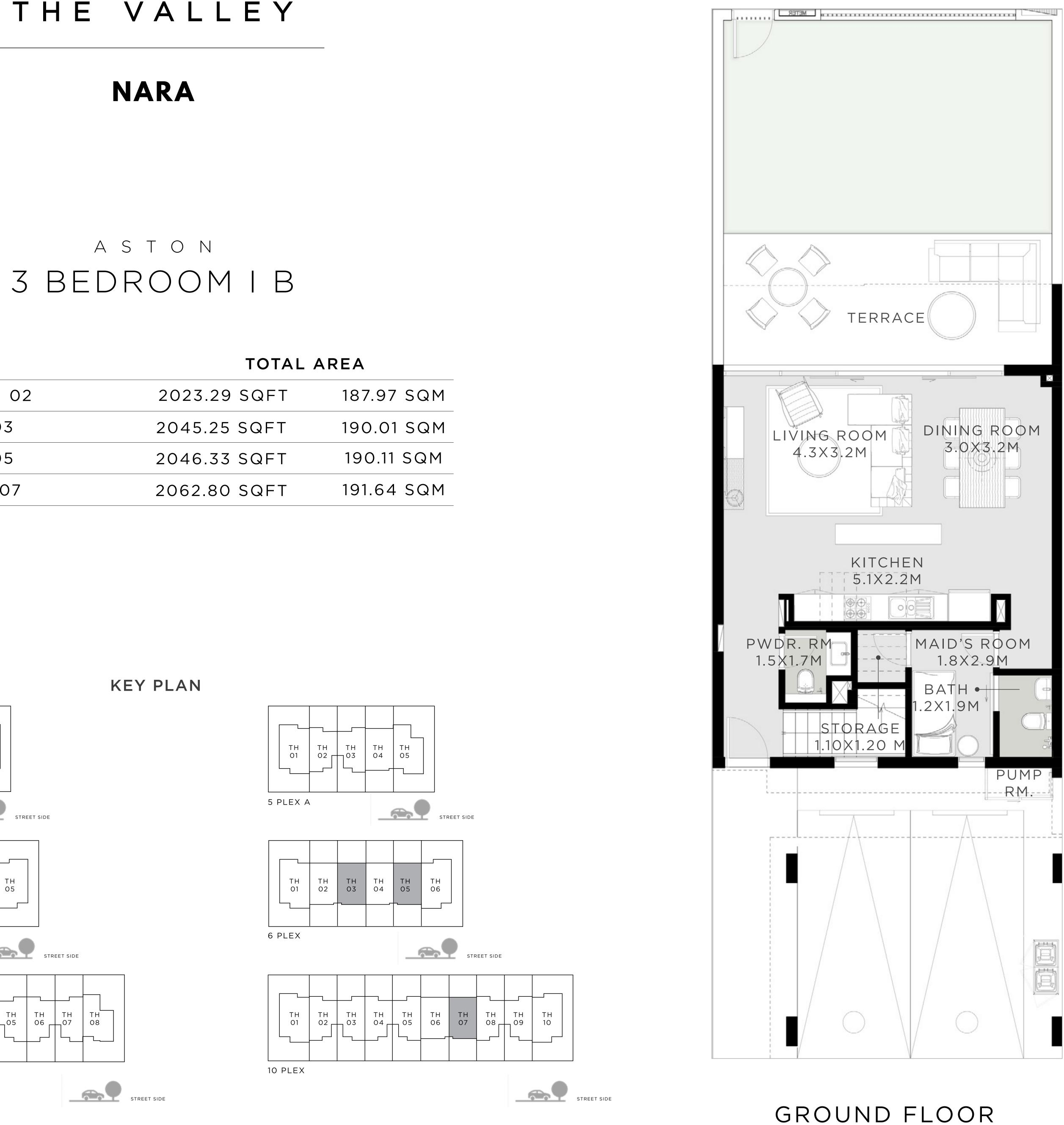


GROUND FLOOR

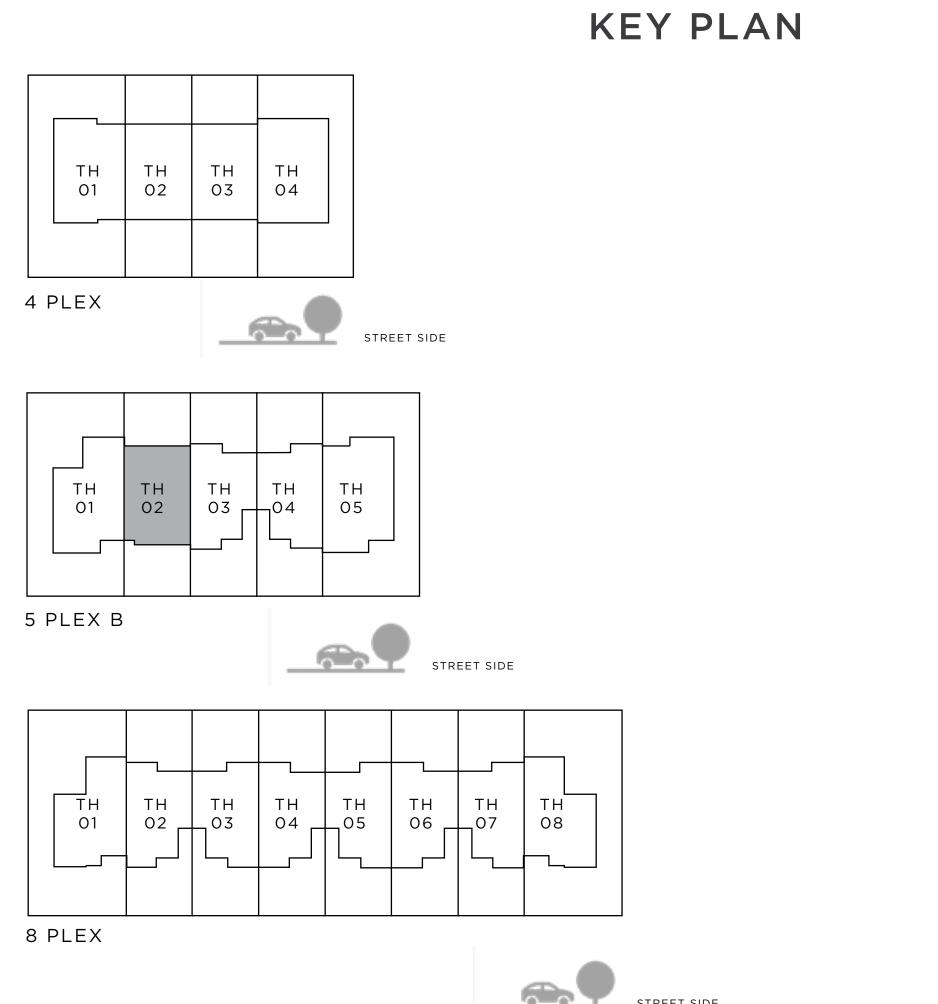




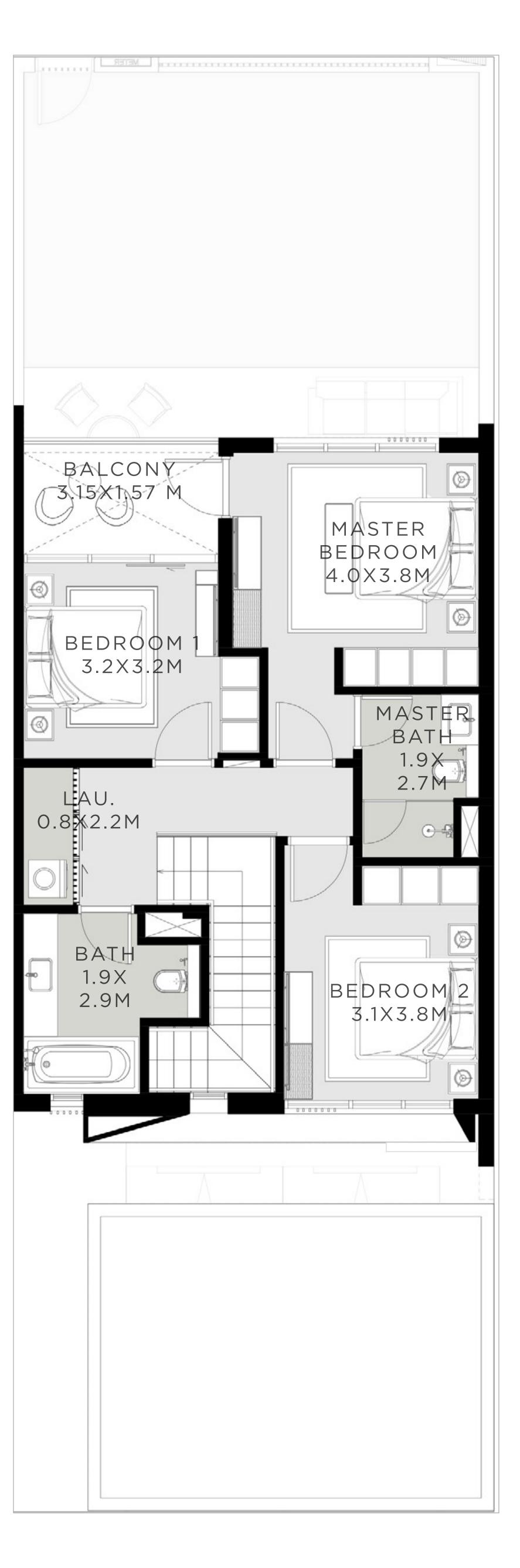




UNIT	τοτα
5 PLEX B - TH 02	2023.29 SQFT
6 PLEX - TH 03	2045.25 SQFT
6 PLEX - TH 05	2046.33 SQFT
10 PLEX - TH 07	2062.80 SQFT



FLOORPLAN1. All dimensions are approximate only. 3. Information is subject to change without notice, at developer's absolute discretion. 4. Actual are a may vary from the state darea. 5. Drawings are approximate only. 3. Information is subject to change without notice, at developer's absolute discretion. 4. Actual area may vary from the state darea. 5. Drawings area provided is cretion. 4. Actual area may vary from the state darea. 5. Drawings area provided is cretion. 4. Actual area may vary from the state darea. 5. Drawings area provided is cretion. 4. Actual area may vary from the state darea. 5. Drawings area provided is cretion. 4. Actual area may vary from the state darea. 5. Drawings area provided is cretion. 4. Actual area may vary from the state darea. 5. Drawings area provided is cretion. 4. Actual area may vary from the state darea. 5. Drawings area provided is cretion. 4. Actual area may vary from the state darea. 5. Drawings area provided is cretion. 4. Actual area may vary from the state darea. 5. Drawings area provided is cretion. 4. Actual area may vary from the state darea. 5. Drawings area provided is cretion. 4. Actual area may vary from the state darea. 5. Drawings area provided is cretion. 4. Actual area may vary from the state darea. 5. Drawings area provided is cretion. 4. Actual area may vary from the state darea. 5. Drawings area provided is cretion. 4. Actual area may vary from the state darea. 5. Drawings area provided is cretion. 4. Actual area may vary from the state darea. 5. Drawings area provided is cretion. 4. Actual area may vary from the state darea. 5. Drawings area provided is cretion. 4. Actual area may vary from the state darea. 5. Drawings area provided is cretion. 4. Actual area may vary from the state darea. 5. Drawings area provided is cretion. 4. Actual area may vary from the state darea. 5. Drawings area provided is cretion. 4. Actual area may vary from the state darea. 5. Drawings area provided is cretion. 4. Actual area may vary from the state darea. 5. Drawings ar not to scale. 6. All images used are for illustrative purposes only and do not represent the actual size, features, specifications, at it's absolute discretion, without any liability whatsoever.



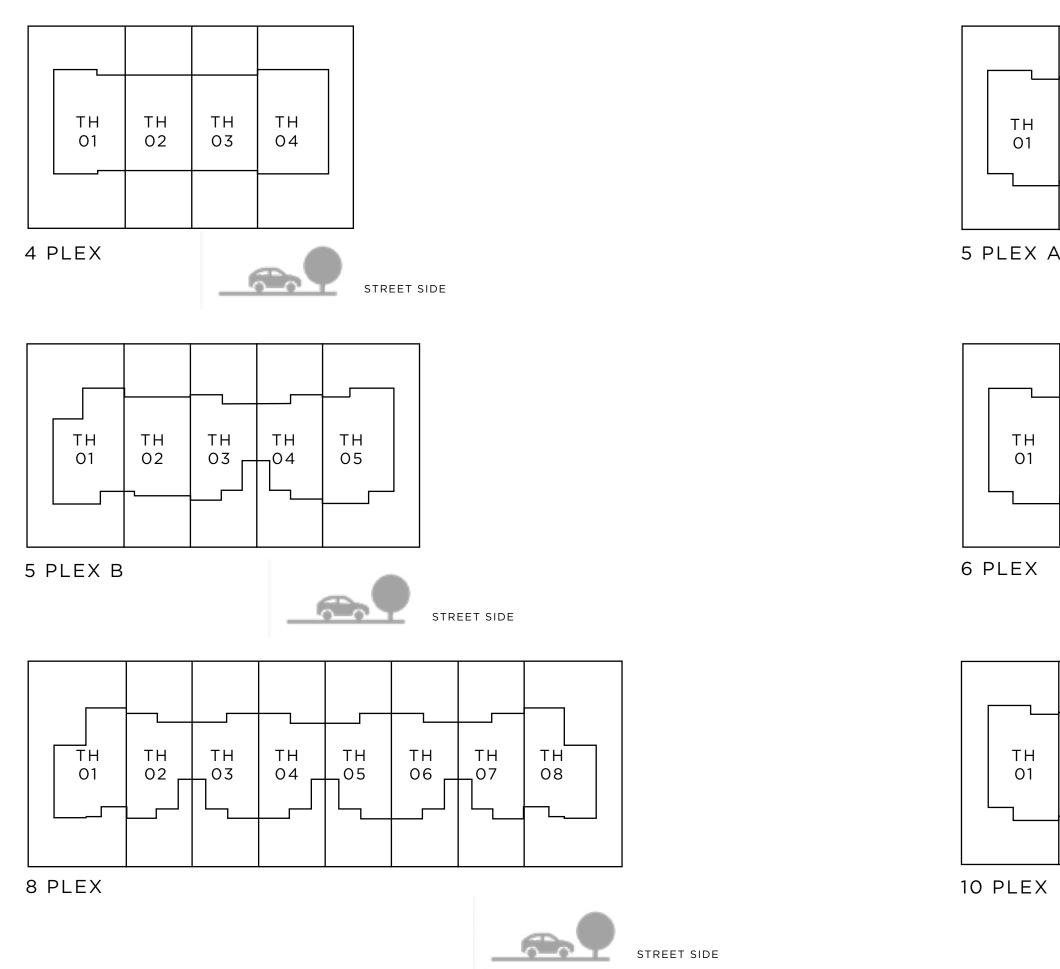




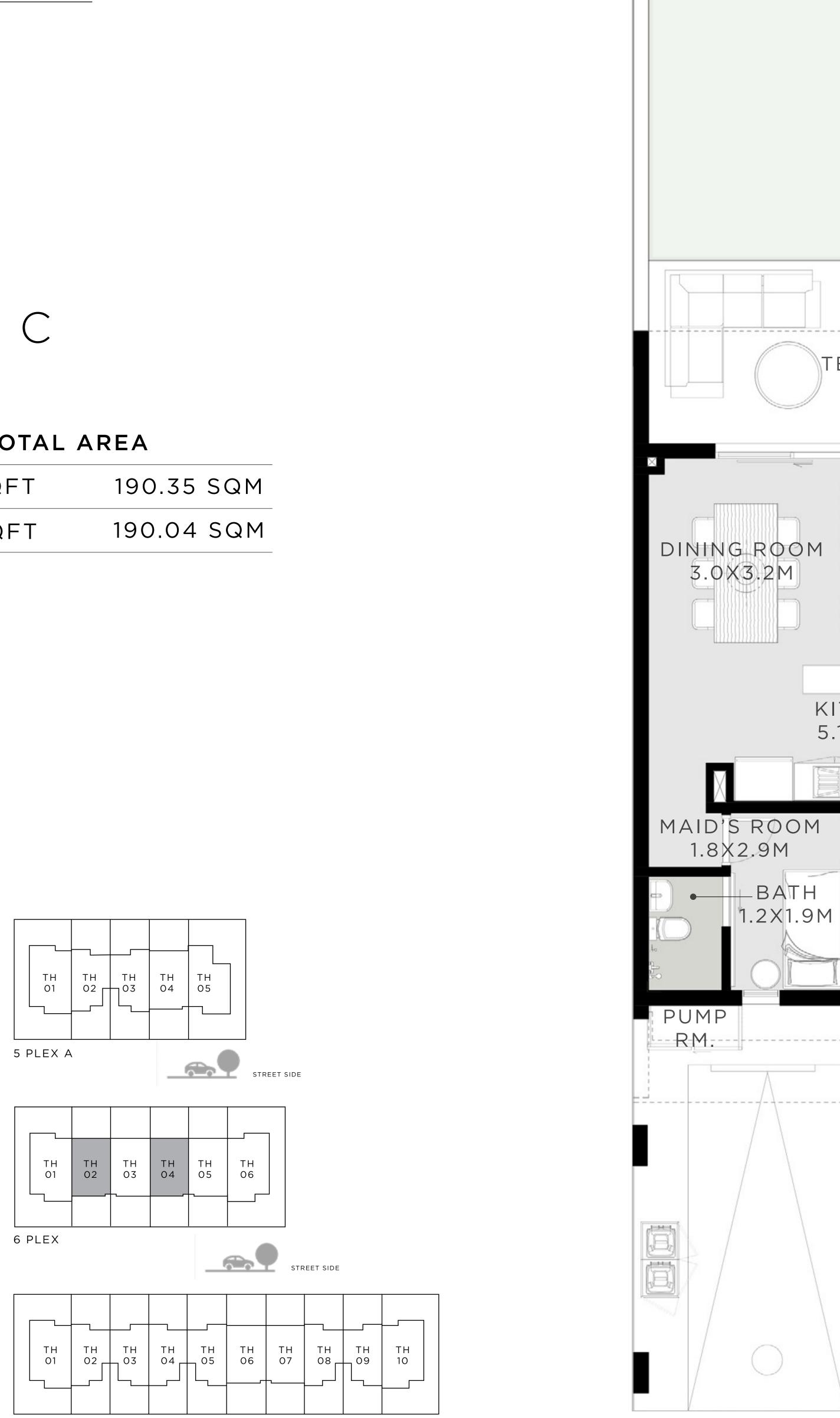
A S T O N 3 BEDROOM I C

UNIT	τοτα
6 PLEX - TH 02	2048.91 SQFT
6 PLEX - TH 04	2045.57 SQFT

KEY PLAN



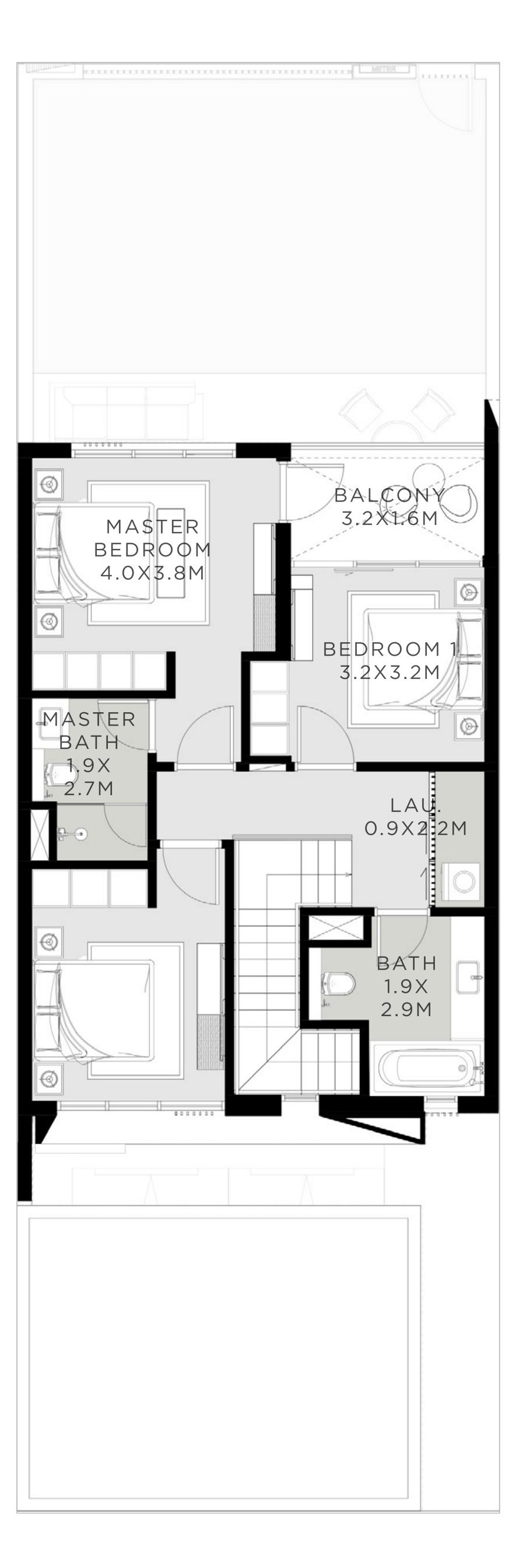
FLOORPLAN1. All dimensions are in imperial and metric, and measured from core to core excluding construction to lerances. 2. All materials, dimensions, and drawing sare approximate only. 3. Information is subject to change without notice, at developer's absolute discretion. 4. Actual area may vary from the state darea. 5. Drawing sare approximate on ly. 3. Information is subject to change without notice, at developer's absolute discretion. 4. Actual area may vary from the state darea. 5. Drawing sare approximate on ly. 3. Information is subject to change without notice, at developer's absolute discretion. 4. Actual area may vary from the state darea. 5. Drawing sare approximate on ly. 3. Information is subject to change without notice, at developer's absolute discretion. 4. Actual area may vary from the state darea. 5. Drawing sare approximate on ly. 3. Information is subject to change without notice, at developer's absolute discretion. 4. Actual area may vary from the state darea. 5. Drawing sare approximate on ly. 3. Information is subject to change without notice, at developer's absolute discretion. 4. Actual area may vary from the state darea. 5. Drawing sare approximate on ly. 3. Information is subject to change without notice, at developer's absolute discretion. 4. Actual area may vary from the state darea. 5. Drawing sare approximate on ly. 3. Information is subject to change without notice, at developer's absolute discretion. 4. Actual area may vary from the state darea. 5. Drawing sare approximate on ly. 3. Information is subject to change without notice, at developer's absolute discretion. 4. Actual area may vary from the state darea. 5. Drawing sare approximate on ly. 3. Information is subject to change without notice, at developer's absolute discretion. 4. Actual area may vary from the state darea. 5. Drawing sare approximate on ly. 3. Information is subject to change without notice, at developer's absolute discretion. 4. Actual area may vary from the state darea. 5. Drawing sarea provide external d not to scale. 6. All images used are for illustrative purposes only and do not represent the actual size, features, specifications, at it's absolute discretion, without any liability whatsoever.



STREET SIDE

GROUND FLOOR



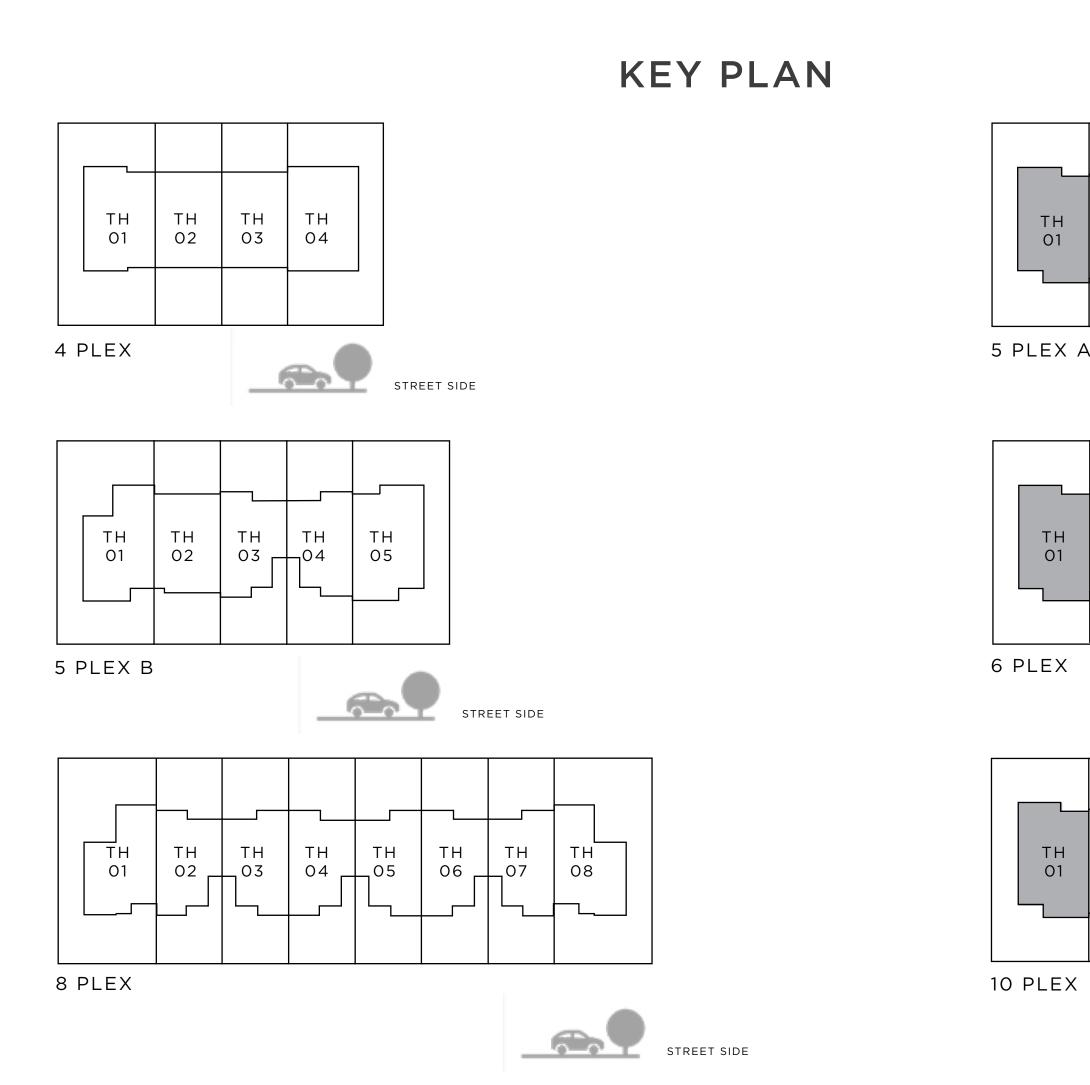




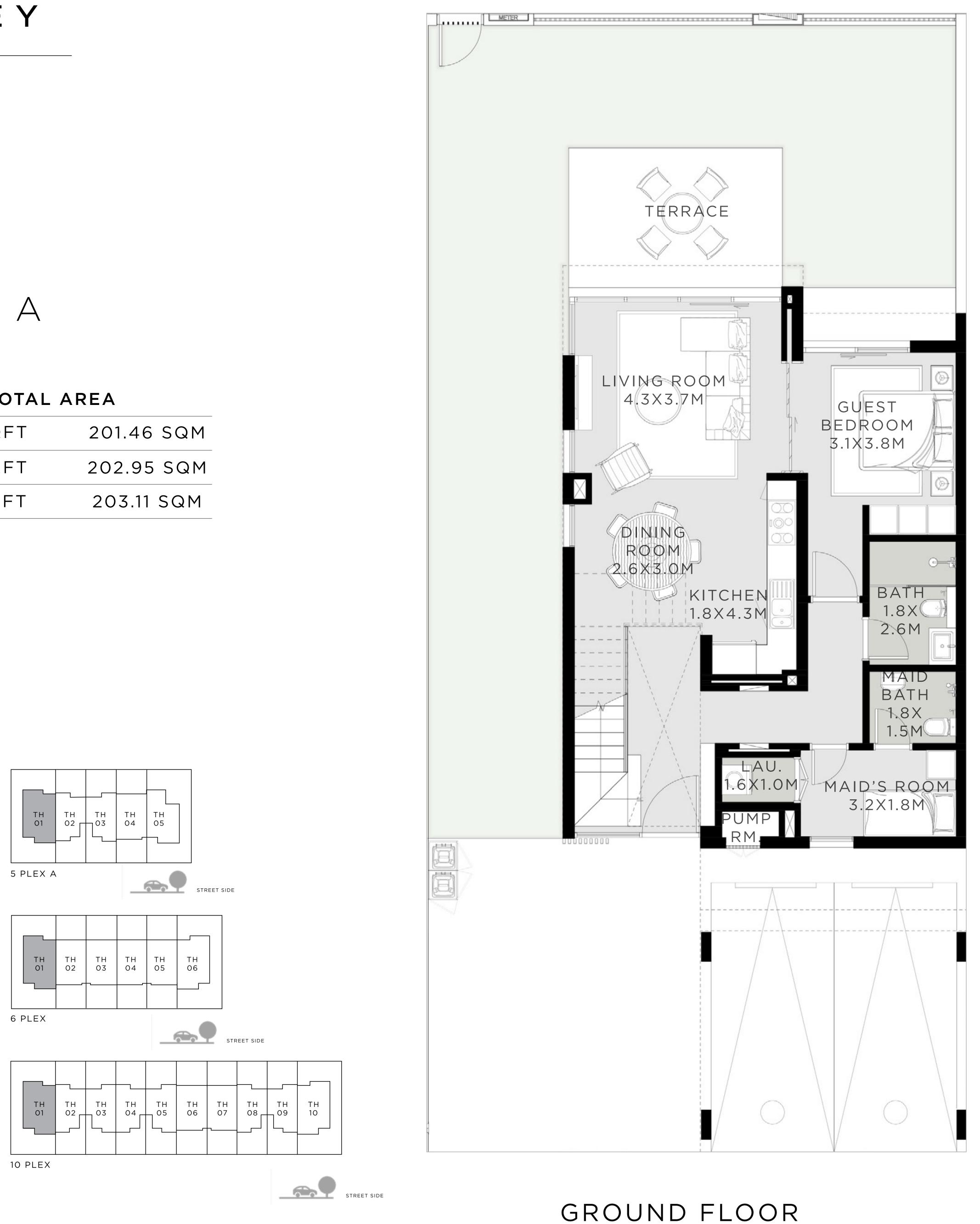


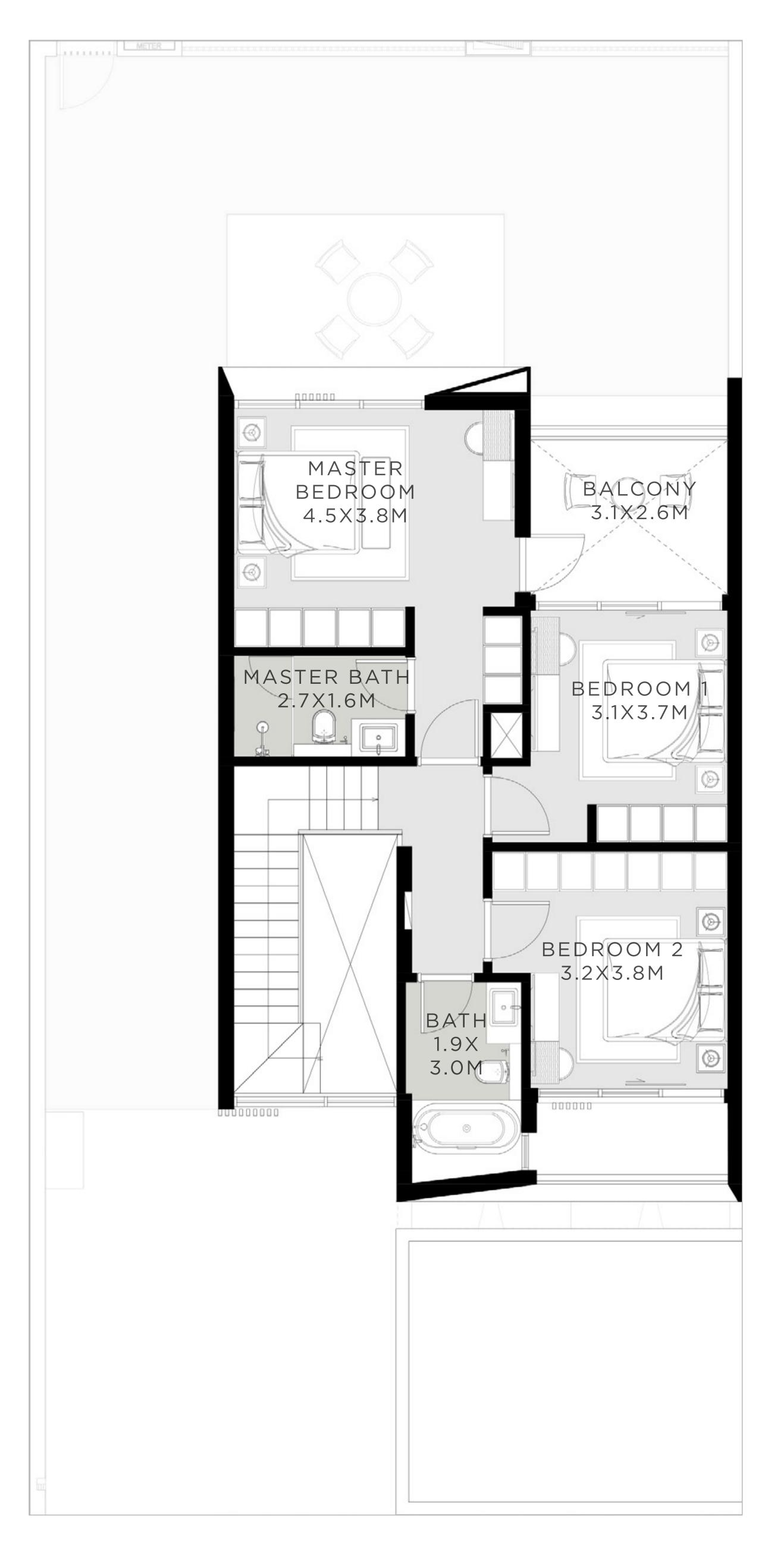
A S T O N 4 BEDROOM I A

UNIT	τοτα
5 PLEX A - TH 01	2168.50 SQFT
6 PLEX - TH 01	2184.54 SQFT
10 PLEX - TH 01	2186.26 SQFT



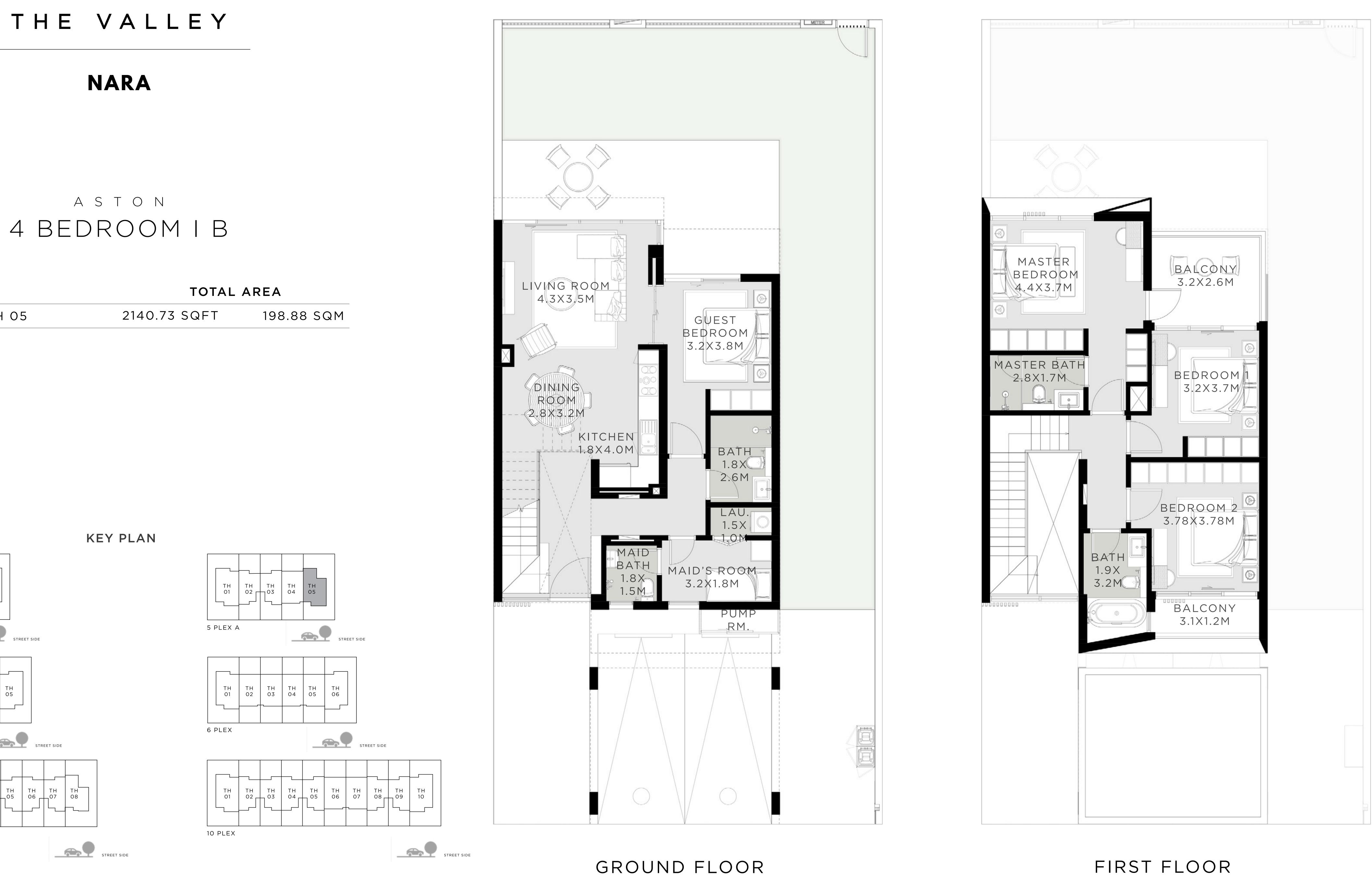
FLOORPLAN1. All dimensions are in imperial and metric, and measured from core to core excluding construction to lerances. 2. All materials, dimensions, and drawing sare approximate only. 3. Information is subject to change without notice, at developer's absolute discretion. 4. Actual area may vary from the state darea. 5. Drawing sare approximate on ly. 3. Information is subject to change without notice, at developer's absolute discretion. 4. Actual area may vary from the state darea. 5. Drawing sare approximate on ly. 3. Information is subject to change without notice, at developer's absolute discretion. 4. Actual area may vary from the state darea. 5. Drawing sare approximate on ly. 3. Information is subject to change without notice, at developer's absolute discretion. 4. Actual area may vary from the state darea. 5. Drawing sare approximate on ly. 3. Information is subject to change without notice, at developer's absolute discretion. 4. Actual area may vary from the state darea. 5. Drawing sare approximate on ly. 3. Information is subject to change without notice, at developer's absolute discretion. 4. Actual area may vary from the state darea. 5. Drawing sare approximate on ly. 3. Information is subject to change without notice, at developer's absolute discretion. 4. Actual area may vary from the state darea. 5. Drawing sare approximate on ly. 3. Information is subject to change without notice, at developer's absolute discretion. 4. Actual area may vary from the state darea. 5. Drawing sare approximate on ly. 3. Information is subject to change without notice, at developer's absolute discretion. 4. Actual area may vary from the state darea. 5. Drawing sare approximate on ly. 3. Information is subject to change without notice, at developer's absolute discretion. 4. Actual area may vary from the state darea. 5. Drawing sate dare not to scale. 6. All images used are for illustrative purposes only and do not represent the actual size, features, specifications, at it's absolute discretion, without any liability whatsoever.



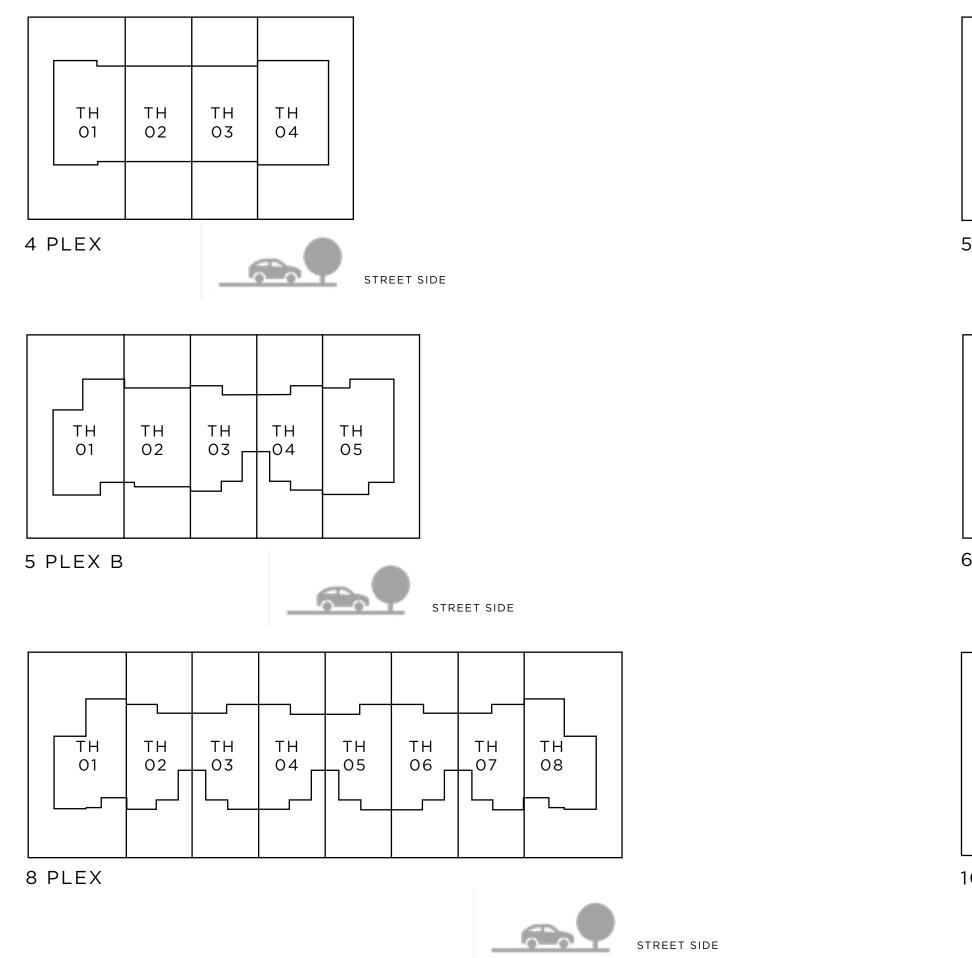








UNIT	ΤΟΤΑ
5 PLEX A - TH 05	2140.73 SQFT



FLOORPLAN1. All dimensions are in imperial and metric, and measured from core to core excluding construction to lerances. 2. All materials, dimensions, and drawing sare approximate only. 3. Information is subject to change without notice, at developer's absolute discretion. 4. Actual area may vary from the state darea. 5. Drawing sare approximate on ly. 3. Information is subject to change without notice, at developer's absolute discretion. 4. Actual area may vary from the state darea. 5. Drawing sare approximate on ly. 3. Information is subject to change without notice, at developer's absolute discretion. 4. Actual area may vary from the state darea. 5. Drawing sare approximate on ly. 3. Information is subject to change without notice, at developer's absolute discretion. 4. Actual area may vary from the state darea. 5. Drawing sare approximate on ly. 3. Information is subject to change without notice, at developer's absolute discretion. 4. Actual area may vary from the state darea. 5. Drawing sare approximate on ly. 3. Information is subject to change without notice, at developer's absolute discretion. 4. Actual area may vary from the state darea. 5. Drawing sare approximate on ly. 3. Information is subject to change without notice, at developer's absolute discretion. 4. Actual area may vary from the state darea. 5. Drawing sare approximate on ly. 3. Information is subject to change without notice, at developer's absolute discretion. 4. Actual area may vary from the state darea. 5. Drawing sare approximate on ly. 3. Information is subject to change without notice, at developer's absolute discretion. 4. Actual area may vary from the state darea. 5. Drawing sare approximate on ly. 3. Information is subject to change without notice, at developer's absolute discretion. 4. Actual area may vary from the state darea. 5. Drawing sare approximate on ly. 3. Information is subject to change without notice, at developer's absolute discretion. 4. Actual area may vary from the state darea. 5. Drawing sarea provide external d not to scale. 6. All images used are for illustrative purposes only and do not represent the actual size, features, specifications, at it's absolute discretion, without any liability whatsoever.

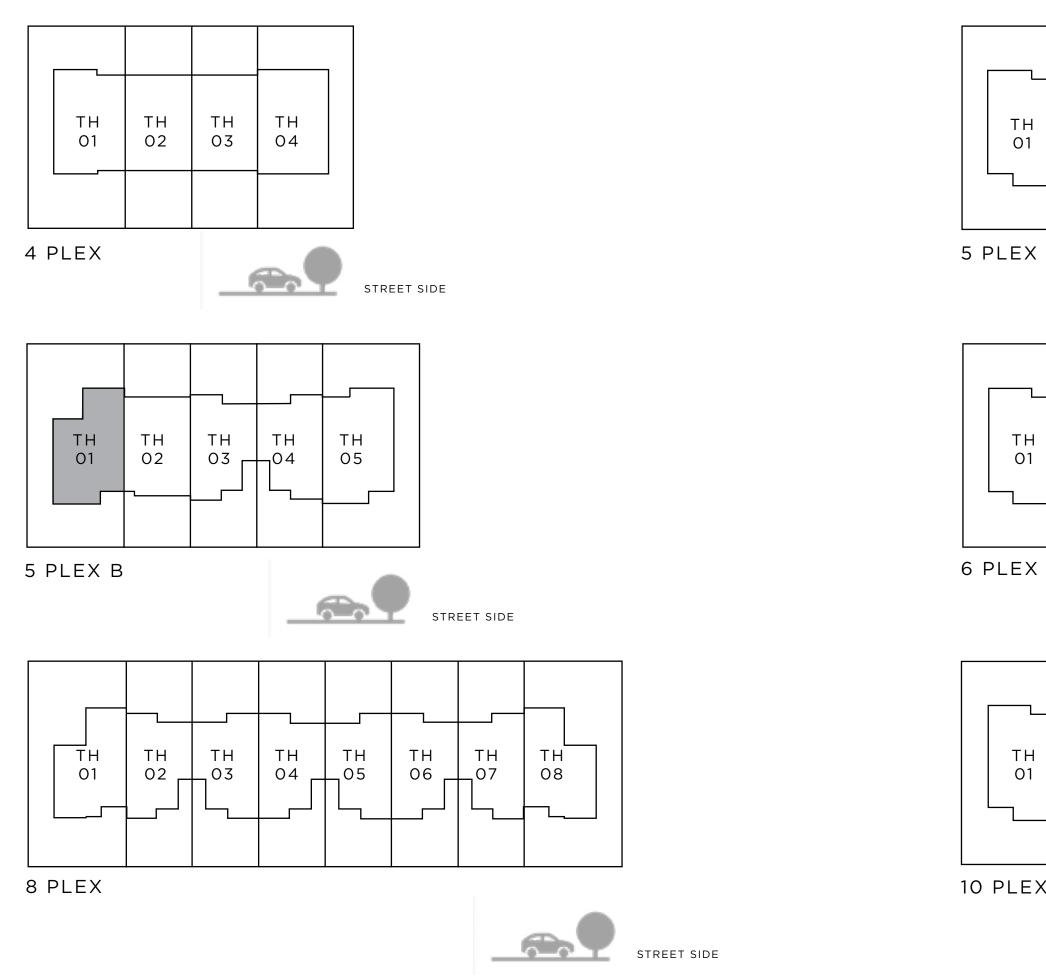




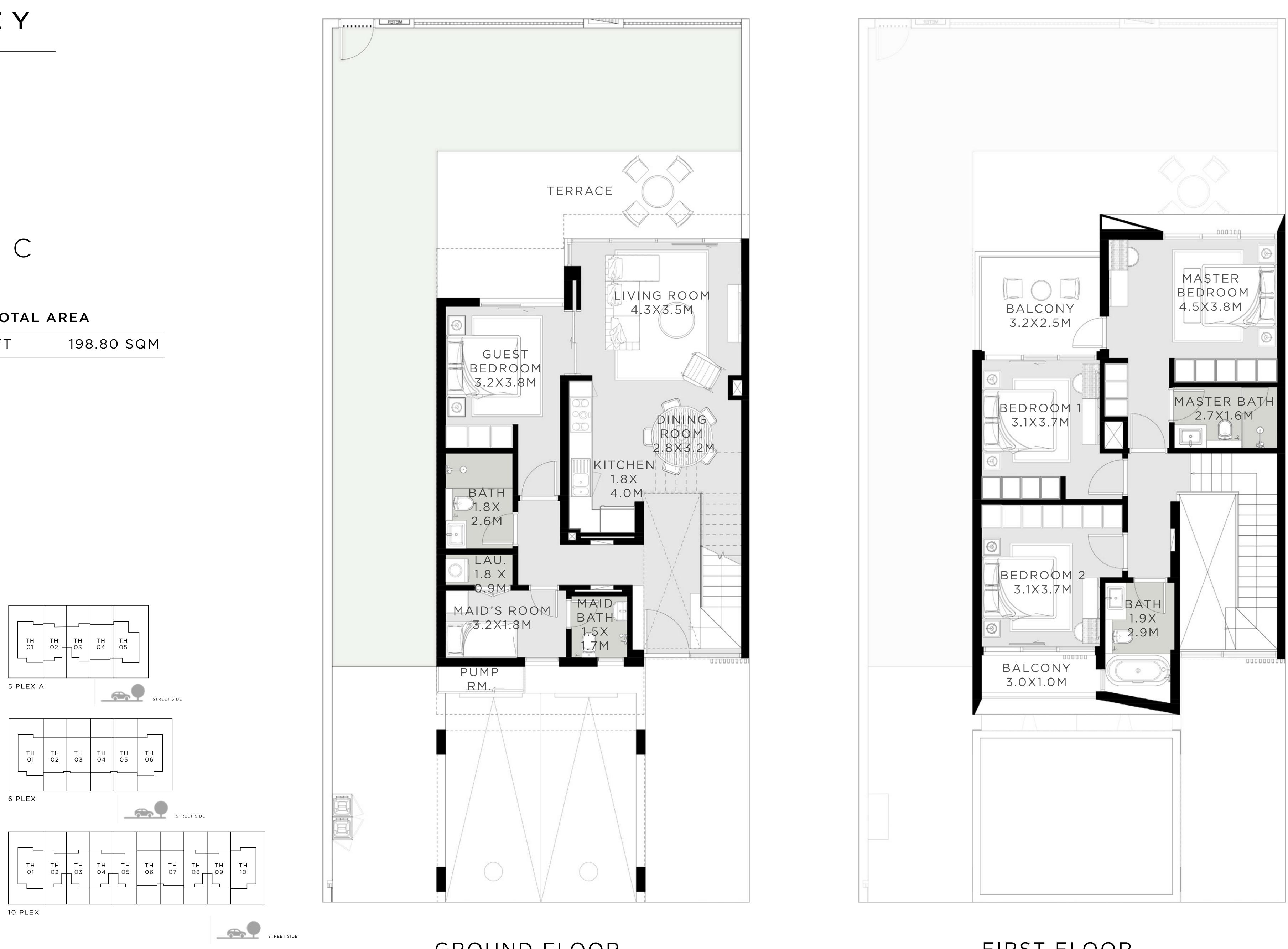
A S T O N 4 BEDROOM I C

UNIT	τοτρ
5 PLEX B - TH 01	2139.87 SQFT

KEY PLAN



FLOORPLAN1. All dimensions are approximate only. 3. Information is subject to change without notice, at developer's absolute discretion. 4. Actual are a may vary from the state darea. 5. Drawings are approximate only. 3. Information is subject to change without notice, at developer's absolute discretion. 4. Actual area may vary from the state darea. 5. Drawings area provided is cretion. 4. Actual area may vary from the state darea. 5. Drawings area provided is cretion. 4. Actual area may vary from the state darea. 5. Drawings area provided is cretion. 4. Actual area may vary from the state darea. 5. Drawings area provided is cretion. 4. Actual area may vary from the state darea. 5. Drawings area provided is cretion. 4. Actual area may vary from the state darea. 5. Drawings area provided is cretion. 4. Actual area may vary from the state darea. 5. Drawings area provided is cretion. 4. Actual area may vary from the state darea. 5. Drawings area provided is cretion. 4. Actual area may vary from the state darea. 5. Drawings area provided is cretion. 4. Actual area may vary from the state darea. 5. Drawings area provided is cretion. 4. Actual area may vary from the state darea. 5. Drawings area provided is cretion. 4. Actual area may vary from the state darea. 5. Drawings area provided is cretion. 4. Actual area may vary from the state darea. 5. Drawings area provided is cretion. 4. Actual area may vary from the state darea. 5. Drawings area provided is cretion. 4. Actual area may vary from the state darea. 5. Drawings area provided is cretion. 4. Actual area may vary from the state darea. 5. Drawings area provided is cretion. 4. Actual area may vary from the state darea. 5. Drawings area provided is cretion. 4. Actual area may vary from the state darea. 5. Drawings area provided is cretion. 4. Actual area may vary from the state darea. 5. Drawings area provided is cretion. 4. Actual area may vary from the state darea. 5. Drawings area provided is cretion. 4. Actual area may vary from the state darea. 5. Drawings ar not to scale. 6. All images used are for illustrative purposes only and do not represent the actual size, features, specifications, at it's absolute discretion, without any liability whatsoever.



GROUND FLOOR

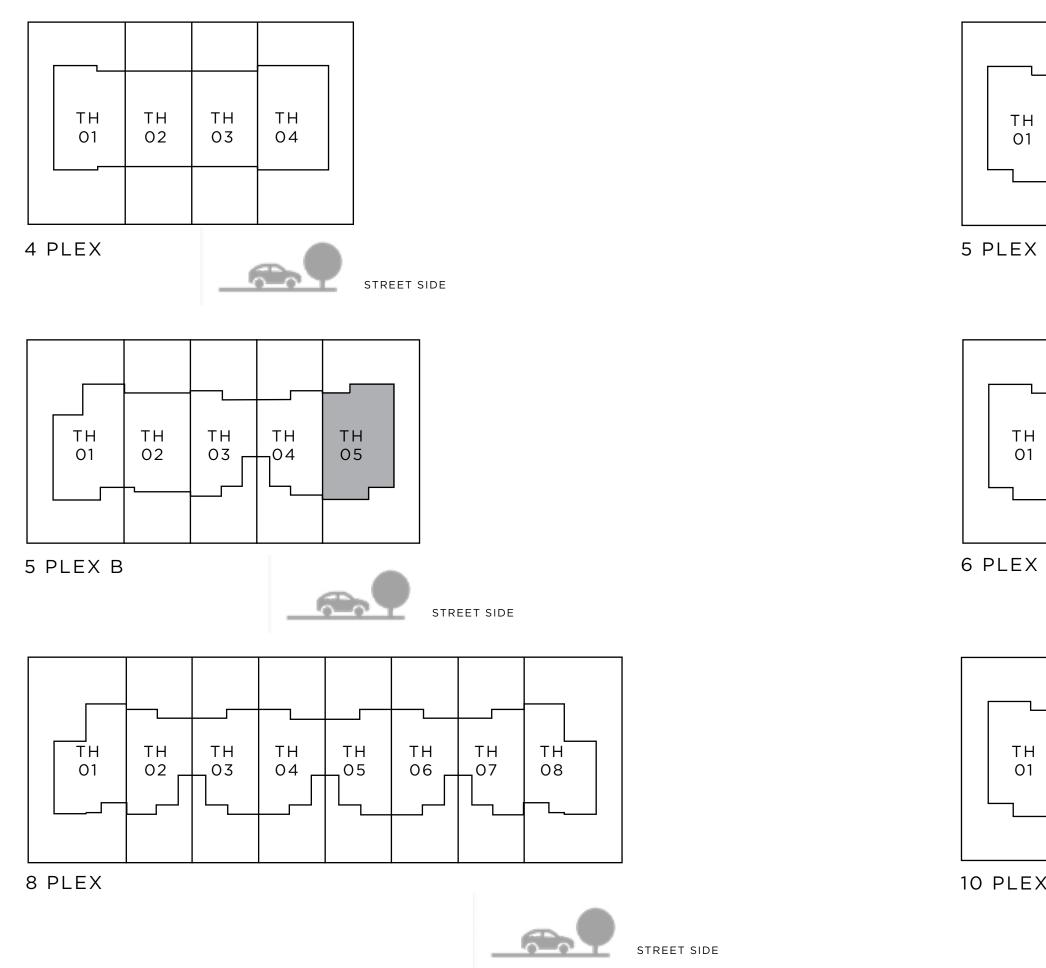




A S T O N 4 BEDROOM I D

UNIT	τοτα	
5 PLEX B - TH 05	2168.61 SQFT	
10 PLEX - TH 10	2186.26 SQFT	







FLOORPLAN1. All dimensions are approximate only. 3. Information is subject to change without notice, at developer's absolute discretion. 4. Actual are a may vary from the state darea. 5. Drawings are approximate only. 3. Information is subject to change without notice, at developer's absolute discretion. 4. Actual area may vary from the state darea. 5. Drawings area provided is cretion. 4. Actual area may vary from the state darea. 5. Drawings area provided is cretion. 4. Actual area may vary from the state darea. 5. Drawings area provided is cretion. 4. Actual area may vary from the state darea. 5. Drawings area provided is cretion. 4. Actual area may vary from the state darea. 5. Drawings area provided is cretion. 4. Actual area may vary from the state darea. 5. Drawings area provided is cretion. 4. Actual area may vary from the state darea. 5. Drawings area provided is cretion. 4. Actual area may vary from the state darea. 5. Drawings area provided is cretion. 4. Actual area may vary from the state darea. 5. Drawings area provided is cretion. 4. Actual area may vary from the state darea. 5. Drawings area provided is cretion. 4. Actual area may vary from the state darea. 5. Drawings area provided is cretion. 4. Actual area may vary from the state darea. 5. Drawings area provided is cretion. 4. Actual area may vary from the state darea. 5. Drawings area provided is cretion. 4. Actual area may vary from the state darea. 5. Drawings area provided is cretion. 4. Actual area may vary from the state darea. 5. Drawings area provided is cretion. 4. Actual area may vary from the state darea. 5. Drawings area provided is cretion. 4. Actual area may vary from the state darea. 5. Drawings area provided is cretion. 4. Actual area may vary from the state darea. 5. Drawings area provided is cretion. 4. Actual area may vary from the state darea. 5. Drawings area provided is cretion. 4. Actual area may vary from the state darea. 5. Drawings area provided is cretion. 4. Actual area may vary from the state darea. 5. Drawings ar not to scale. 6. All images used are for illustrative purposes only and do not represent the actual size, features, specifications, at it's absolute discretion, without any liability whatsoever.

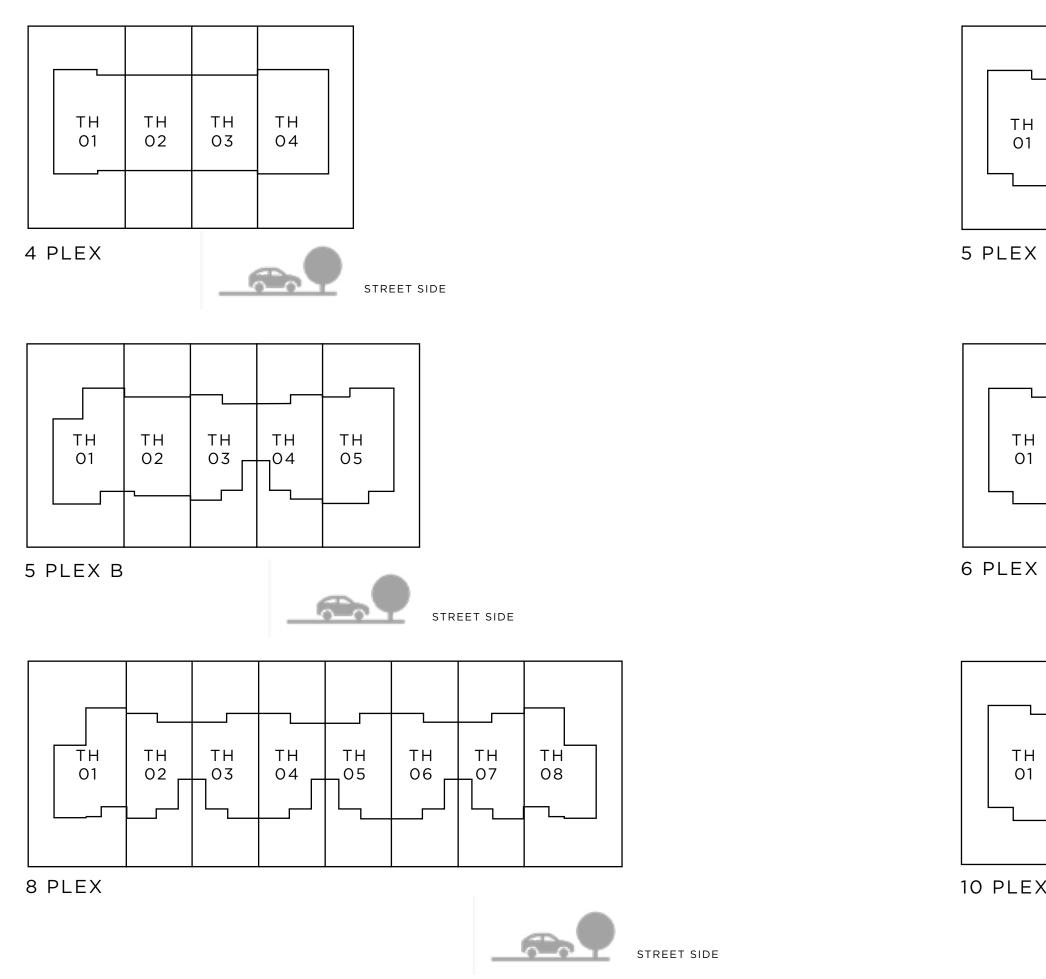





A S T O N 4 BEDROOM I E

UNIT	τοτα
6 PLEX - TH 06	2187.55 SQFT

KEY PLAN



FLOORPLAN1. All dimensions are approximate only. 3. Information is subject to change without notice, at developer's absolute discretion. 4. Actual are a may vary from the state darea. 5. Drawings are approximate only. 3. Information is subject to change without notice, at developer's absolute discretion. 4. Actual area may vary from the state darea. 5. Drawings area provided is cretion. 4. Actual area may vary from the state darea. 5. Drawings area provided is cretion. 4. Actual area may vary from the state darea. 5. Drawings area provided is cretion. 4. Actual area may vary from the state darea. 5. Drawings area provided is cretion. 4. Actual area may vary from the state darea. 5. Drawings area provided is cretion. 4. Actual area may vary from the state darea. 5. Drawings area provided is cretion. 4. Actual area may vary from the state darea. 5. Drawings area provided is cretion. 4. Actual area may vary from the state darea. 5. Drawings area provided is cretion. 4. Actual area may vary from the state darea. 5. Drawings area provided is cretion. 4. Actual area may vary from the state darea. 5. Drawings area provided is cretion. 4. Actual area may vary from the state darea. 5. Drawings area provided is cretion. 4. Actual area may vary from the state darea. 5. Drawings area provided is cretion. 4. Actual area may vary from the state darea. 5. Drawings area provided is cretion. 4. Actual area may vary from the state darea. 5. Drawings area provided is cretion. 4. Actual area may vary from the state darea. 5. Drawings area provided is cretion. 4. Actual area may vary from the state darea. 5. Drawings area provided is cretion. 4. Actual area may vary from the state darea. 5. Drawings area provided is cretion. 4. Actual area may vary from the state darea. 5. Drawings area provided is cretion. 4. Actual area may vary from the state darea. 5. Drawings area provided is cretion. 4. Actual area may vary from the state darea. 5. Drawings area provided is cretion. 4. Actual area may vary from the state darea. 5. Drawings ar not to scale. 6. All images used are for illustrative purposes only and do not represent the actual size, features, specifications, at it's absolute discretion, without any liability whatsoever.





haushaus

For more information or to book a viewing tour get in touch with our Off Plan & Investment team today:

+971 4 302 5800 info@hausandhaus.com

www.hausandhaus.com

'Agency of the Year 2020 Dubai' – Voted by Dobayut and dubizzle