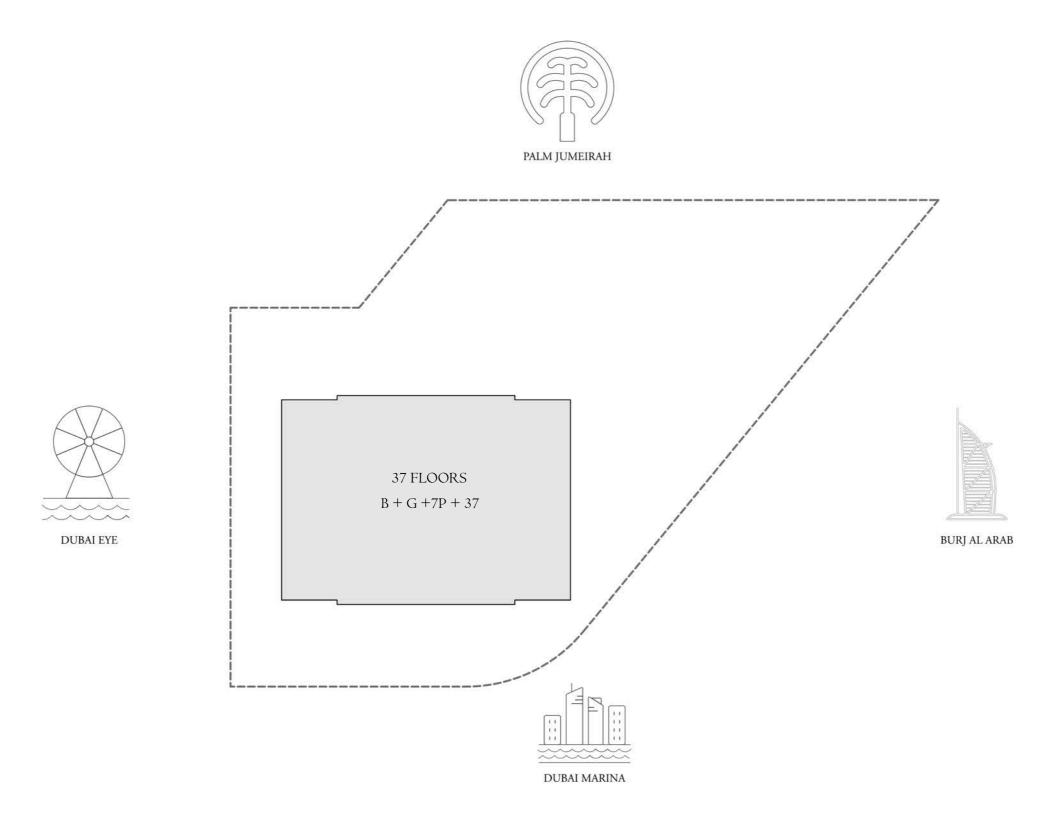
BY ADDRESS

FLOOR PLANS

EMAAR

BY ADDRESS



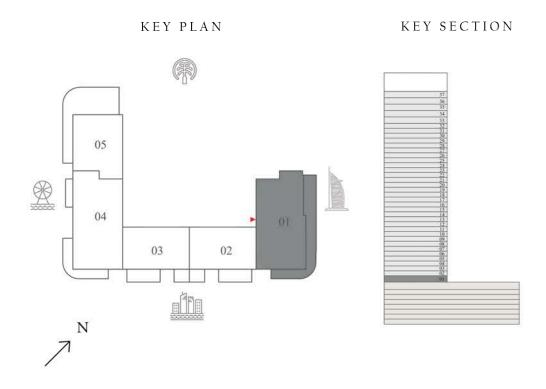


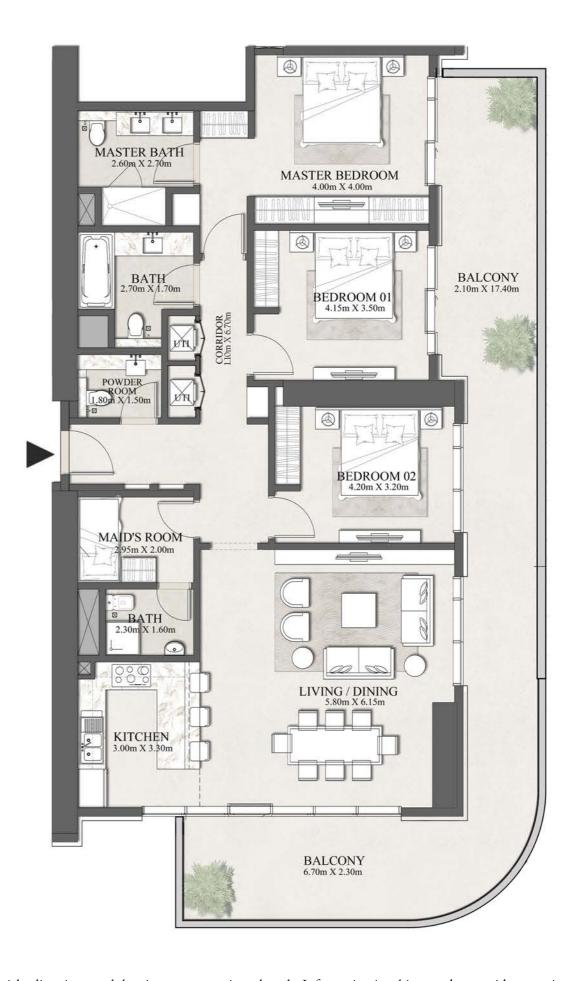


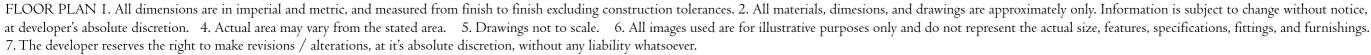
BY ADDRESS

3 BEDROOM-TYPE 1

| SUITE AREA | 1,642.47 SQ. FT. | 152.59 SQ .M. |
|--------------|------------------|---------------|
| BALCONY AREA | 581.14 SQ. FT. | 53.99 SQ .M. |
| TOTAL AREA | 2,223.61 SQ. FT. | 206.58 SQ .M. |





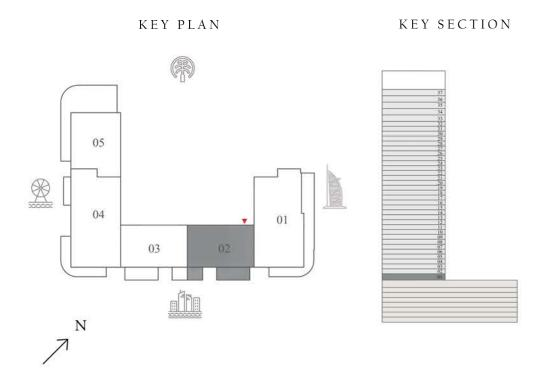


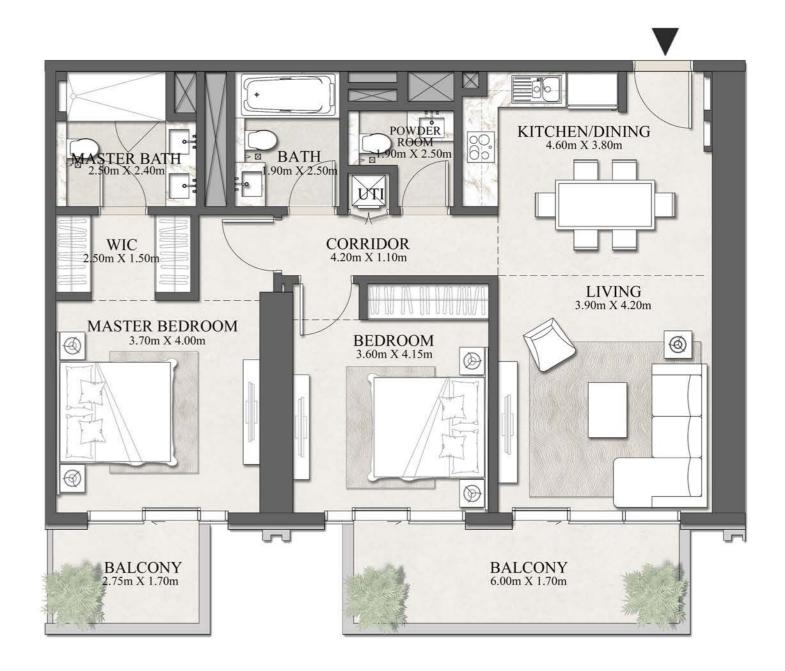


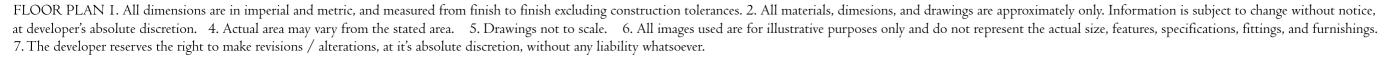
BY ADDRESS

2 BEDROOM-TYPE 1

| SUITE AREA | 1,054.65 SQ. FT. | 97.98 SQ .M. |
|--------------|------------------|---------------|
| BALCONY AREA | 178.79 SQ. FT. | 16.61 SQ .M. |
| TOTAL AREA | 1,233.44 SQ. FT. | 114.59 SQ .M. |





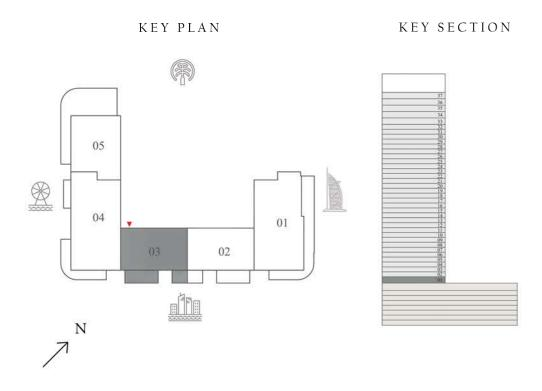


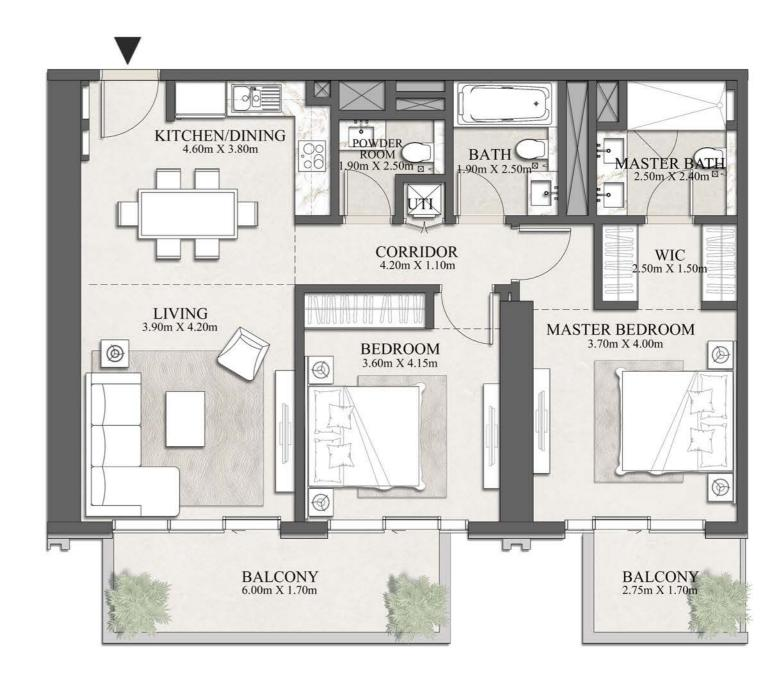


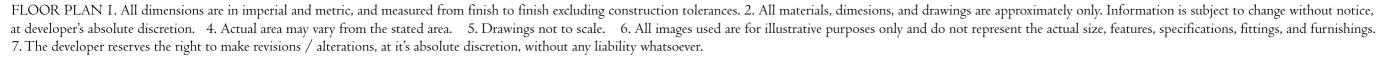
BY ADDRESS

2 BEDROOM-TYPE 1M

| SUITE AREA | 1,070.69 SQ. FT. | 99.47 SQ .M. |
|--------------|------------------|---------------|
| BALCONY AREA | 178.79 SQ. FT. | 16.61 SQ .M. |
| TOTAL AREA | 1,249.47 SQ. FT. | 116.08 SQ .M. |





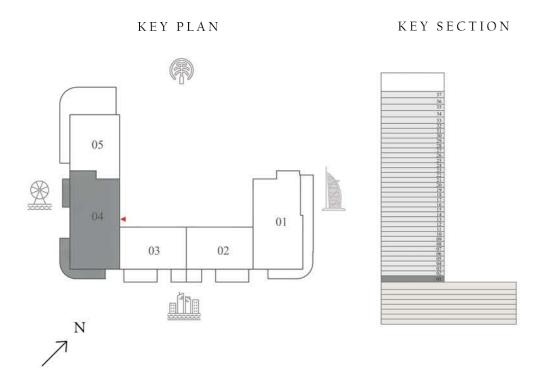




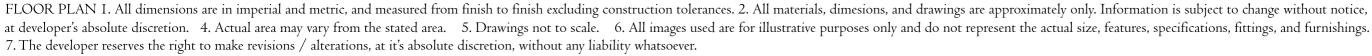
BY ADDRESS

3 BEDROOM-TYPE 2

| SUITE AREA | 1,634.50 SQ. FT. | 151.85 SQ.M. |
|--------------|------------------|---------------|
| BALCONY AREA | 415.16 SQ. FT. | 38.57 SQ .M. |
| TOTAL AREA | 2,049.66 SQ. FT. | 190.42 SQ .M. |





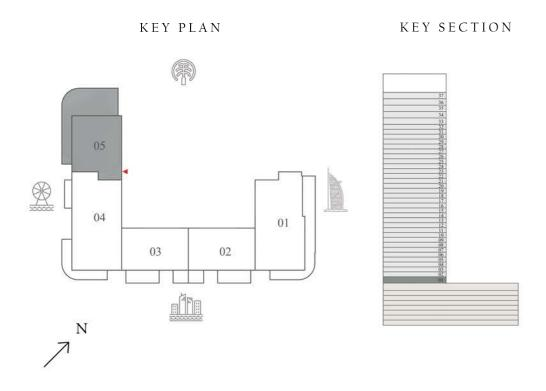


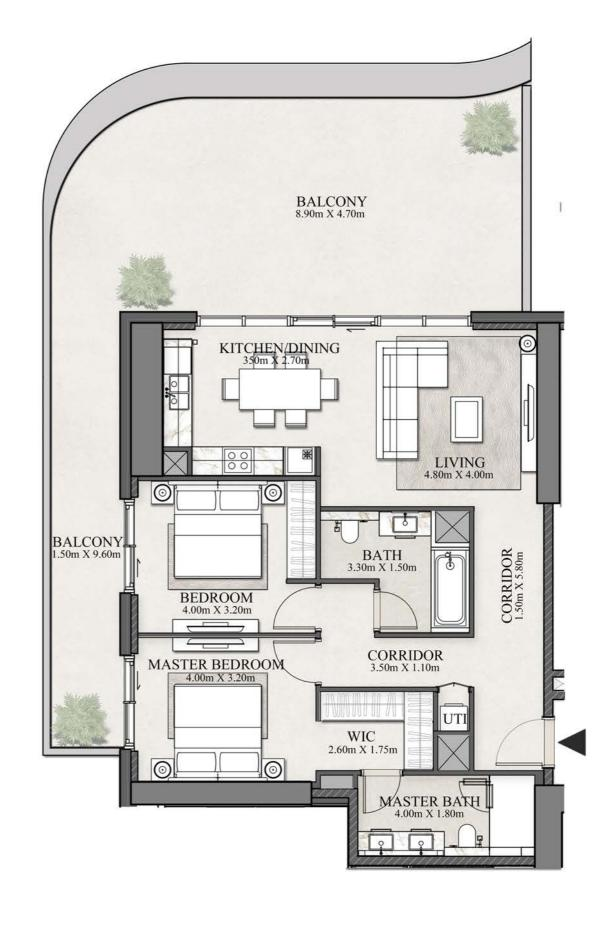


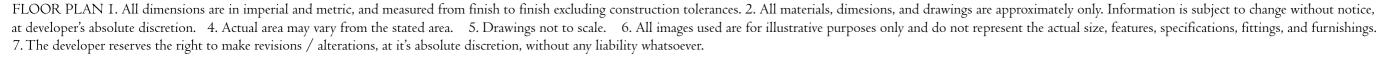
BY ADDRESS

2 BEDROOM-TYPE 2

| SUITE AREA | 1,084.14 SQ. FT. | 100.72 SQ .M. |
|--------------|------------------|---------------|
| BALCONY AREA | 724.63 SQ. FT. | 67.32 SQ .M. |
| TOTAL AREA | 1,808.77 SQ. FT. | 168.04 SQ .M. |







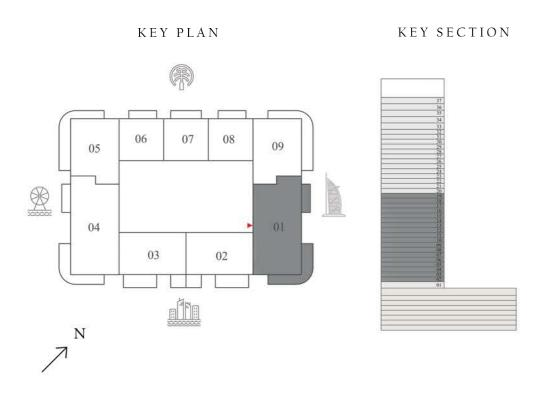


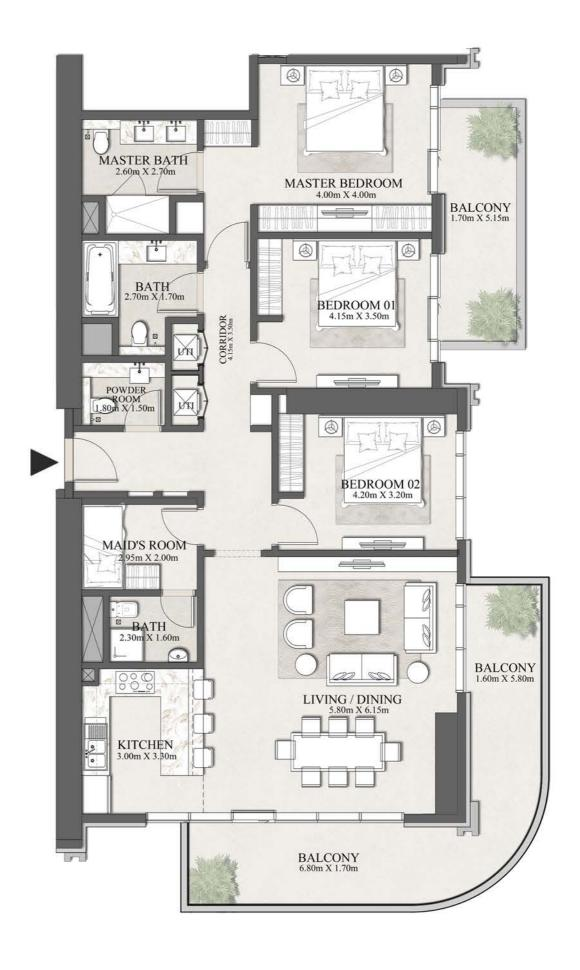
BY ADDRESS

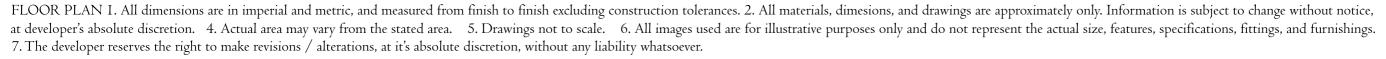
3 BEDROOM-TYPE 2M

LEVEL 2-19

| SUITE AREA | 1,634.50 SQ. FT. | 151.85 SQ .M. |
|--------------|------------------|---------------|
| BALCONY AREA | 361.67 SQ. FT. | 33.60 SQ .M. |
| TOTAL AREA | 1.996.17 SO. FT. | 185.45 SO .M. |







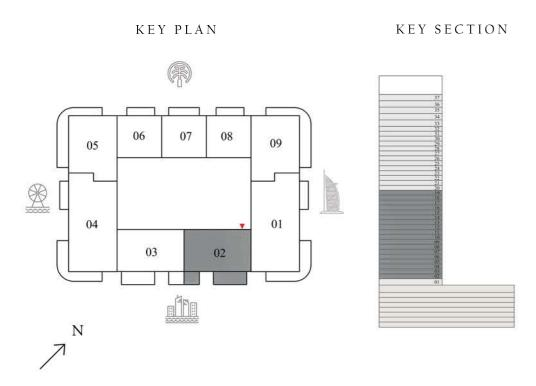


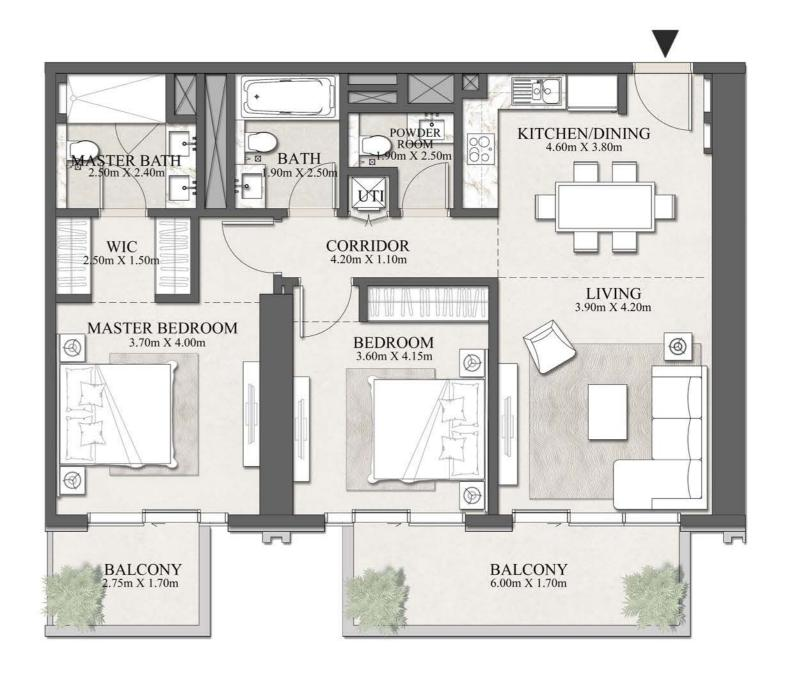
BY ADDRESS

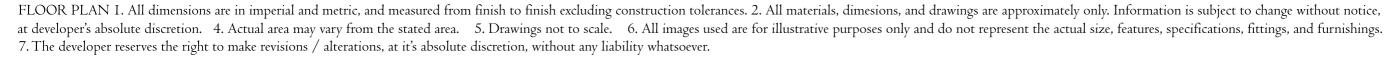
2 BEDROOM-TYPE 1

LEVEL 2-19

| SUITE AREA | 1,054.65 SQ. FT. | 97.98 SQ .M. |
|--------------|------------------|---------------|
| BALCONY AREA | 178.79 SQ. FT. | 16.61 SQ .M. |
| TOTAL AREA | 1.233.44 SO. FT. | 114.59 SO .M. |







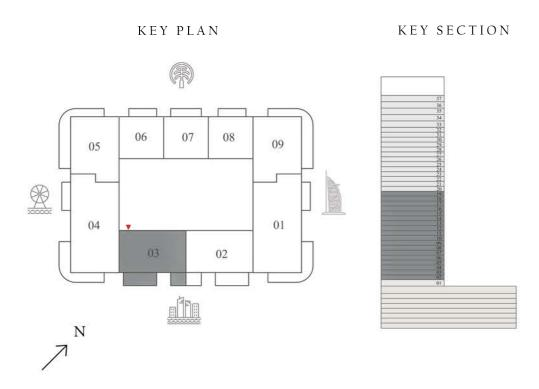


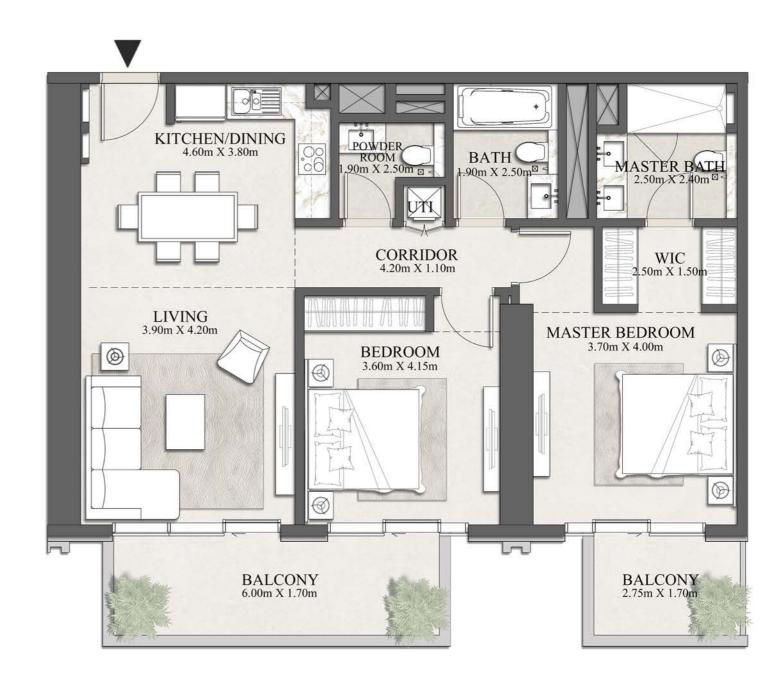
BY ADDRESS

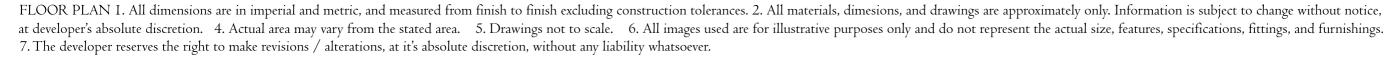
2 BEDROOM-TYPE 1M

LEVEL 2-19

| SUITE AREA | 1,070.69 SQ. FT. | 99.47 SQ .M. |
|--------------|------------------|--------------|
| BALCONY AREA | 178.79 SQ. FT. | 16.61 SQ .M. |
| TOTAL AREA | 1.249.47 SO. FT. | 116.08 SO.M. |







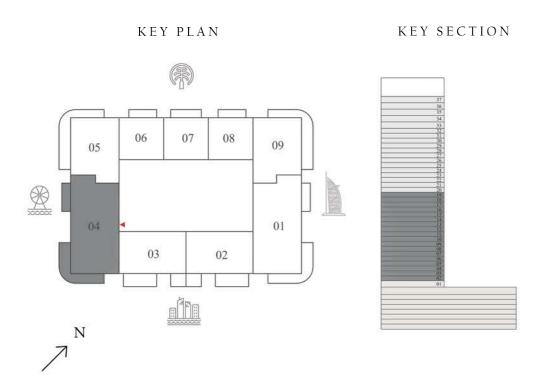


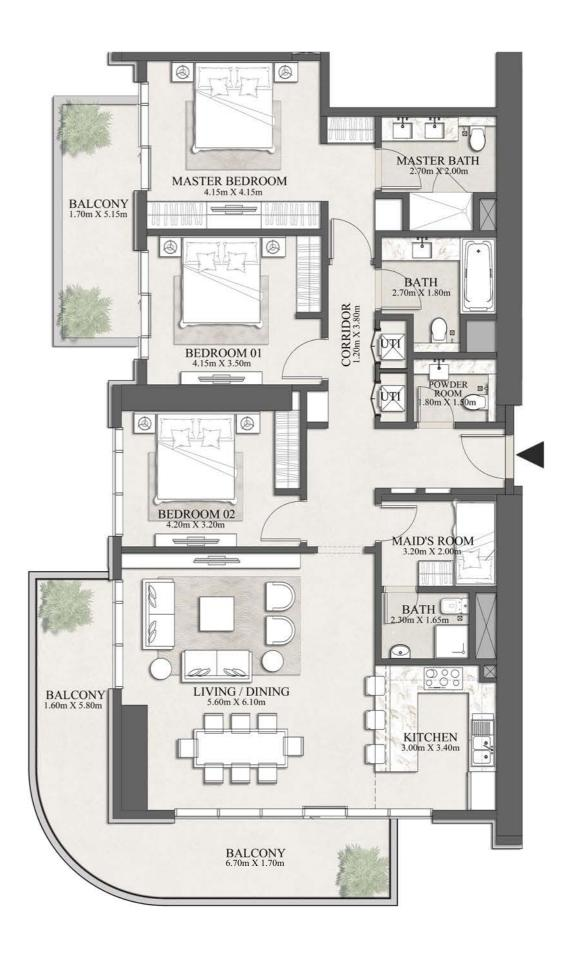
BY ADDRESS

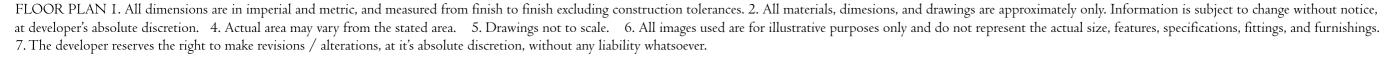
3 BEDROOM-TYPE 2

LEVEL 2-19

| SUITE AREA | 1,634.50 SQ. FT. | 151.85 SQ .M. |
|--------------|------------------|---------------|
| BALCONY AREA | 361.67 SQ. FT. | 33.60 SQ .M. |
| TOTAL AREA | 1.996.17 SO. FT. | 185.45 SO .M. |







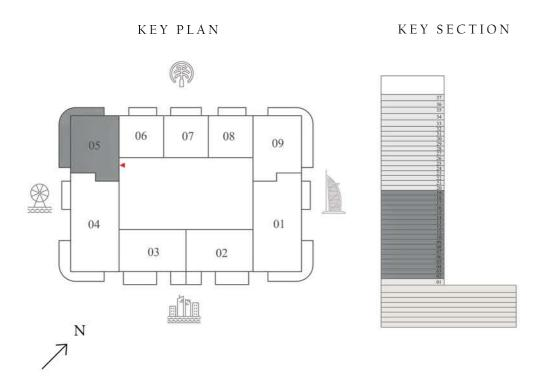


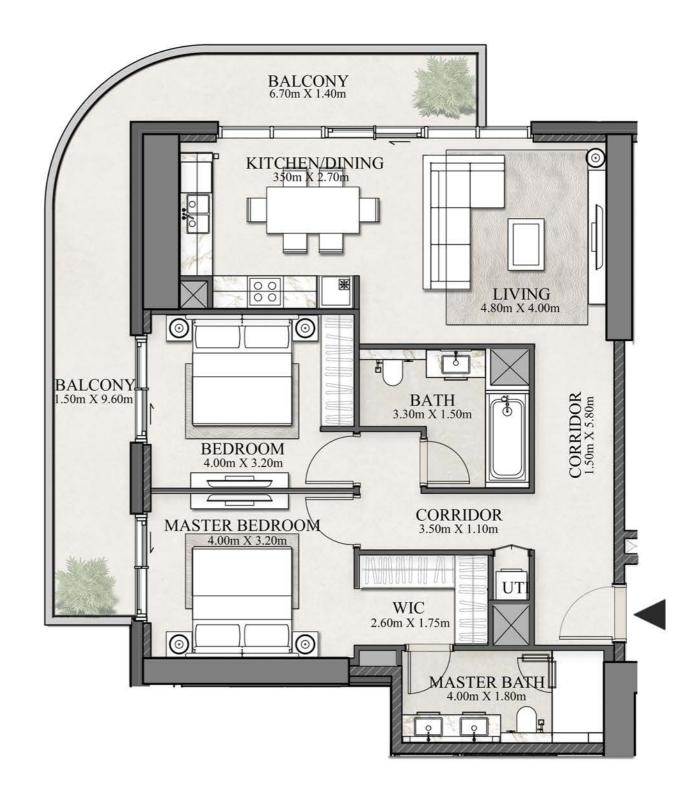
BY ADDRESS

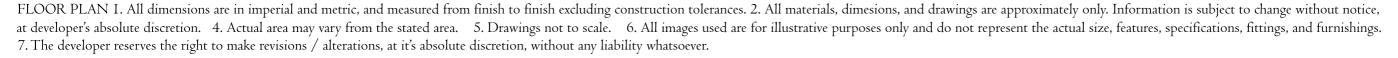
2 BEDROOM-TYPE 3

LEVEL 2-19

| SUITE AREA | 1,076.07 SQ. FT. | 99.97 SQ .M. |
|--------------|------------------|---------------|
| BALCONY AREA | 307.52 SQ. FT. | 28.57 SQ .M. |
| TOTAL AREA | 1.383.59 SO. FT. | 128.54 SO .M. |









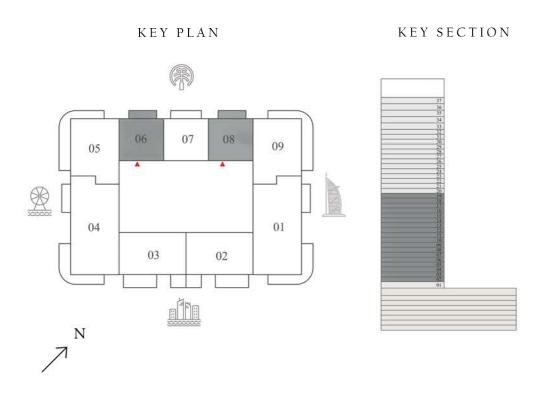
BY ADDRESS

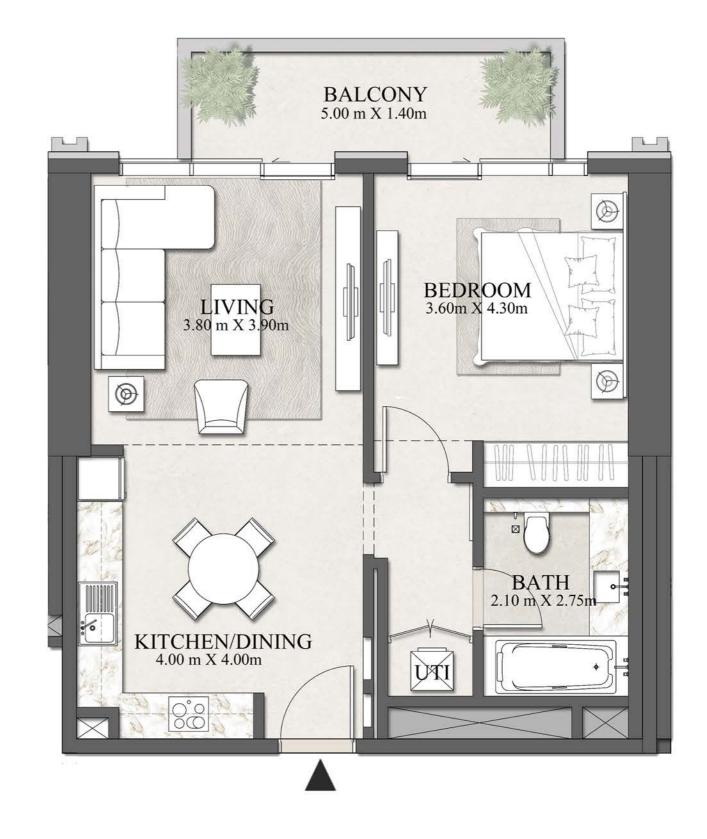
1 BEDROOM-TYPE 1

LEVEL 2-19

UNIT 06 & 08

| SUITE AREA | 702.78 SQ. FT. | 65.29 SQ .M. |
|--------------|----------------|--------------|
| BALCONY AREA | 84.60 SQ. FT. | 7.86 SQ .M. |
| TOTAL AREA | 787.38 SO. FT. | 73.15 SO .M. |





FLOOR PLAN I. All dimensions are in imperial and metric, and measured from finish to finish excluding construction tolerances. 2. All materials, dimesions, and drawings are approximately only. Information is subject to change without notice, at developer's absolute discretion. 4. Actual area may vary from the stated area. 5. Drawings not to scale. 6. All images used are for illustrative purposes only and do not represent the actual size, features, specifications, fittings, and furnishings. 7. The developer reserves the right to make revisions / alterations, at it's absolute discretion, without any liability whatsoever.

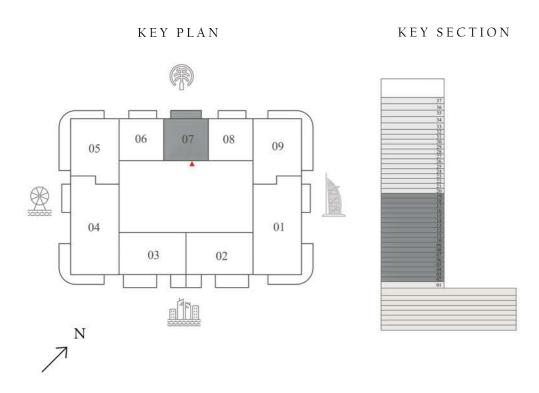


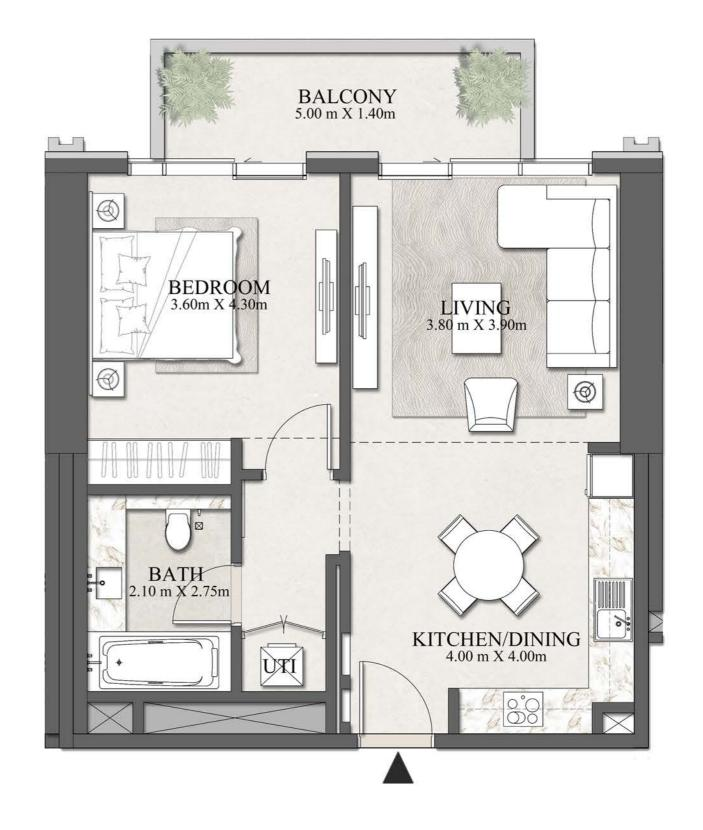
BY ADDRESS

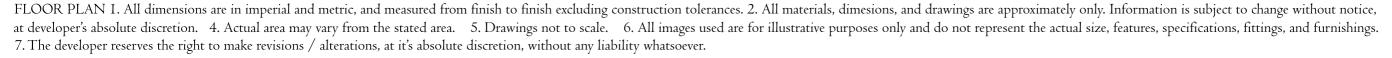
1 BEDROOM-TYPE 1M

LEVEL 2-19

| SUITE AREA | 701.81 SQ. FT. | 65.20 SQ .M. |
|--------------|----------------|--------------|
| BALCONY AREA | 93.54 SQ. FT. | 8.69 SQ .M. |
| TOTAL AREA | 795.35 SQ. FT. | 73.89 SQ.M. |







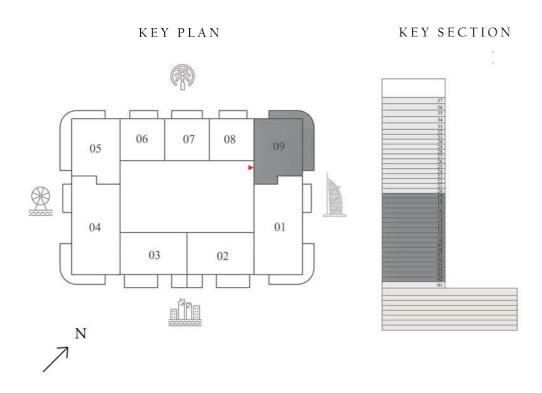


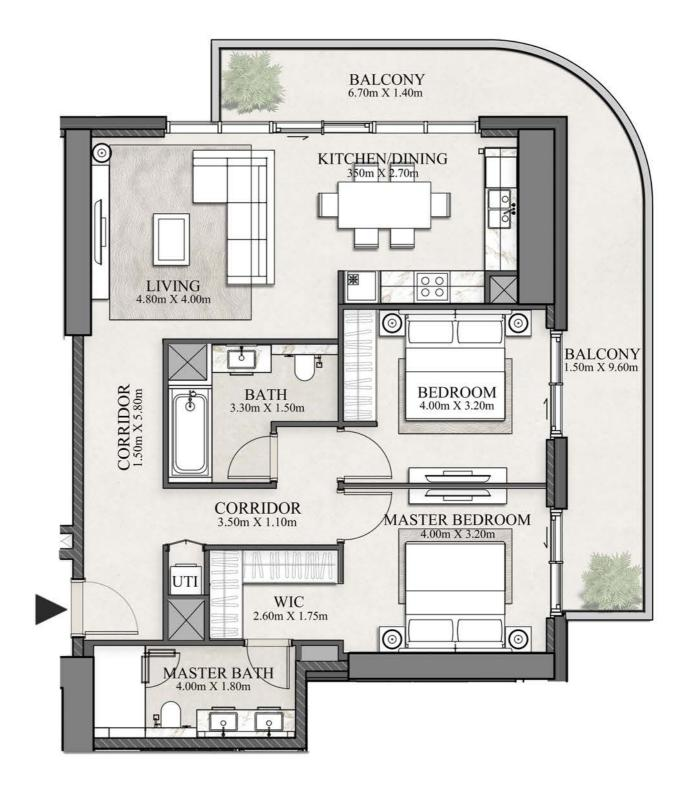
BY ADDRESS

2 BEDROOM-TYPE 3M

LEVEL 2-19

| SUITE AREA | 1,076.07 SQ. FT. | 99.97 SQ .M. |
|--------------|------------------|---------------|
| BALCONY AREA | 307.52 SQ. FT. | 28.57 SQ .M. |
| TOTAL AREA | 1.383.59 SO. FT. | 128.54 SO .M. |





FLOOR PLAN I. All dimensions are in imperial and metric, and measured from finish to finish excluding construction tolerances. 2. All materials, dimesions, and drawings are approximately only. Information is subject to change without notice, at developer's absolute discretion. 4. Actual area may vary from the stated area. 5. Drawings not to scale. 6. All images used are for illustrative purposes only and do not represent the actual size, features, specifications, fittings, and furnishings. 7. The developer reserves the right to make revisions / alterations, at it's absolute discretion, without any liability whatsoever.

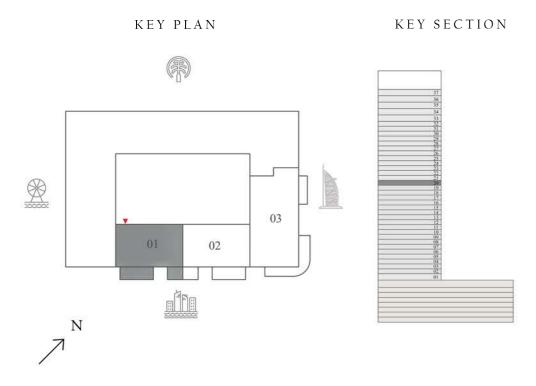


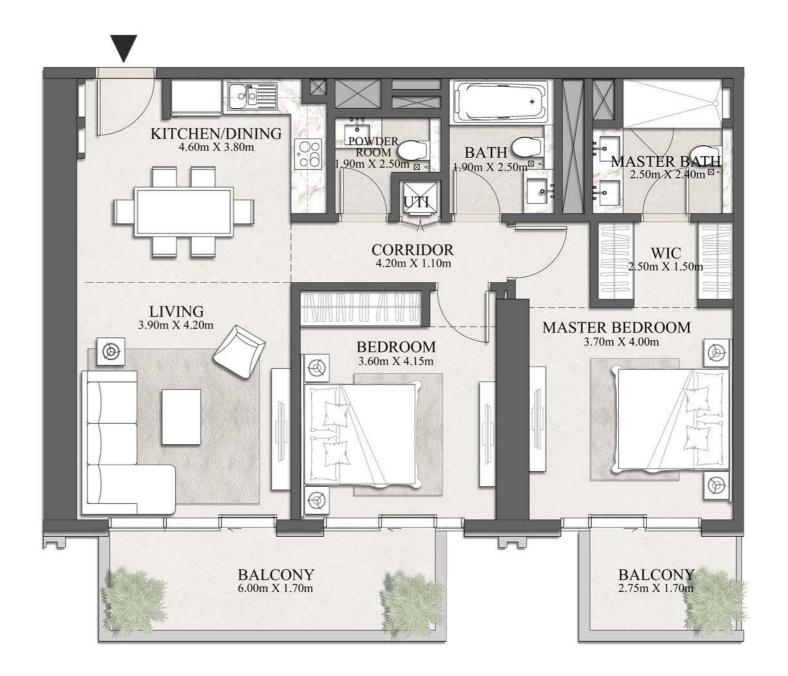
BY ADDRESS

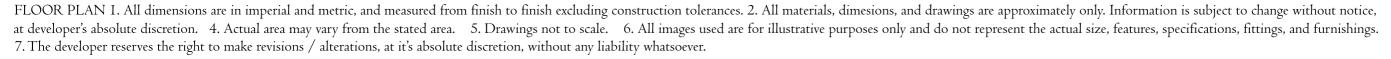
2 BEDROOM-TYPE 1M

LEVEL 20

| _ | SUITE AREA | 1,070.69 SQ. FT. | 99.47 SQ .M. |
|---|--------------|------------------|---------------|
| | BALCONY AREA | 178.79 SQ. FT. | 16.61 SQ .M. |
| _ | TOTAL AREA | 1.249.47 SO. FT. | 116.08 SO .M. |







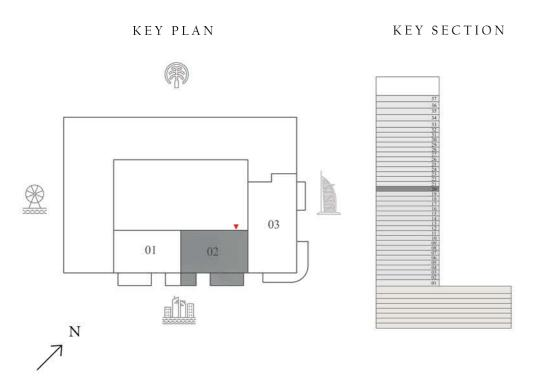


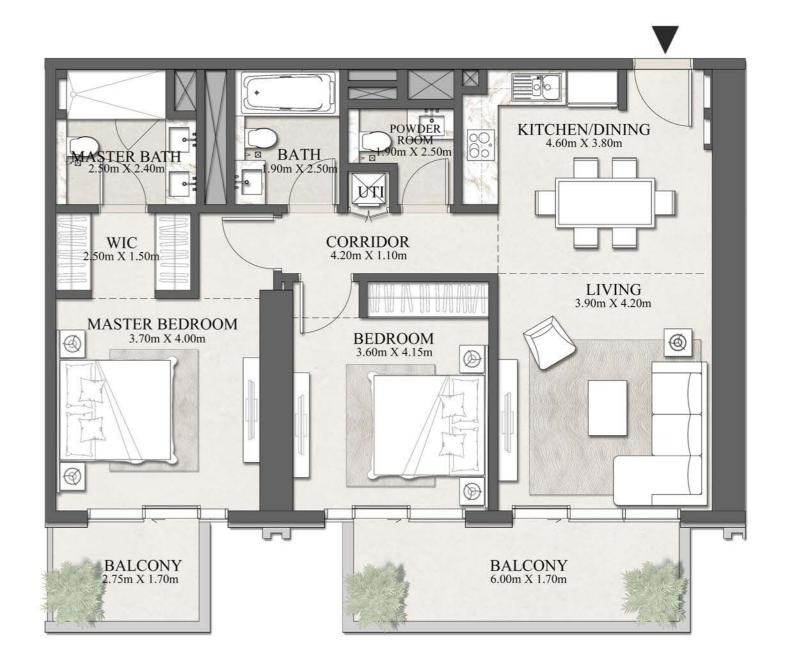
BY ADDRESS

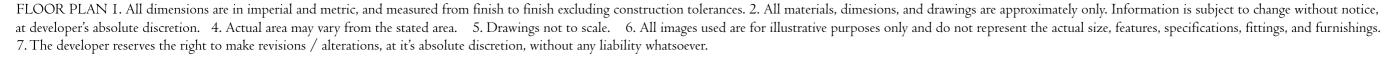
2 BEDROOM-TYPE 1

LEVEL 20

| SUITE AREA | 1,054.65 SQ. FT. | 97.98 SQ .M. |
|--------------|------------------|---------------|
| BALCONY AREA | 178.79 SQ. FT. | 16.61 SQ .M. |
| TOTAL AREA | 1,233.44 SQ. FT. | 114.59 SQ .M. |







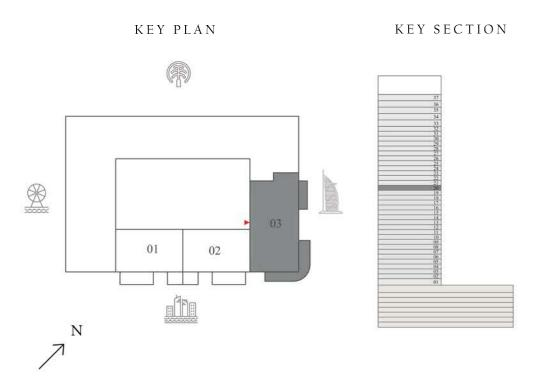


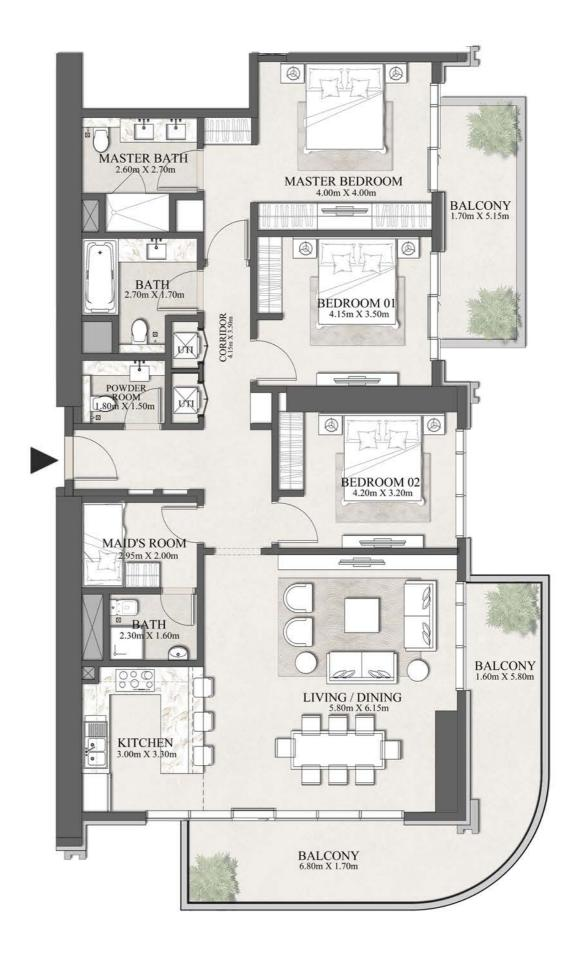
BY ADDRESS

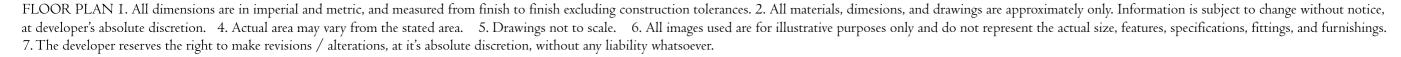
3 BEDROOM-TYPE 2M

LEVEL 20 UNIT 03

| SUITE AREA | 1,635.79 SQ. FT. | 151.97 SQ .M. |
|--------------|------------------|---------------|
| BALCONY AREA | 360.38 SQ. FT. | 33.48 SQ .M. |
| TOTAL AREA | 1,996.17 SQ. FT. | 185.45 SQ .M. |







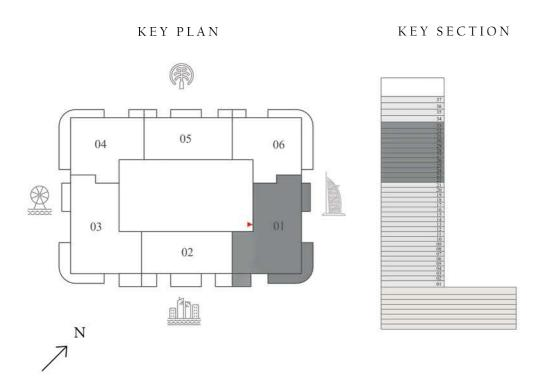


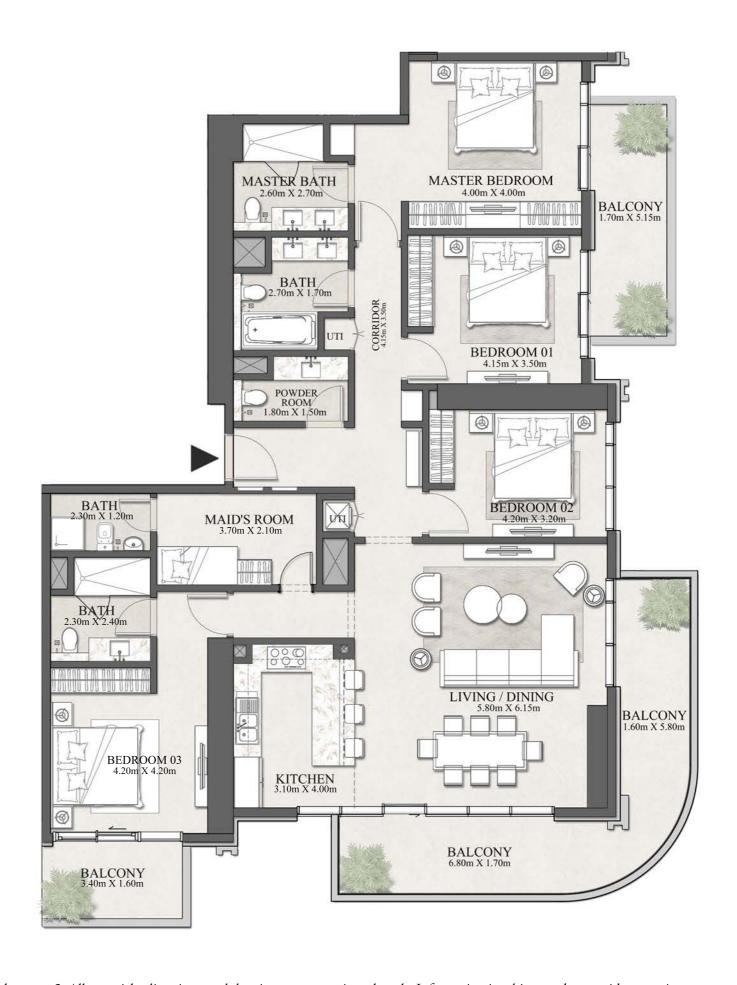
BY ADDRESS

4 BEDROOM-TYPE 1

LEVEL 22-33

| SUITE AREA | 1,989.71 SQ. FT. | 184.85 SQ .M. |
|--------------|------------------|---------------|
| BALCONY AREA | 430.88 SQ. FT. | 40.03 SQ .M. |
| TOTAL AREA | 2.420.59 SO. FT. | 224.88 SO.M. |





FLOOR PLAN I. All dimensions are in imperial and metric, and measured from finish to finish excluding construction tolerances. 2. All materials, dimesions, and drawings are approximately only. Information is subject to change without notice, at developer's absolute discretion. 4. Actual area may vary from the stated area. 5. Drawings not to scale. 6. All images used are for illustrative purposes only and do not represent the actual size, features, specifications, fittings, and furnishings. 7. The developer reserves the right to make revisions / alterations, at it's absolute discretion, without any liability whatsoever.

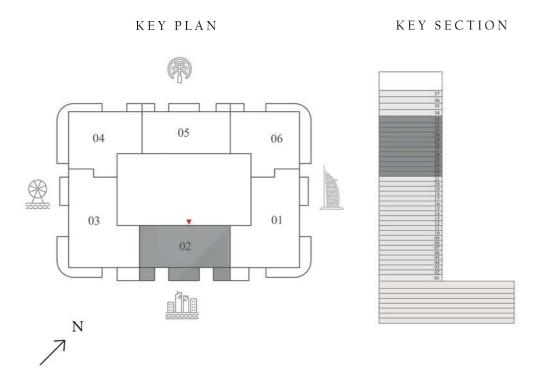


BY ADDRESS

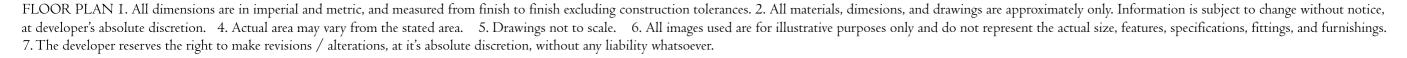
3 BEDROOM-TYPE 3

LEVEL 22-33

| _ | SUITE AREA | 1,405.98 SQ. FT. | 130.62 SQ .M. |
|---|--------------|------------------|---------------|
| | BALCONY AREA | 216.35 SQ. FT. | 20.10 SQ .M. |
| | TOTAL AREA | 1.622.34 SO. FT. | 150.72 SO M |







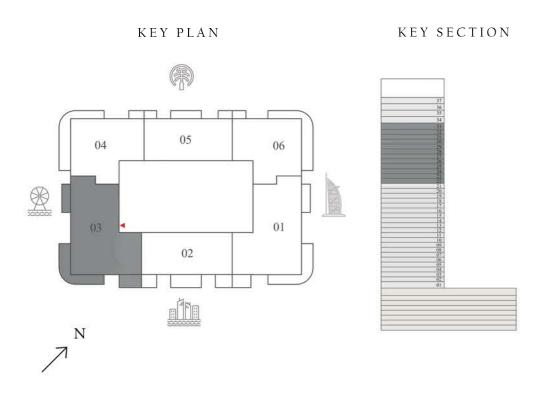


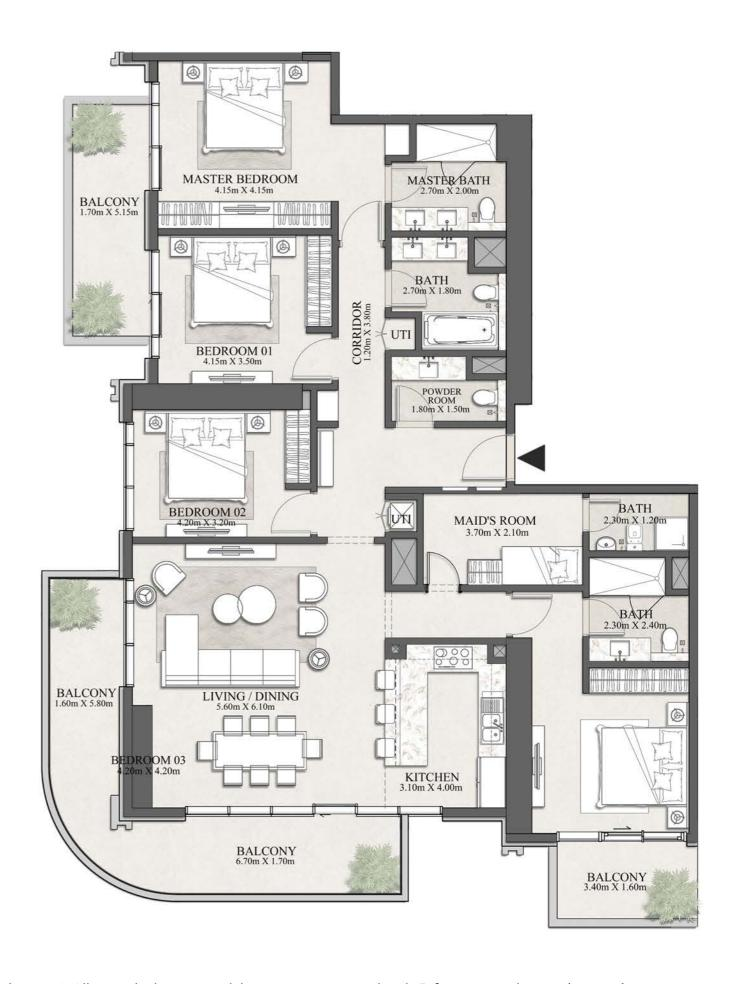
BY ADDRESS

4 BEDROOM-TYPE 1M

LEVEL 22-33

| SUITE AREA | 1,989.60 SQ. FT. | 184.84 SQ.M. |
|--------------|------------------|--------------|
| BALCONY AREA | 430.77 SQ. FT. | 40.02 SQ .M. |
| TOTAL ARFA | 2.420.37 SO. FT. | 224.86 SO.M. |





FLOOR PLAN I. All dimensions are in imperial and metric, and measured from finish to finish excluding construction tolerances. 2. All materials, dimesions, and drawings are approximately only. Information is subject to change without notice, at developer's absolute discretion. 4. Actual area may vary from the stated area. 5. Drawings not to scale. 6. All images used are for illustrative purposes only and do not represent the actual size, features, specifications, fittings, and furnishings. 7. The developer reserves the right to make revisions / alterations, at it's absolute discretion, without any liability whatsoever.

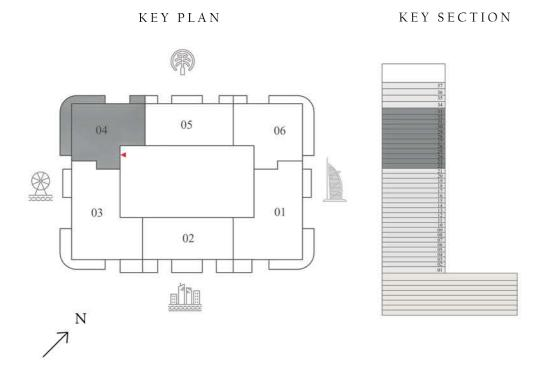


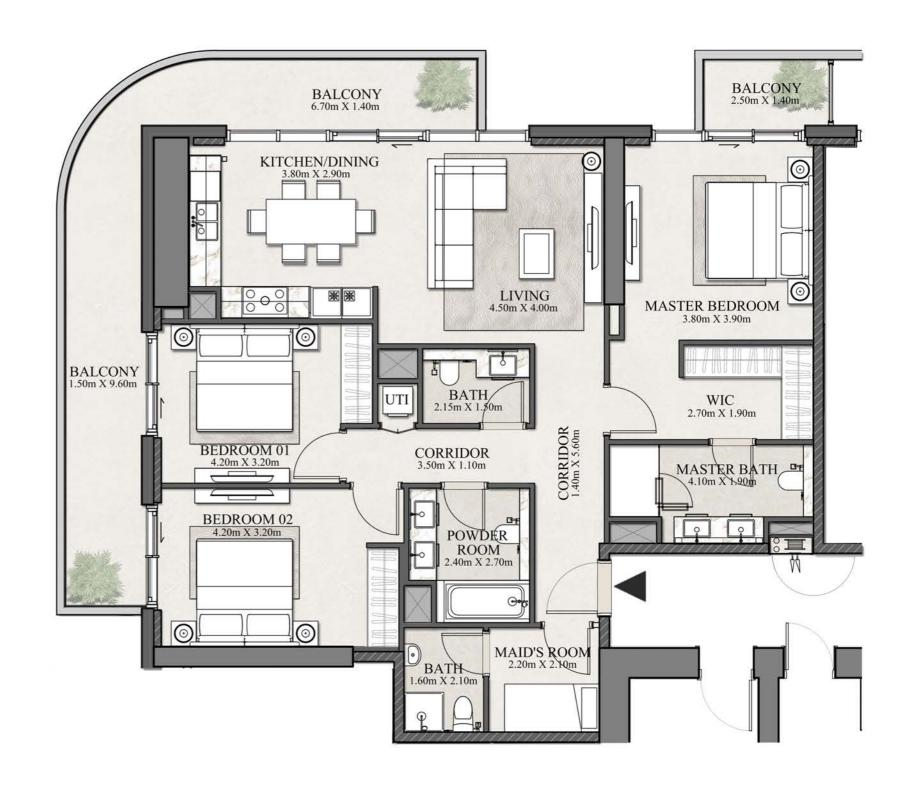
BY ADDRESS

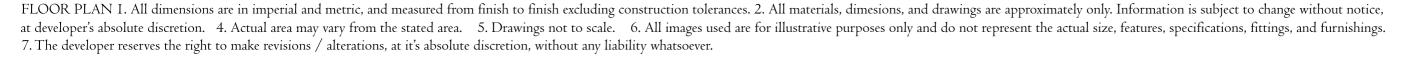
3 BEDROOM-TYPE 4

LEVEL 22-33

| SUITE AREA | 1,430.31 SQ. FT. | 132.88 SQ.M. |
|--------------|------------------|---------------|
| BALCONY AREA | 351.33 SQ. FT. | 32.64 SQ .M. |
| TOTAL AREA | 1,781.64 SQ. FT. | 165.52 SQ .M. |







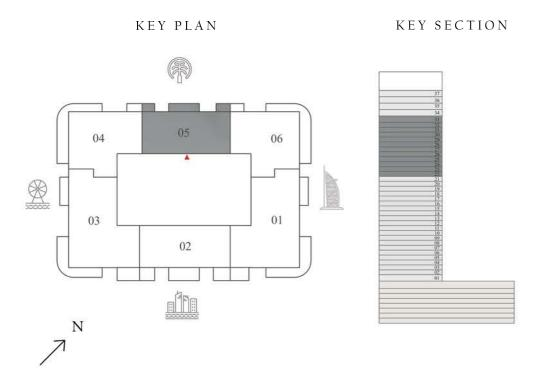


BY ADDRESS

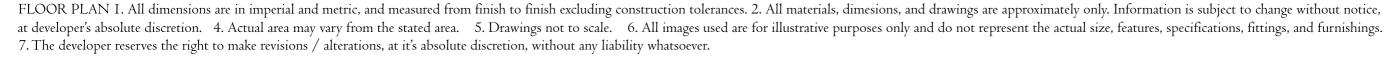
3 BEDROOM-TYPE 3M

LEVEL 22-33

| SUITE AREA | 1,413.62 SQ. FT. | 131.33 SQ .M. |
|--------------|------------------|---------------|
| BALCONY AREA | 181.69 SQ. FT. | 16.88 SQ .M. |
| TOTAL AREA | 1,595.32 SO. FT. | 148.21 SO .M. |







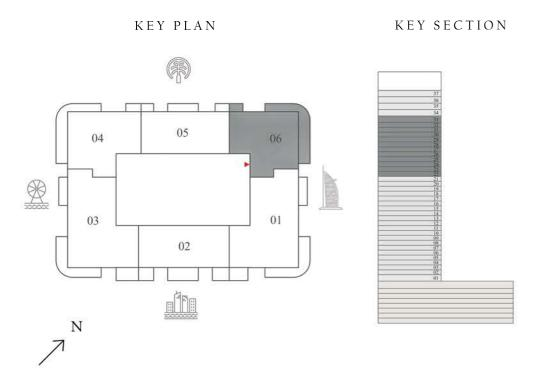


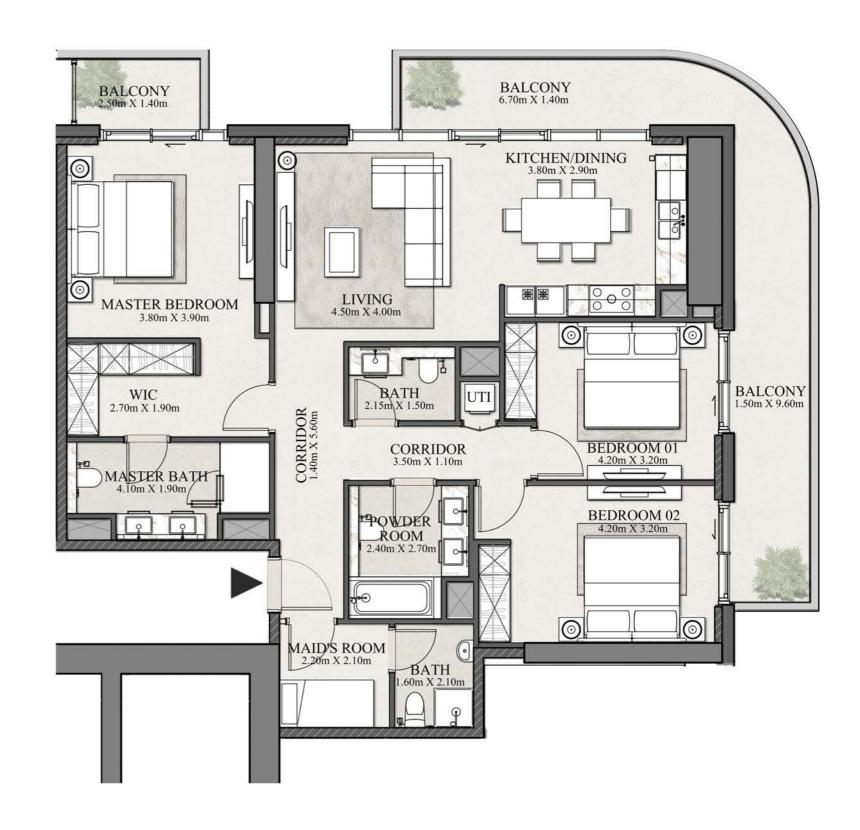
BY ADDRESS

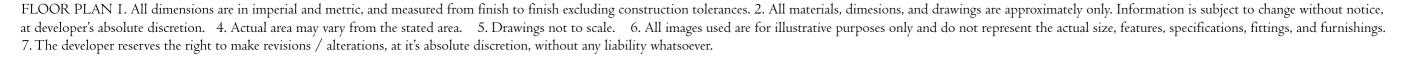
3 BEDROOM-TYPE 4M

LEVEL 22-33

| SUITE AREA | 1,429.34 SQ. FT. | 132.79 SQ .M. |
|--------------|------------------|---------------|
| BALCONY AREA | 351.33 SQ. FT. | 32.64 SQ .M. |
| TOTAL AREA | 1,780.67 SQ. FT. | 165.43 SQ .M. |









BY ADDRESS

4 BEDROOM-PENTHOUSE TYPE 1

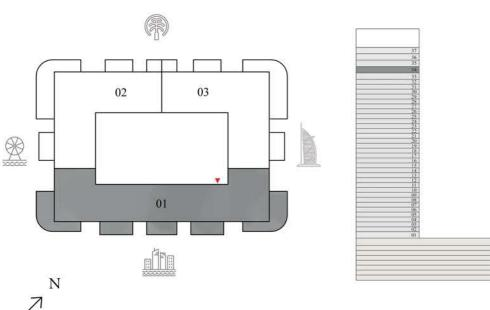
LEVEL 34

UNIT 01

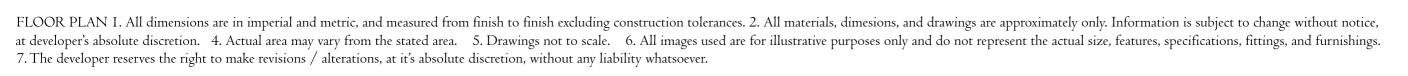
KEY SECTION

| SUITE AREA | 3,734.54 SQ. FT. | 346.95 SQ .M. |
|--------------|------------------|---------------|
| BALCONY AREA | 1,033.87 SQ. FT. | 96.05 SQ .M. |
| TOTAL AREA | 4,768.41 SQ. FT. | 443.00 SQ .M. |





KEY PLAN



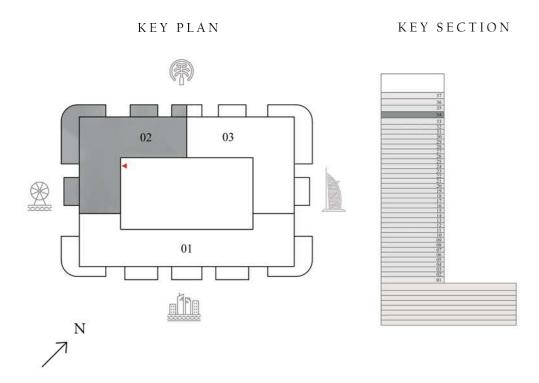


BY ADDRESS

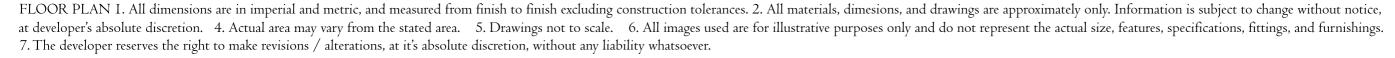
4 BEDROOM-PENTHOUSE TYPE 2

LEVEL 34 UNIT 02

| SUITE AREA | 2,517.79 SQ. FT. | 233.91 SQ .M. |
|--------------|------------------|---------------|
| BALCONY AREA | 765.96 SQ. FT. | 71.16 SQ .M. |
| TOTAL AREA | 3,283.75 SQ. FT. | 305.07 SQ .M. |







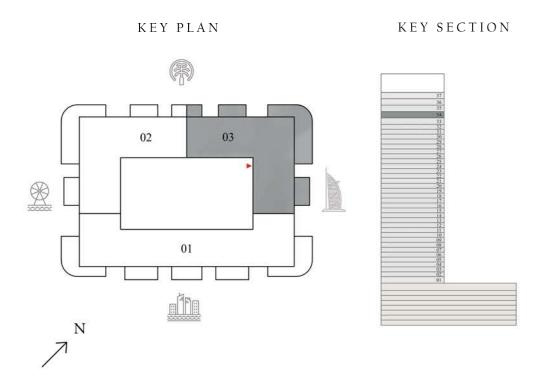


BY ADDRESS

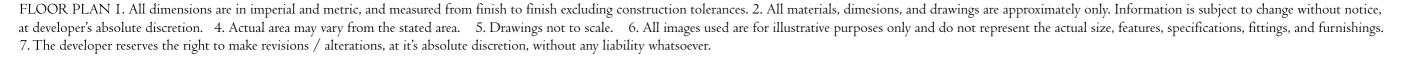
4 BEDROOM-PENTHOUSE TYPE 2M

LEVEL 34 UNIT 03

| SUITE AREA | 2,514.66 SQ. FT. | 233.62 SQ .M. |
|--------------|------------------|---------------|
| BALCONY AREA | 765.96 SQ. FT. | 71.16 SQ .M. |
| TOTAL AREA | 3,280.62 SQ. FT. | 304.78 SQ .M. |









BY ADDRESS

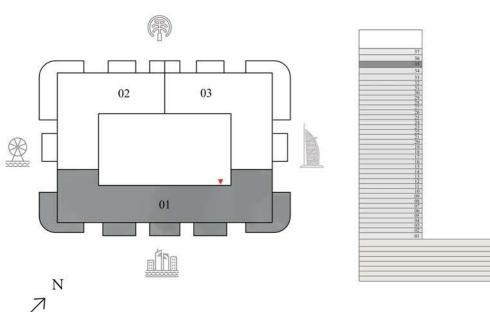
4 BEDROOM-PENTHOUSE TYPE 1

LEVEL 35 UNIT 01

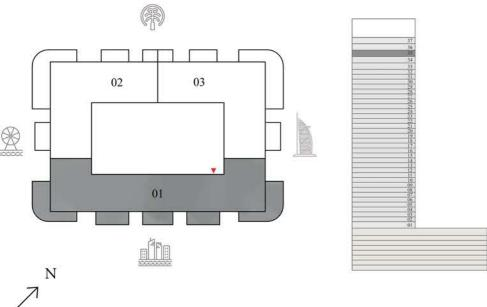
| SUITE AREA | 3,734.54 SQ. FT. | 346.95 SQ .M. |
|--------------|------------------|---------------|
| BALCONY AREA | 792.65 SQ. FT. | 73.64 SQ .M. |
| TOTAL AREA | 4,527.19 SQ. FT. | 420.59 SQ .M. |

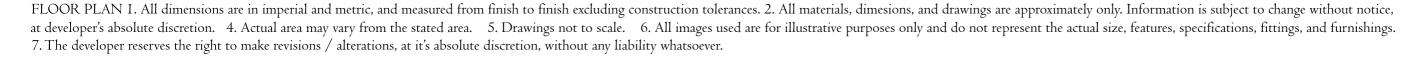
KEY SECTION





KEY PLAN





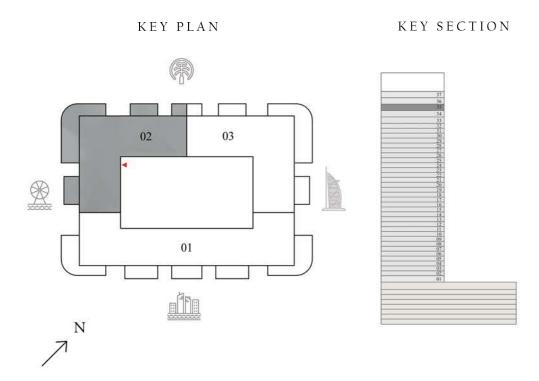


BY ADDRESS

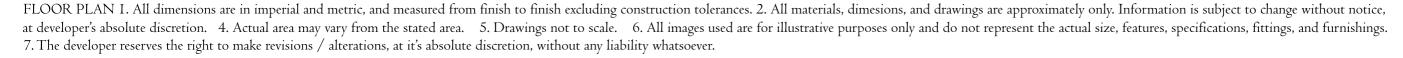
4 BEDROOM-PENTHOUSE TYPE 2

LEVEL 35 UNIT 02

| SUITE AREA | 2,517.79 SQ. FT. | 233.91 SQ .M. |
|--------------|------------------|---------------|
| BALCONY AREA | 532.49 SQ. FT. | 49.47 SQ .M. |
| TOTAL AREA | 3,050.28 SQ. FT. | 283.38 SQ .M. |







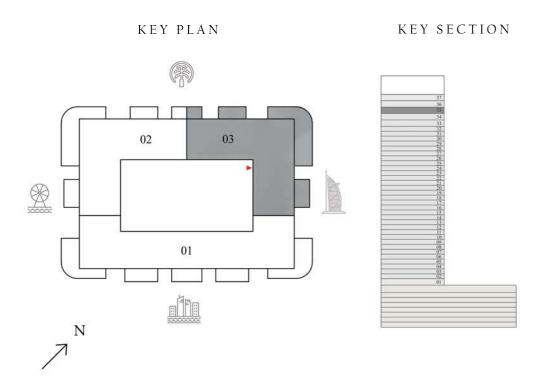


BY ADDRESS

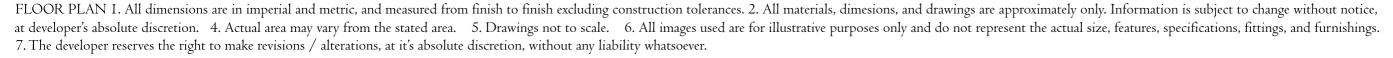
4 BEDROOM-PENTHOUSE TYPE 2M

LEVEL 35 UNIT 03

| SUITE AREA | 2,514.77 SQ. FT. | 233.63 SQ .M. |
|--------------|------------------|---------------|
| BALCONY AREA | 532.49 SQ. FT. | 49.47 SQ .M. |
| TOTAL AREA | 3,047.26 SQ. FT. | 283.10 SQ .M. |







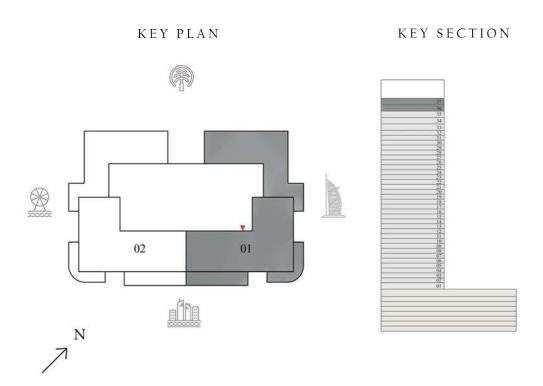


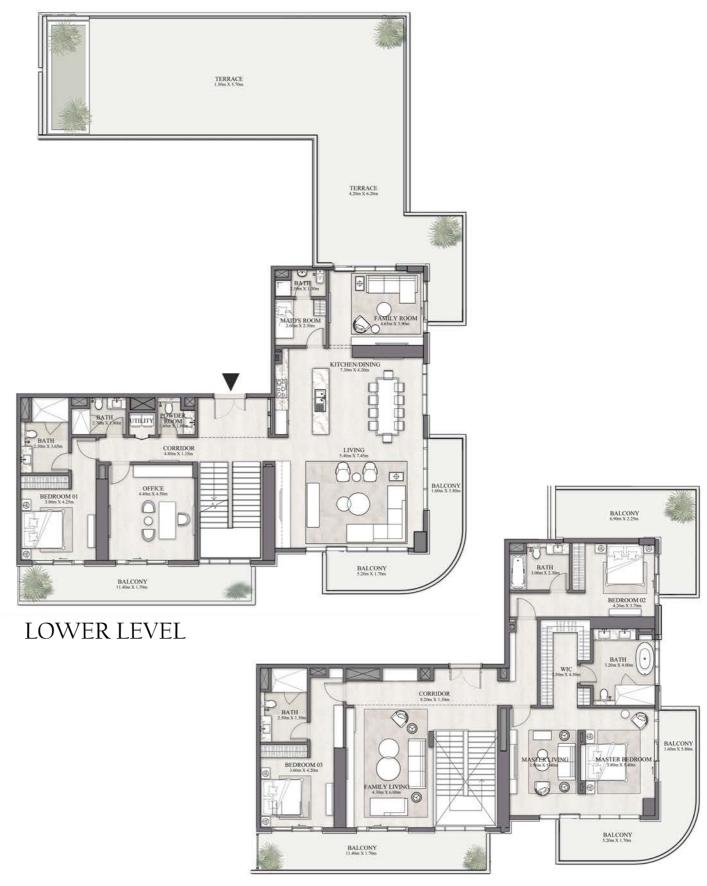
BY ADDRESS

4 BEDROOM-PENTHOUSE DUPLEX-TYPE 1

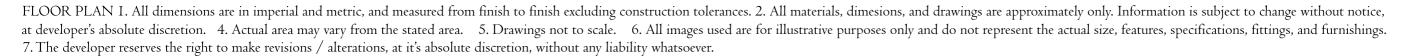
LEVEL 36-37 UNIT 01

| SUITE AREA | 4,437.85 SQ. FT. | 412.29 SQ .M. |
|--------------|------------------|---------------|
| BALCONY AREA | 2,600.35 SQ. FT. | 241.58 SQ .M. |
| TOTAL AREA | 7,038.20 SQ. FT. | 653.87 SQ .M. |





UPPER LEVEL



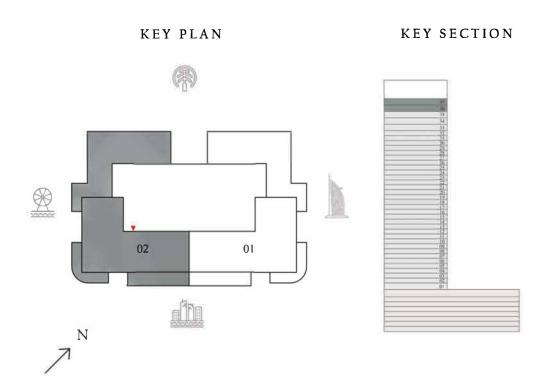


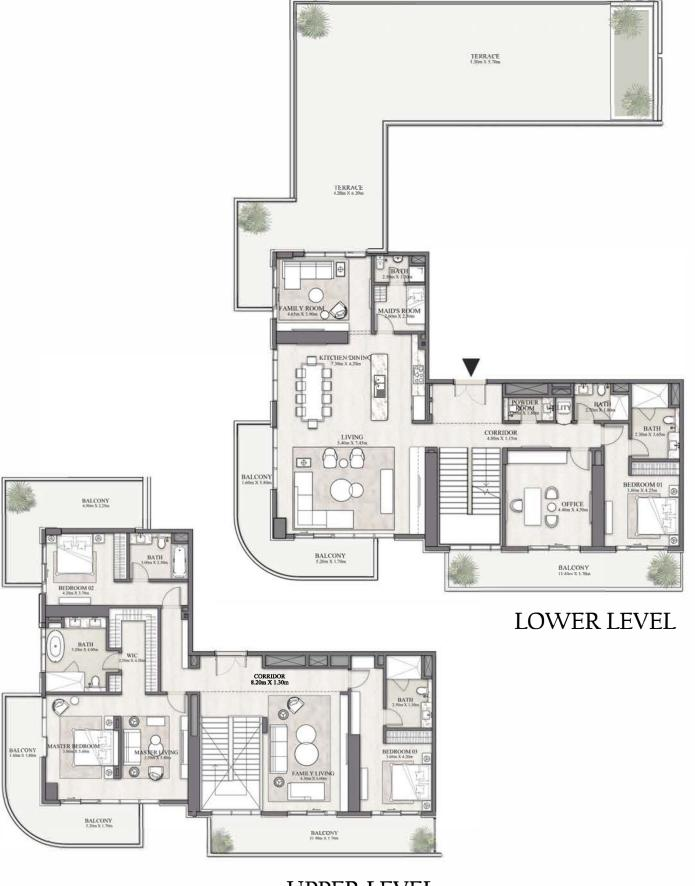
BY ADDRESS

4 BEDROOM-PENTHOUSE DUPLEX-TYPE 1M

LEVEL 36-37 UNIT 02

| SUITE AREA | 4,415.25 SQ. FT. | 410.19 SQ .M. |
|--------------|------------------|---------------|
| BALCONY AREA | 2,602.39 SQ. FT. | 241.77 SQ .M. |
| TOTAL AREA | 7,017.64 SQ. FT. | 651.96 SQ .M. |





UPPER LEVEL

FLOOR PLAN I. All dimensions are in imperial and metric, and measured from finish to finish excluding construction tolerances. 2. All materials, dimesions, and drawings are approximately only. Information is subject to change without notice, at developer's absolute discretion. 4. Actual area may vary from the stated area. 5. Drawings not to scale. 6. All images used are for illustrative purposes only and do not represent the actual size, features, specifications, fittings, and furnishings. 7. The developer reserves the right to make revisions / alterations, at it's absolute discretion, without any liability whatsoever.





For more information or to book a viewing tour get in touch with our Off Plan & Investment team today:

+971 4 302 5800 info@hausandhaus.com

www.hausandhaus.com

'Agency of the Year 2020 Dubai' - Voted by Doyut and dubizzle